Careers Sumit

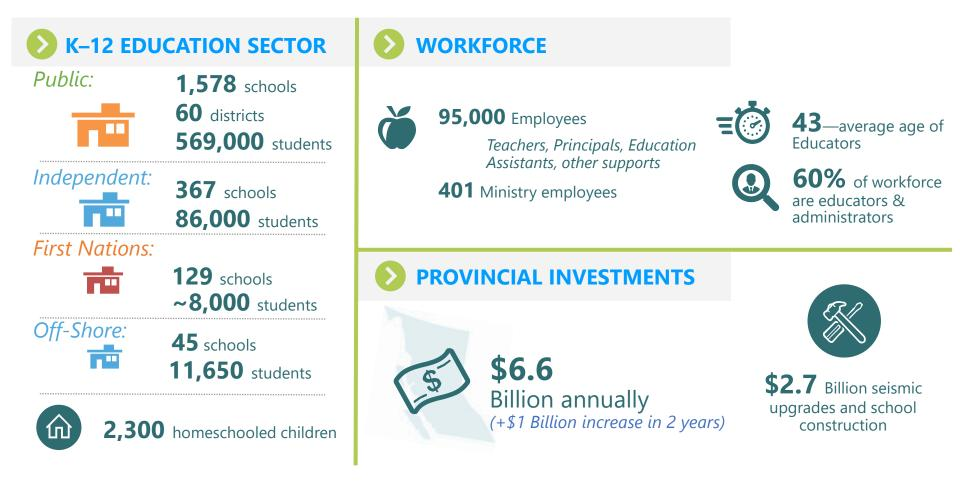
May 31, 2019

NICOLA LEMMER

Assistant Deputy Minister Education Programs Division



B.C. Education System Today



Diversity in B.C.

6 Distinct Geographical Regions

Multicultural

STUDENTS

- ✓ 72,000 Indigenous
- ✓ 73,000 special needs
- ✓ 75,000 English/French language learners
- ✓ 6,300 children and youth in care



139 Communities with only one school





SCHOOL SIZES Ranging from 5 to 2,056 students

Urbanization

~ 67% of BC's population lives in the Lower Mainland or Greater Victoria Region

B.C. Student Education Outcomes: The Educated Citizen

B.C. Students Achieve Exceptional Education Outcomes

Intellectual Development

- International Assessments (PISA)
- Completion (Graduation) Rates

Human and Social Development

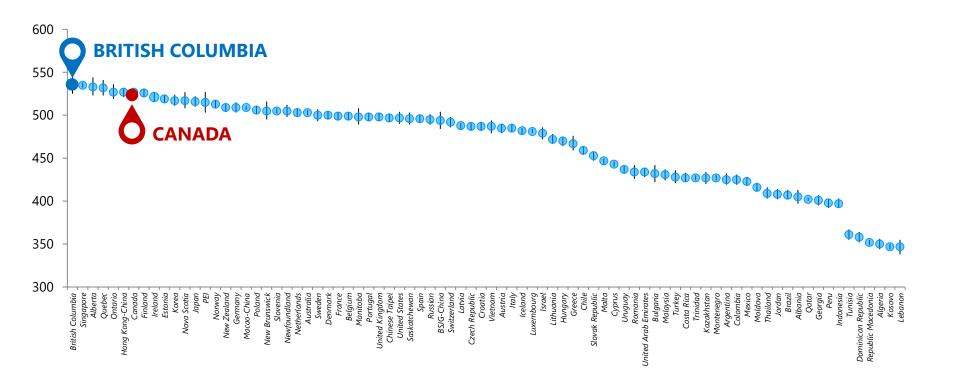
Engagement and Inclusion

Career Development

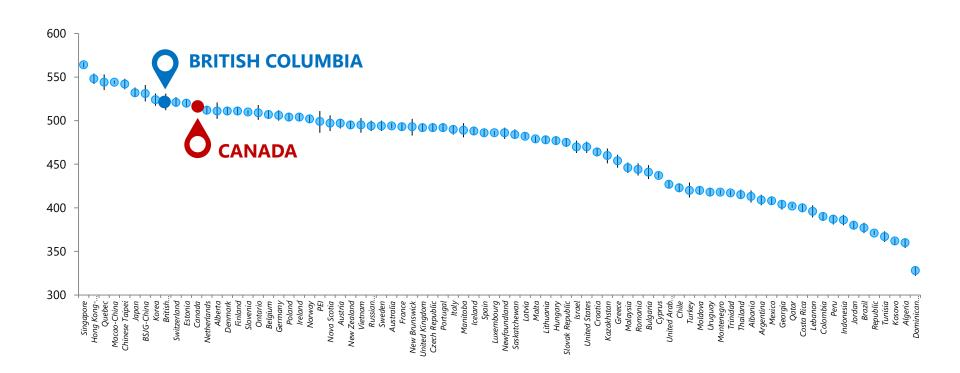
• Transition Rate to post-secondary education



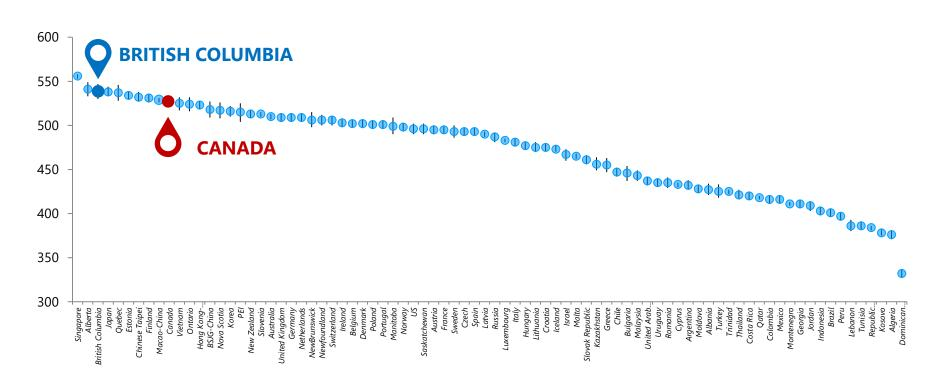
Reading Performance (PISA) – Mean Score (2015)



Mathematics Performance (PISA) – Mean score (2015)



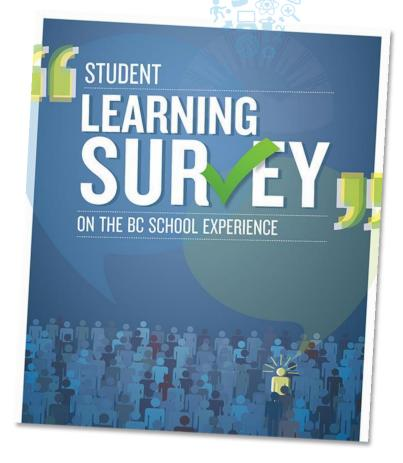
Science Performance (PISA) – Mean score (2015)



Human and Social Development

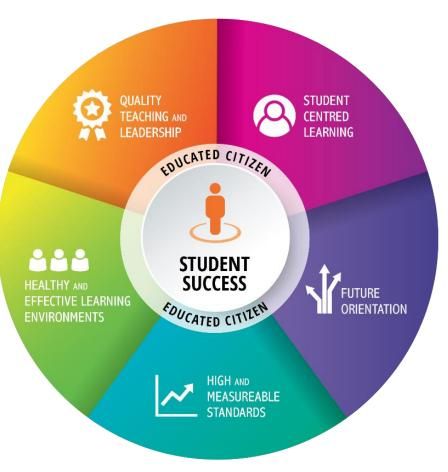
Student Learning Survey in British Columbia 2017/18

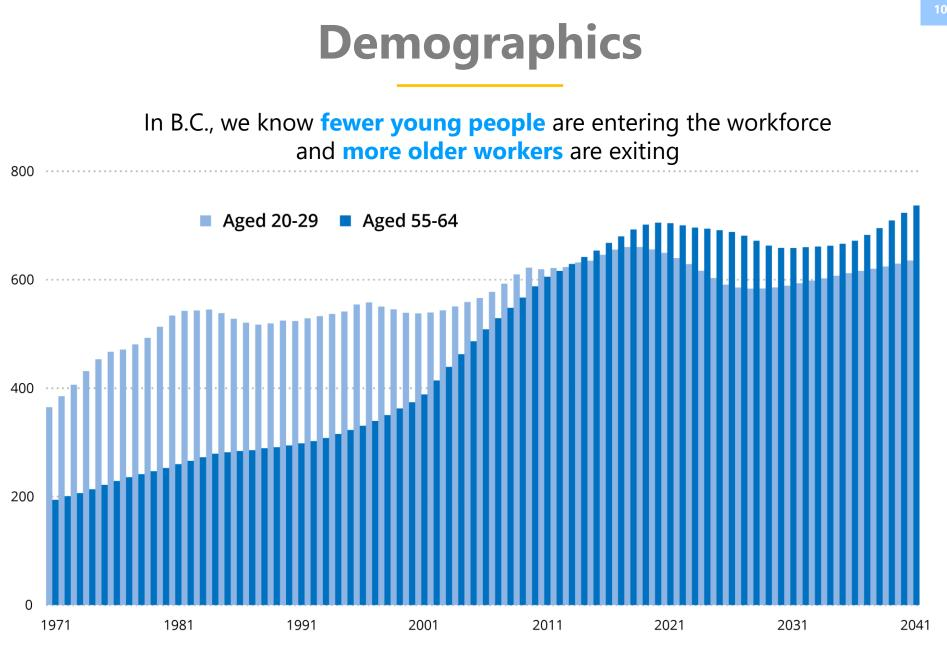
- 83% of students felt that they respect people who are different from them
- 68% of students felt welcome at their school
- 68% of students believed that at least three adults care about them at their school



Future Orientation

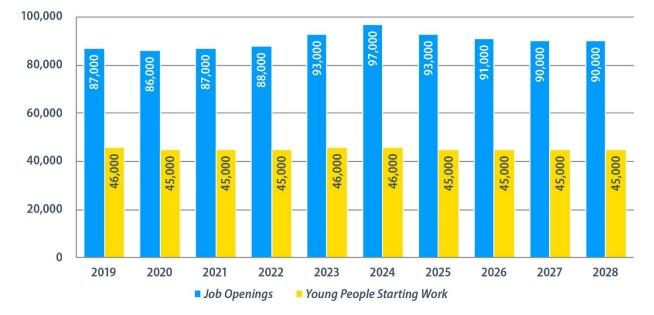
- Students entering kindergarten this year will graduate in 2030 and retire around 2075.
- They will need to be persistent in pursuing their education, embrace the use of technology and further develop essential skills targeted at meeting their potential.
- Students will need to be prepared for graduation with practical expectations informed by employers and post-secondary institutions.



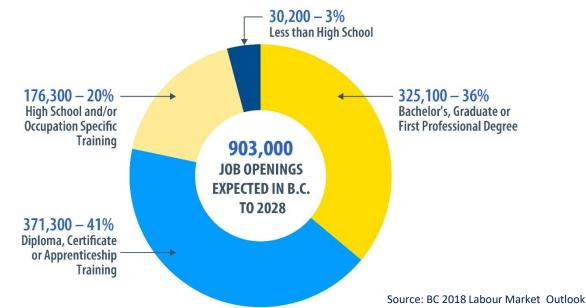


Source: BC Stats, Ministry of Advanced Education Skills and Training

Young People Starting Work vs. Job Openings



Projected Job Openings by Education Requirements



Labour Market Outlook 2018

Labour Market Outlook 2018

Projected Job Openings by Industry

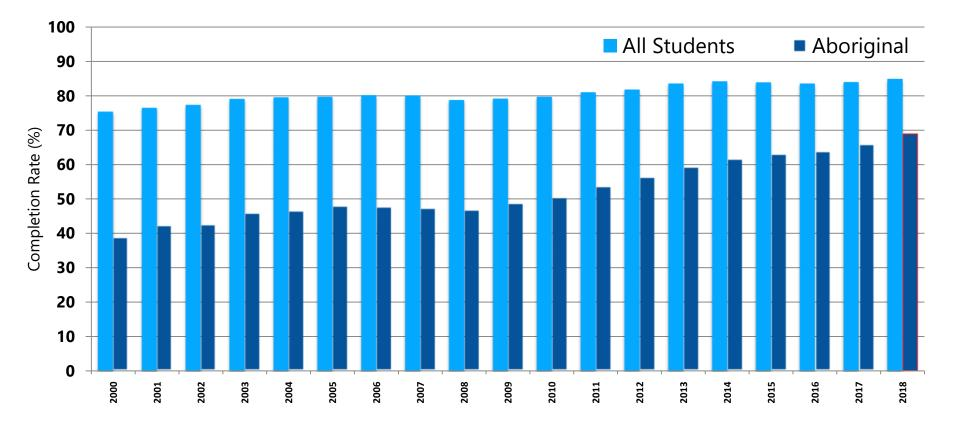
Health care and social assistance		80,500				(57,900				
Professional, scientific and technical services		55,20	0		51,000						
Retail trade		61,4	400	20	,900						
Accommodation and food services		30,000	31,100								
Finance, insurance and real estate		41,800	17,9	00							
Information, culture and recreation		31,600	27,400								
Transportation and warehousing		38,600	20,30	00							
Educational services		41,800		10,400							
Manufacturing		47,700		2,400							
Construction	-5,800	54,50	0								
Business, building and other support services		28,900	12,90	0							
Public Administration		29,500	10,600								
Repair, personal and non-profit services		26,200	13,800								
Wholesale trade		23,000	8,500								
Mining and oil and gas extraction		4,400 / 1,800									
Agriculture and fishing		6,600 / 400									
Utilities		3,800 / 600									
Forestry and logging with support activities	-3,700	5,700									
-20,00	0 0) 20,000	40,000	60,000	80,000	100,000	120,000	140,000	160,000		
Replacement Expansion											

Labour Market Outlook 2018

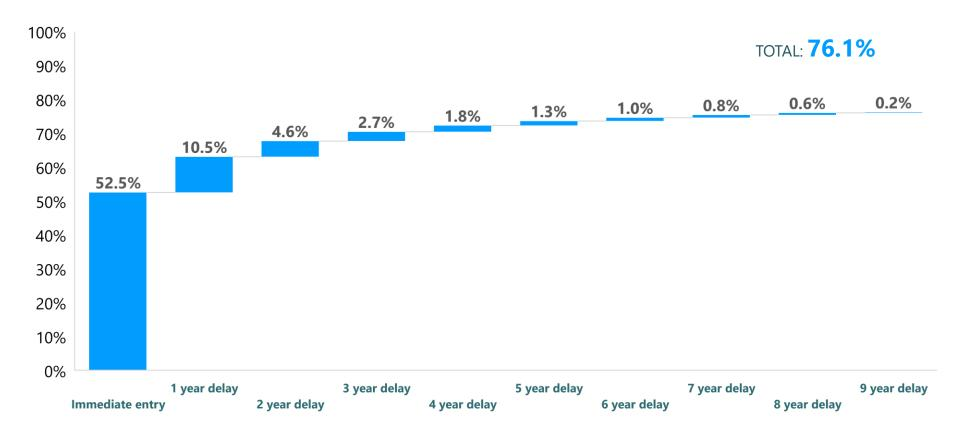
Projected Job Openings by Occupation Group

Sales and service		115,300		7	70,800		
Business, finance and administration		104,200		47,200			
Management	95,200		2!	9,200			
Trades, transport and equipment operators and related	88,800		<mark>17,900</mark>				
Education, law and social, community and government services	68,4	00	34,700				
Health	45,000	37,000					
Natural and applied sciences and related	41,900	29,600					
Art, culture, recreation and sport	19,900	17,800					
Manufacturing and utilities	23,500 2,500						
Natural resources, agriculture and related production	11,400	1,500					
	0	50,000	100,00	00 15	50,000	200,000	
	Replacement	Expansion					

Completion Rates (Grade 8 + 6 years)

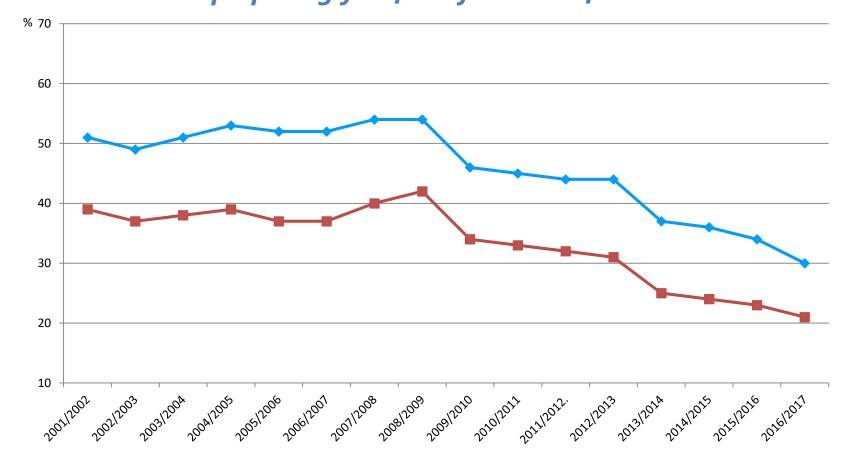


Transition to Post-Secondary



Student Learning Survey

Are you satisfied that school is...Image: Grade 10 %preparing you for a job in the future?Image: Grade12 %



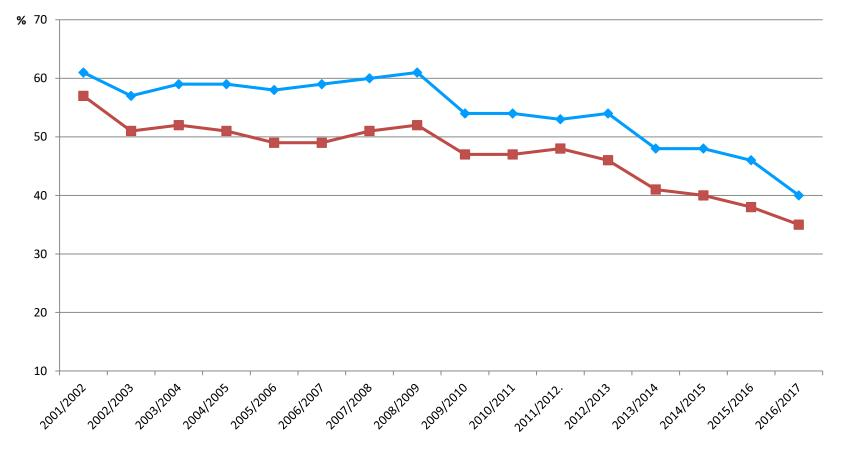
Many Times/Agree; or All of the Time/Strongly Agree

Student Learning Survey

Are you satisfied that school is...



preparing you for post-secondary education?

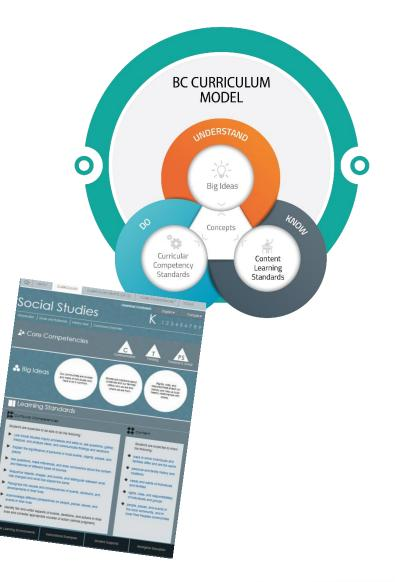


Many Times/Agree; or All of the Time/Strongly Agree

Curriculum Modernization

Modernization of whole system

- All grades and all subject areas
- Shift to competency based curriculum around 'big ideas'
- Know/Do/Understand Model
- All provincial assessments



New B.C. Graduation Program

- B.C. is focused on *student success* with world leading outcomes.
- Graduation matters. Students who graduate from high school experience better life outcomes and reduced dependency on government supports.
- Modernizing our graduation program will enable all students to succeed.
- **4.** B.C. government has accountability for ensuring confidence in our education system.

Graduation Requirements

What's not changing

High and measurable standards

- Current 80 credits (20 courses) to graduate:
 - 52 required credits (13 courses)
 - 28 elective credits (7 courses)
- ✓ Reporting policy
 - letter grades and percentages

What is changing

Better prepare students with literacies and competencies the future requires

- Updating curriculum in all subjects and courses
- Adding three mandatory assessments: Numeracy in Grade 10 and Literacy in Grades 10 and 12

Better prepare students for transition to post-secondary and careers

- Adding two new required Career Education Courses (8 credits)
- Developing new Careers Strategy



Career Courses

 Career-Life Connections (CLC) includes 30 hours of work experience; Career-Life Education (CLE); Capstone

Explore Sampler Program

 Skills Exploration 10–12 includes modules such as Electronics & Robotics, Design & Drafting, Metalwork

Explore Trades Sampler

 Better track WEX to understand student choice and LMI linkages

Apprenticeship Training

 Youth Work in Trades, Youth Train in Trades

Post-Secondary Courses for Credit

 Funded if they are part of the school-aged student's planned programs of study leading to graduation

Work Experience Electives

 WEX 12 A/B = 120 hours per course (4 credits each)

Careers Strategy

Vision

Prepare all students with Skills, Competencies and Attitudes to attain their career objectives

Skills

• Students acquire transferable skills for successful transition to post-secondary education and the workplace, and for throughout their careers

Competencies

• Students can think creatively, communicate effectively, and are personally and socially competent

Attitudes

• Students demonstrate workplace habits through effective working relationships and teamwork

Goal

Each student is prepared to maximize their potential and attain their career objectives

Careers Strategy

What can government, schools, post-secondary institutions, employers, and others do, individually and collectively, to help prepare students with the skills, competencies, and attitudes they need to attain their career objectives?