Fraser Valley Highway 1 Corridor Improvement Program Project Labour Agreement – Wage Grids May 2024

The following wage grids, provided by Construction Labour Relations Association of BC, are included in this document.

moduce in this document.
BCRCC Craft Carpenters CI Wage Grid April 28, 2024
BCRCC Craft Carpenters Industrial Wage Grid April 28, 2024 (LNGC Only)
BCRCC Craft Carpenters Industrial Wage Grid April 28, 2024
Boilermaker Rate Schedule April 28, 2024 - LNG Canada ONLY
Boilermaker Rate Schedule April 28, 2024
Bricklayer Standard Cl Wage Grids April 28, 2024 r1
Bricklayer Standard Industrial Wage Grids April 28, 2024 r1
Cement Masons ICI - April 28 2024 - (LNG Canada Only)
Cement Masons ICI - April 28 2024
CMAW Alternate Industrial Wage Grids April 28, 2024
CMAW CI Wage Grids April 28, 2024
CMAW Industrial Wage Grids April 28, 2024
Crane Rental Wage Grids - April 28, 2024 - LNG Canada ONLY
Crane Rental Wage Grids - April 28, 2024
Culinary Rate Schedule - 2023-2026 (April 2024)
DTF ICI Craft Wage Grids - April 28, 2024
Floor Layers Wage Grids April 28, 2024
Glazier Rate Schedule - April 28, 2024
Greer LOU Wage Grids April 28, 2024
Heat & Frost Insulator Rate Schedule - 2023-2026 - April 2024 (LNG only)
Heat & Frost Insulator Rate Schedule - 2023-2026 - April 2024
IBEW Local 213 Rate Schedule April 28, 2024
IBEW Local 993 Rate Schedule April 28, 2024
IBEW Local 1003 Rate Schedule April 28, 2024
Ironworkers 2023 Commercial Institutional Wage Schedule (April 2024)
Ironworkers 2023 Industrial Wage Schedule (April 2024)
Ironworkers 2023 Industrial Wage Schedule (LNG Canada) - April 2024
Labourers 2023 Wage Grids Ind & CI - April 2024
Mason Tenders Wage Grids Ind & CI - 2023-2026 - April 2024
Millwright Rate Schedule - 2023-2026 - April 2024
Millwright Rate Schedule - 2023-2026 (LNG Canada - April 2024)
OE 115 - Heavy Construction Cl Wage Grids - 2024 April
OE 115 - Heavy Construction Industrial Wage Grids - 2024 April (LNG Canada)
OE 115 - Heavy Construction Industrial Wage Grids - 2024 April
OPCMIA - Craft Plasterers Local 919 Standard - Wage Grids April 28, 2024 (LNG Canada
Only)
OPCMIA - Craft Plasterers Local 919 Standard - Wage Grids April 28, 2024
OPCMIA - Craft Plasterers Local 919 Standard CI - Wage Grids April 28, 2024
Painters CI Wage Grids April 28, 2024
Roofer Rate Schedule - April 2024
Sheet Metal Workers Wage Grids - 2023-2026 - April 2024

Sheet Metal Workers Wage Grids - April 2024 (LNG Canada)
Steel Erection Wage Grids - April 28, 2024 - LNG Canada ONLY
Steel Erection Wage Grids - April 28, 2024
Teamsters - CI Wage Schedule - 2023-2026 - 28 April 2024
Teamsters - Industrial Wage Schedule - 2023-2026 - 28 April 2024 (LNG Canada)
Teamsters - Industrial Wage Schedule - 2023-2026 - 28 April 2024
Terrazzo Workers Standard ICI Agreement Wage Grids April 28, 2024 r1
Tilesetters ICI Wage Grids April 28, 2024 r1
UA 170 Commercial Institutional Rate Schedule April 28, 2024
UA 170 Industrial Rate Schedule April 28, 2024 - LNG Canada ONLY
UA 170 Industrial Rate Schedule April 28, 2024
UA 324 CI Rate Schedule - April 28, 2024
UA Local 324 Industrial Rate Schedule April 28, 2024



SCHEDULE "A1.3"

INSIDE LOWER MAINLAND /FRASER VALLEY

MINIMUM STRAIGHT TIME HOURLY WAGE RATES AND BREAKDOWN OF MONETARY PACKAGE

Schedule "A1.3" shall apply to all Commercial/Institutional projects which are located inside the Lower Mainland/Fraser Valley.

"Inside" Lower Mainland/Fraser V	'alley										Effec	tive Apr	il 28, 2024
							Employ	er Contri	butions				
Employee Classifications:	%	Base Rate	VP/SHP 8%	Benefit Plan	Pension ¹	Training Fund	CAF	CEA	CIRP	JAPlan	всвсвти	D&A	Total Pacakage
Journeyperson													
General Foreperson (GFP)	125%	53.51	4.28	2.10	3.50	0.10	0.13	0.10	0.04	0.01	0.05	0.01	63.83
Foreperson (FP)	115%	49.23	3.94	2.10	3.36	0.10	0.13	0.10	0.04	0.01	0.05	0.01	59.07
Certified (CJP)	100%	42.81	3.42	2.10	2.92	0.10	0.13	0.10	0.04	0.01	0.05	0.01	51.69
Uncertified (UJP)	90%	38.53	3.08	2.10	2.63	0.10	0.13	0.10	0.04	0.01	0.05	0.01	46.78
Apprentice or Skilled Carpenter (SC)													
8th Term or Level 8	90%	38.53	3.08	2.10	1.64	0.10	0.13	0.10	0.04	0.01	0.05	0.01	45.79
7th Term or Level 7	85%	36.39	2.91	2.10	1.55	0.10	0.13	0.10	0.04	0.01	0.05	0.01	43.39
6th Term or Level 6	80%	34.25	2.74	2.10	1.37	0.10	0.13	0.10	0.04	0.01	0.05	0.01	40.90
5th Term or Level 5	75%	32.11	2.57	2.10	1.28	0.10	0.13	0.10	0.04	0.01	0.05	0.01	38.50
4th Term or Level 4	70%	29.97	2.40	2.10	1.19	0.10	0.13	0.10	0.04	0.01	0.05	0.01	36.10
3rd Term or Level 3	65%	27.83	2.23	2.10	1.09	0.10	0.13	0.10	0.04	0.01	0.05	0.01	33.69
2nd Term or Level 2	60%	25.69	2.06	2.10	1.00	0.10	0.13	0.10	0.04	0.01	0.05	0.01	31.29
1st Term or Level 1	55%	23.55	1.88	2.10	0.91	0.10	0.13	0.10	0.04	0.01	0.05	0.01	28.88
Material Handler (MH)	50%	21.41	1.71	2.10	n/a	0.10	0.13	0.10	0.04	0.01	0.05	0.01	25.66

^{1.} Pension contributions are NOT insurable earnings pursuant to CRA regulations.

SCHEDULE "A2.3"

OUTSIDE LOWER MAINLAND /FRASER VALLEY MINIMUM STRAIGHT TIME HOURLY WAGE RATES AND BREAKDOWN OF MONETARY PACKAGE

Schedule "A2.3" shall apply to all Commercial/Institutional projects which are located outside the Lower Mainland/Fraser Valley.

"Outside" Lower Mainland/Fraser Valley Effective April 28, 2024													
							Employ	er Contri	butions				
Employee Classifications:	%	Base Rate	VP/SHP 8%	Benefit Plan	Pension ¹	Training Fund	CAF	CEA	CIRP	JAPlan	ВСВСВТИ	D&A	Total Pacakage
Journeyperson													
General Foreperson (GFP)	125%	52.1	4.17	2.10	3.41	0.10	0.13	0.10	0.04	0.01	0.05	0.01	62.22
Foreperson (FP)	115%	47.93	3.83	2.10	3.26	0.10	0.13	0.10	0.04	0.01	0.05	0.01	57.56
Certified (CJP)	100%	41.68	3.33	2.10	2.84	0.10	0.13	0.10	0.04	0.01	0.05	0.01	50.39
Uncertified (UJP)	90%	37.51	3.00	2.10	2.56	0.10	0.13	0.10	0.04	0.01	0.05	0.01	45.61
Apprentice or Skilled Carpenter (SC)													
8th Term or Level 8	90%	37.51	3.00	2.10	1.60	0.10	0.13	0.10	0.04	0.01	0.05	0.01	44.65
7th Term or Level 7	85%	35.43	2.83	2.10	1.51	0.10	0.13	0.10	0.04	0.01	0.05	0.01	42.31
6th Term or Level 6	80%	33.34	2.67	2.10	1.33	0.10	0.13	0.10	0.04	0.01	0.05	0.01	39.88
5th Term or Level 5	75%	31.26	2.50	2.10	1.24	0.10	0.13	0.10	0.04	0.01	0.05	0.01	37.54
4th Term or Level 4	70%	29.18	2.33	2.10	1.15	0.10	0.13	0.10	0.04	0.01	0.05	0.01	35.20
3rd Term or Level 3	65%	27.09	2.17	2.10	1.06	0.10	0.13	0.10	0.04	0.01	0.05	0.01	32.86
2nd Term or Level 2	60%	25.01	2.00	2.10	0.98	0.10	0.13	0.10	0.04	0.01	0.05	0.01	30.53
1st Term or Level 1	55%	22.92	1.83	2.10	0.89	0.10	0.13	0.10	0.04	0.01	0.05	0.01	28.18
Material Handler (MH)	50%	20.84	1.67	2.10	n/a	0.10	0.13	0.10	0.04	0.01	0.05	0.01	25.05

^{1.} Pension contributions are NOT insurable earnings pursuant to CRA regulations.

SCHEDULE "A3.3"

ALTERNATE INSIDE LOWER MAINLAND/FRASER VALLEY INDUSTRIAL MINIMUM STRAIGHT TIME HOURLY WAGE RATES AND BREAKDOWN OF MONETARY PACKAGE

Schedule "A3.3" shall apply to all Industrial Projects governed by Article the Lower Mainland/Fraser Valley governed by Article 3.301(a).

"Alternate" Lower Mainland/Fras	ser Valley	Industria									Effect	tive Apr	il 28, 2024
							Employ	er Contri	butions				
Employee Classifications:	%	Base Rate	VP/SHP 8%	Benefit Plan	Pension ¹	Training Fund	CAF	CEA	CIRP	JAPlan	всвсвти	D&A	Total Pacakage
Journeyperson													
General Foreperson (GFP)	125%	56.19	4.50	2.10	5.14	0.70	0.13	0.10	0.04	0.01	0.05	0.01	68.97
Foreperson (FP)	115%	51.69	4.14	2.10	4.93	0.70	0.13	0.10	0.04	0.01	0.05	0.01	63.90
Certified (CJP)	100%	44.95	3.60	2.10	4.28	0.70	0.13	0.10	0.04	0.01	0.05	0.01	55.97
Uncertified (UJP)	90%	40.46	3.24	2.10	3.86	0.70	0.13	0.10	0.04	0.01	0.05	0.01	50.70
Apprentice or Skilled Carpenter (SC)													
8th Term or Level 8	90%	40.46	3.24	2.10	2.70	0.70	0.13	0.10	0.04	0.01	0.05	0.01	49.54
7th Term or Level 7	85%	38.21	3.06	2.10	2.55	0.70	0.13	0.10	0.04	0.01	0.05	0.01	46.96
6th Term or Level 6	80%	35.96	2.88	2.10	2.25	0.70	0.13	0.10	0.04	0.01	0.05	0.01	44.23
5th Term or Level 5	75%	33.71	2.70	2.10	2.10	0.70	0.13	0.10	0.04	0.01	0.05	0.01	41.65
4th Term or Level 4	70%	31.47	2.52	2.10	1.95	0.70	0.13	0.10	0.04	0.01	0.05	0.01	39.08
3rd Term or Level 3	65%	29.22	2.34	2.10	1.80	0.70	0.13	0.10	0.04	0.01	0.05	0.01	36.50
2nd Term or Level 2	60%	26.97	2.16	2.10	1.65	0.70	0.13	0.10	0.04	0.01	0.05	0.01	33.92
1st Term or Level 1	55%	24.72	1.98	2.10	1.50	0.70	0.13	0.10	0.04	0.01	0.05	0.01	31.34
Material Handler (MH)	50%	22.48	1.80	2.10	n/a	0.70	0.13	0.10	0.04	0.01	0.05	0.01	27.42

^{1.} Pension contributions are NOT insurable earnings pursuant to CRA regulations.

SCHEDULE "B1.3"

INSIDE LOWER MAINLAND/FRASER VALLEY EMPLOYER CONTRIBUTIONS AND EMPLOYEE DEDUCTIONS

Schedule "B1.3" shall apply to all Commercial/Institutional projects which are located inside the Lower Mainland/Fraser Valley.

"Inside" Lower Mainland/Fraser Valley											Effecti	ve April 2	28, 2024
Ī						Employe	ee Classif	fications					
Employer Contributions: 1	GFP	FP	CJP	UJP	8	7	6	5	4	3	2	1	МН
Union Benefit Plan	2.10	2.10	2.10	2.10	2.10	2.10	2.10	2.10	2.10	2.10	2.10	2.10	2.10
Union Pension Plan ²	3.50	3.36	2.92	2.63	1.64	1.55	1.37	1.28	1.19	1.09	1.00	0.91	n/a
Training Fund	0.10	0.10	0.10	0.10	0.10	0.10	0.10	0.10	0.10	0.10	0.10	0.10	0.10
CAF (Contract Administration Fund)	0.13	0.13	0.13	0.13	0.13	0.13	0.13	0.13	0.13	0.13	0.13	0.13	0.13
CEA (Carpentry Employers Association)	0.10	0.10	0.10	0.10	0.10	0.10	0.10	0.10	0.10	0.10	0.10	0.10	0.10
CIRP (Rehabilitation Plan)	0.04	0.04	0.04	0.04	0.04	0.04	0.04	0.04	0.04	0.04	0.04	0.04	0.04
JA Plan	0.01	0.01	0.01	0.01	0.01	0.01	0.01	0.01	0.01	0.01	0.01	0.01	0.01
BCBCBTU Fund	0.05	0.05	0.05	0.05	0.05	0.05	0.05	0.05	0.05	0.05	0.05	0.05	0.05
D&A Society	0.01	0.01	0.01	0.01	0.01	0.01	0.01	0.01	0.01	0.01	0.01	0.01	0.01
Total Employer Contributions ¹	6.04	5.90	5.46	5.17	4.18	4.09	3.91	3.82	3.73	3.63	3.54	3.45	2.54
Employee Deductions: 1													
Union Dues	1.31	1.31	1.31	1.31	1.31	1.31	1.31	1.31	1.31	1.31	1.31	1.31	1.31
CIRP (Rehabilitation Plan)	0.04	0.04	0.04	0.04	0.04	0.04	0.04	0.04	0.04	0.04	0.04	0.04	0.04
Total Employee Deductions ¹	1.35	1.35	1.35	1.35	1.35	1.35	1.35	1.35	1.35	1.35	1.35	1.35	1.35
Total Hourly Remittance ST	7.39	7.25	6.81	6.52	5.53	5.44	5.26	5.17	5.08	4.98	4.89	4.80	3.89

^{*} All Employer contributions and Employee deductions are calclated on the basis of hours worked

^{1.} Pension contributions are NOT insurable earnings pursuant to CRA regulations.

SCHEDULE "B2.3"

OUTSIDE LOWER MAINLAND/FRASER VALLEY EMPLOYER CONTRIBUTIONS AND EMPLOYEE DEDUCTIONS

Schedule "B2.3" shall apply to all Commercial/Institutional projects which are located outside the Lower Mainland/Fraser Valley.

"Outside" Lower Mainland/Fraser Valley Effective April 28, 2024													
Ī						Employe	ee Classif	fications					
Employer Contributions: 1	GFP	FP	CJP	UJP	8	7	6	5	4	3	2	1	МН
Union Benefit Plan	2.10	2.10	2.10	2.10	2.10	2.10	2.10	2.10	2.10	2.10	2.10	2.10	2.10
Union Pension Plan ²	3.41	3.26	2.84	2.56	1.60	1.51	1.33	1.24	1.15	1.06	0.98	0.89	n/a
Training Fund	0.10	0.10	0.10	0.10	0.10	0.10	0.10	0.10	0.10	0.10	0.10	0.10	0.10
CAF (Contract Administration Fund)	0.13	0.13	0.13	0.13	0.13	0.13	0.13	0.13	0.13	0.13	0.13	0.13	0.13
CEA (Carpentry Employers Association)	0.10	0.10	0.10	0.10	0.10	0.10	0.10	0.10	0.10	0.10	0.10	0.10	0.10
CIRP (Rehabilitation Plan)	0.04	0.04	0.04	0.04	0.04	0.04	0.04	0.04	0.04	0.04	0.04	0.04	0.04
JA Plan	0.01	0.01	0.01	0.01	0.01	0.01	0.01	0.01	0.01	0.01	0.01	0.01	0.01
BCBCBTU Fund	0.05	0.05	0.05	0.05	0.05	0.05	0.05	0.05	0.05	0.05	0.05	0.05	0.05
D&A Society	0.01	0.01	0.01	0.01	0.01	0.01	0.01	0.01	0.01	0.01	0.01	0.01	0.01
Total Employer Contributions ¹	5.95	5.80	5.38	5.10	4.14	4.05	3.87	3.78	3.69	3.60	3.52	3.43	2.54
Employee Deductions: 1													
Union Dues	1.31	1.31	1.31	1.31	1.31	1.31	1.31	1.31	1.31	1.31	1.31	1.31	1.31
CIRP (Rehabilitation Plan)	0.04	0.04	0.04	0.04	0.04	0.04	0.04	0.04	0.04	0.04	0.04	0.04	0.04
Total Employee Deductions ¹	1.35	1.35	1.35	1.35	1.35	1.35	1.35	1.35	1.35	1.35	1.35	1.35	1.35
Total Hourly Remittance ST	7.30	7.15	6.73	6.45	5.49	5.40	5.22	5.13	5.04	4.95	4.87	4.78	3.89

^{1.} All Employer contributions and Employee deductions are calclated on the basis of hours worked

^{2.} Pension contributions are NOT insurable earnings pursuant to CRA regulations.

SCHEDULE "B3.3"

ALTERNATE INSIDE LOWER MAINLAND/FRASER VALLEY INDUSTRIAL EMPLOYER CONTRIBUTIONS AND EMPLOYEE DEDUCTIONS

Schedule "B3.3" shall apply to all Industrial Projects in the Lower Mainland/Fraser Valley governed by Article 3.301(a).

"Alternate" Inside Lower Mainland/Fraser Valley Industrial Effect													28, 2024
						Employ	ee Classif	fications					
Employer Contributions:	GFP	FP	CJP	UJP	8	7	6	5	4	3	2	1	МН
Union Benefit Plan ¹	2.10	2.10	2.10	2.10	2.10	2.10	2.10	2.10	2.10	2.10	2.10	2.10	2.10
Union Pension Plan ^{1,3}	5.14	4.93	4.28	3.86	2.70	2.55	2.25	2.10	1.95	1.80	1.65	1.50	n/a
Training Fund ²	0.70	0.70	0.70	0.70	0.70	0.70	0.70	0.70	0.70	0.70	0.70	0.70	0.70
CAF (Contract Administration Fund) ²	0.13	0.13	0.13	0.13	0.13	0.13	0.13	0.13	0.13	0.13	0.13	0.13	0.13
CEA (Carpentry Employers Association) ²	0.10	0.10	0.10	0.10	0.10	0.10	0.10	0.10	0.10	0.10	0.10	0.10	0.10
CIRP (Rehabilitation Plan) ²	0.04	0.04	0.04	0.04	0.04	0.04	0.04	0.04	0.04	0.04	0.04	0.04	0.04
JA Plan ²	0.01	0.01	0.01	0.01	0.01	0.01	0.01	0.01	0.01	0.01	0.01	0.01	0.01
BCBCBTU Fund ²	0.05	0.05	0.05	0.05	0.05	0.05	0.05	0.05	0.05	0.05	0.05	0.05	0.05
D&A Society ²	0.01	0.01	0.01	0.01	0.01	0.01	0.01	0.01	0.01	0.01	0.01	0.01	0.01
Total Employer Contributions	8.28	8.07	7.42	7.00	5.84	5.69	5.39	5.24	5.09	4.94	4.79	4.64	3.14
Employee Deductions													
Union Dues ¹	1.31	1.31	1.31	1.31	1.31	1.31	1.31	1.31	1.31	1.31	1.31	1.31	1.31
CIRP (Rehabilitation Plan) ²	0.04	0.04	0.04	0.04	0.04	0.04	0.04	0.04	0.04	0.04	0.04	0.04	0.04
* Total Employee Deductions	1.35	1.35	1.35	1.35	1.35	1.35	1.35	1.35	1.35	1.35	1.35	1.35	1.35
Total Hourly Remittance ST	9.63	9.42	8.77	8.35	7.19	7.04	6.74	6.59	6.44	6.29	6.14	5.99	4.49
1.5X OT	13.91	13.59	12.62	11.99	10.25	10.02	9.57	9.35	9.12	8.90	8.67	8.45	6.20
2X OT	18.18	17.76	16.46	15.62	13.30	13.00	12.40	12.10	11.80	11.50	11.20	10.90	7.90

- 1. Employer contributions and employee deductions calculated on the basis of hours earned.
- 2. Employer contributions and employee deductions calculated on the basis of hours worked.



SCHEDULE "A3.3"

OUTSIDE LOWER MAINLAND /FRASER VALLEY MINIMUM STRAIGHT TIME HOURLY WAGE RATES AND BREAKDOWN OF MONETARY PACKAGE

Schedule "A3.3" shall apply to work on the LNG CANADA PROJECT ONLY

"Outside" Lower Mainland/Fraser Valley - LNG Canada Project ONLY

Effective April 28, 2024

				Employer Contributions									
Employee Classifications:	%	Base Rate	VP/SHP 12%	Benefit Plan	Pension ¹	Training Fund	CAF	CEA	CIRP	JAPlan	всвсвти	D&A	Total Pacakage
Journeyperson													
General Foreperson (GFP)	125%	67.18	8.06	2.10	5.02	0.70	0.13	0.10	0.04	0.01	0.05	0.01	83.40
Foreperson (FP)	115%	61.80	7.42	2.10	4.81	0.70	0.13	0.10	0.04	0.01	0.05	0.01	77.17
Certified (CJP)	100%	53.74	6.45	2.10	4.18	0.70	0.13	0.10	0.04	0.01	0.05	0.01	67.51
Uncertified (UJP)	90%	48.37	5.80	2.10	3.77	0.70	0.13	0.10	0.04	0.01	0.05	0.01	61.08
Apprentice or Skilled Carpenter (SC)													
8th Term or Level 8	90%	48.37	5.80	2.10	2.64	0.70	0.13	0.10	0.04	0.01	0.05	0.01	59.95
7th Term or Level 7	85%	45.68	5.48	2.10	2.49	0.70	0.13	0.10	0.04	0.01	0.05	0.01	56.79
6th Term or Level 6	80%	42.99	5.16	2.10	2.20	0.70	0.13	0.10	0.04	0.01	0.05	0.01	53.49
5th Term or Level 5	75%	40.31	4.84	2.10	2.05	0.70	0.13	0.10	0.04	0.01	0.05	0.01	50.34
4th Term or Level 4	70%	37.62	4.51	2.10	1.90	0.70	0.13	0.10	0.04	0.01	0.05	0.01	47.17
3rd Term or Level 3	65%	34.93	4.19	2.10	1.76	0.70	0.13	0.10	0.04	0.01	0.05	0.01	44.02
2nd Term or Level 2	60%	32.24	3.87	2.10	1.61	0.70	0.13	0.10	0.04	0.01	0.05	0.01	40.86
1st Term or Level 1	55%	29.56	3.55	2.10	1.46	0.70	0.13	0.10	0.04	0.01	0.05	0.01	37.71
Material Handler (MH)	50%	26.87	3.22	2.10	n/a	0.70	0.13	0.10	0.04	0.01	0.05	0.01	33.23

^{1.} Pension contributions are NOT insurable earnings pursuant to CRA regulations.

SCHEDULE "B2.3"

OUTSIDE LOWER MAINLAND/FRASER VALLEY EMPLOYER CONTRIBUTIONS AND EMPLOYEE DEDUCTIONS

Schedule "B2.3" shall apply to all industrial projects which are located outside the Lower Mainland/Fraser Valley.

"Outside" Lower Mainland/Fraser Valle	/										Effecti	ve April	28, 2024
						Employ	ee Classit	fications					
Employer Contributions:	GFP	FP	CJP	UJP	8	7	6	5	4	3	2	1	МН
* Union Benefit Plan	2.10	2.10	2.10	2.10	2.10	2.10	2.10	2.10	2.10	2.10	2.10	2.10	2.10
* Union Pension Plan ¹	5.02	4.81	4.18	3.77	2.64	2.49	2.20	2.05	1.90	1.76	1.61	1.46	n/a
† Training Fund	0.70	0.70	0.70	0.70	0.70	0.70	0.70	0.70	0.70	0.70	0.70	0.70	0.70
† CAF (Contract Administration Fund)	0.13	0.13	0.13	0.13	0.13	0.13	0.13	0.13	0.13	0.13	0.13	0.13	0.13
† CEA (Carpentry Employers Association)	0.10	0.10	0.10	0.10	0.10	0.10	0.10	0.10	0.10	0.10	0.10	0.10	0.10
† CIRP (Rehabilitation Plan)	0.04	0.04	0.04	0.04	0.04	0.04	0.04	0.04	0.04	0.04	0.04	0.04	0.04
† JAPlan	0.01	0.01	0.01	0.01	0.01	0.01	0.01	0.01	0.01	0.01	0.01	0.01	0.01
† BCBCBTU Fund	0.05	0.05	0.05	0.05	0.05	0.05	0.05	0.05	0.05	0.05	0.05	0.05	0.05
† D&A Policy	0.01	0.01	0.01	0.01	0.01	0.01	0.01	0.01	0.01	0.01	0.01	0.01	0.01
Total Employer Contribution	s_ 8.16	7.95	7.32	6.91	5.78	5.63	5.34	5.19	5.04	4.90	4.75	4.60	3.14
Employee Deductions:													
* Union Dues	1.31	1.31	1.31	1.31	1.31	1.31	1.31	1.31	1.31	1.31	1.31	1.31	1.31
† CIRP (Rehabilitation Plan)	0.04	0.04	0.04	0.04	0.04	0.04	0.04	0.04	0.04	0.04	0.04	0.04	0.04
Total Employee Deductions	1.35	1.35	1.35	1.35	1.35	1.35	1.35	1.35	1.35	1.35	1.35	1.35	1.35
Total Hourly Remittance S	Г 9.51	9.30	8.67	8.26	7.13	6.98	6.69	6.54	6.39	6.25	6.10	5.95	4.49
1.5X O	Г 13.73	13.41	12.47	11.85	10.16	9.93	9.50	9.27	9.05	8.84	8.61	8.39	6.20
2X O	Г 17.94	17.52	16.26	15.44	13.18	12.88	12.30	12.00	11.70	11.42	11.12	10.82	7.90

^{*} Employer contributions and employee deductions calculated on the basis of hours earned.

 $[\]ensuremath{^\dagger}$ Employer contributions and employee deductions calculated on the basis of hours worked.

^{1.} Pension contributions are NOT insurable earnings pursuant to CRA regulations.



SCHEDULE "A1.3"

INSIDE LOWER MAINLAND /FRASER VALLEY MINIMUM STRAIGHT TIME HOURLY WAGE RATES AND BREAKDOWN OF MONETARY PACKAGE

Schedule "A1.3" shall apply to all industrial projects which are located inside the Lower Mainland/Fraser Valley, except those which are superceded by the LM/FV exemption. Refer to Article 3.301 (a) for details.

"Inside" Lower Mainland/Fraser Valley Effective April 28, 2024													
							Employ	er Contri	butions				
Employee Classifications:	%	Base Rate	VP/SHP 12%	Benefit Plan	Pension ¹	Training Fund	CAF	CEA	CIRP	JAPlan	всвсвти	D&A	Total Pacakage
Journeyperson													
General Foreperson (GFP)	125%	61.4	7.37	2.10	5.14	0.70	0.13	0.10	0.04	0.01	0.05	0.01	77.05
Foreperson (FP)	115%	56.49	6.78	2.10	4.93	0.70	0.13	0.10	0.04	0.01	0.05	0.01	71.34
Certified (CJP)	100%	49.12	5.89	2.10	4.28	0.70	0.13	0.10	0.04	0.01	0.05	0.01	62.43
Uncertified (UJP)	90%	44.21	5.31	2.10	3.86	0.70	0.13	0.10	0.04	0.01	0.05	0.01	56.52
Apprentice or Skilled Carpenter (SC)													
8th Term or Level 8	90%	44.21	5.31	2.10	2.70	0.70	0.13	0.10	0.04	0.01	0.05	0.01	55.36
7th Term or Level 7	85%	41.75	5.01	2.10	2.55	0.70	0.13	0.10	0.04	0.01	0.05	0.01	52.45
6th Term or Level 6	80%	39.30	4.72	2.10	2.25	0.70	0.13	0.10	0.04	0.01	0.05	0.01	49.41
5th Term or Level 5	75%	36.84	4.42	2.10	2.10	0.70	0.13	0.10	0.04	0.01	0.05	0.01	46.50
4th Term or Level 4	70%	34.38	4.13	2.10	1.95	0.70	0.13	0.10	0.04	0.01	0.05	0.01	43.60
3rd Term or Level 3	65%	31.93	3.83	2.10	1.80	0.70	0.13	0.10	0.04	0.01	0.05	0.01	40.70
2nd Term or Level 2	60%	29.47	3.54	2.10	1.65	0.70	0.13	0.10	0.04	0.01	0.05	0.01	37.80
1st Term or Level 1	55%	27.02	3.24	2.10	1.50	0.70	0.13	0.10	0.04	0.01	0.05	0.01	34.90
Material Handler (MH)	50%	24.56	2.95	2.10	n/a	0.70	0.13	0.10	0.04	0.01	0.05	0.01	30.65

^{1.} Pension contributions are NOT insurable earnings pursuant to CRA regulations.

SCHEDULE "A2.3"

OUTSIDE LOWER MAINLAND /FRASER VALLEY MINIMUM STRAIGHT TIME HOURLY WAGE RATES AND BREAKDOWN OF MONETARY PACKAGE

Schedule "A2.3" shall apply to all industrial projects which are located outside the Lower Mainland/Fraser Valley.

"Outside" Lower Mainland/Fraser Valley Effective April 28, 2024													
							Employ	er Contri	butions				
Employee Classifications:	%	Base Rate	VP/SHP 12%	Benefit Plan	Pension ¹	Training Fund	CAF	CEA	CIRP	JAPlan	ВСВСВТИ	D&A	Total Pacakage
Journeyperson													
General Foreperson (GFP)	125%	59.98	7.20	2.10	5.02	0.70	0.13	0.10	0.04	0.01	0.05	0.01	75.34
Foreperson (FP)	115%	55.18	6.62	2.10	4.81	0.70	0.13	0.10	0.04	0.01	0.05	0.01	69.75
Certified (CJP)	100%	47.98	5.76	2.10	4.18	0.70	0.13	0.10	0.04	0.01	0.05	0.01	61.06
Uncertified (UJP)	90%	43.18	5.18	2.10	3.77	0.70	0.13	0.10	0.04	0.01	0.05	0.01	55.27
Apprentice or Skilled Carpenter (SC	c)												
8th Term or Level 8	90%	43.18	5.18	2.10	2.64	0.70	0.13	0.10	0.04	0.01	0.05	0.01	54.14
7th Term or Level 7	85%	40.78	4.89	2.10	2.49	0.70	0.13	0.10	0.04	0.01	0.05	0.01	51.30
6th Term or Level 6	80%	38.38	4.61	2.10	2.20	0.70	0.13	0.10	0.04	0.01	0.05	0.01	48.33
5th Term or Level 5	75%	35.99	4.32	2.10	2.05	0.70	0.13	0.10	0.04	0.01	0.05	0.01	45.50
4th Term or Level 4	70%	33.59	4.03	2.10	1.90	0.70	0.13	0.10	0.04	0.01	0.05	0.01	42.66
3rd Term or Level 3	65%	31.19	3.74	2.10	1.76	0.70	0.13	0.10	0.04	0.01	0.05	0.01	39.83
2nd Term or Level 2	60%	28.79	3.45	2.10	1.61	0.70	0.13	0.10	0.04	0.01	0.05	0.01	36.99
1st Term or Level 1	55%	26.39	3.17	2.10	1.46	0.70	0.13	0.10	0.04	0.01	0.05	0.01	34.16
Material Handler (MH)	50%	23.99	2.88	2.10	n/a	0.70	0.13	0.10	0.04	0.01	0.05	0.01	30.01

^{1.} Pension contributions are NOT insurable earnings pursuant to CRA regulations.

SCHEDULE "B1.3"

INSIDE LOWER MAINLAND/FRASER VALLEY EMPLOYER CONTRIBUTIONS AND EMPLOYEE DEDUCTIONS

Schedule "B1.3" shall apply to all industrial projects which are located inside the Lower Mainland/Fraser Valley, except those which are superceded by the LM/FV exemption. Refer to Article 3.301 (a) for details.

"Inside" Lower Mainland/Fraser Valley											Effect	ive April	28, 2024
		Employee Classifications											
Employer Contributions:	GFP	FP	CJP	UJP	8	7	6	5	4	3	2	1	МН
* Union Benefit Plan	2.10	2.10	2.10	2.10	2.10	2.10	2.10	2.10	2.10	2.10	2.10	2.10	2.10
* Union Pension Plan 1	5.14	4.93	4.28	3.86	2.70	2.55	2.25	2.10	1.95	1.80	1.65	1.50	n/a
† Training Fund	0.70	0.70	0.70	0.70	0.70	0.70	0.70	0.70	0.70	0.70	0.70	0.70	0.70
† CAF (Contract Administration Fund)	0.13	0.13	0.13	0.13	0.13	0.13	0.13	0.13	0.13	0.13	0.13	0.13	0.13
† CEA (Carpentry Employers Association)	0.10	0.10	0.10	0.10	0.10	0.10	0.10	0.10	0.10	0.10	0.10	0.10	0.10
† CIRP (Rehabilitation Plan)	0.04	0.04	0.04	0.04	0.04	0.04	0.04	0.04	0.04	0.04	0.04	0.04	0.04
† JAPlan	0.01	0.01	0.01	0.01	0.01	0.01	0.01	0.01	0.01	0.01	0.01	0.01	0.01
† BCBCBTU Fund	0.05	0.05	0.05	0.05	0.05	0.05	0.05	0.05	0.05	0.05	0.05	0.05	0.05
† D&A Policy	0.01	0.01	0.01	0.01	0.01	0.01	0.01	0.01	0.01	0.01	0.01	0.01	0.01
Total Employer Contribution	s 8.28	8.07	7.42	7.00	5.84	5.69	5.39	5.24	5.09	4.94	4.79	4.64	3.14
Employee Deductions:													
* Union Dues	1.31	1.31	1.31	1.31	1.31	1.31	1.31	1.31	1.31	1.31	1.31	1.31	1.31
† CIRP (Rehabilitation Plan)	0.04	0.04	0.04	0.04	0.04	0.04	0.04	0.04	0.04	0.04	0.04	0.04	0.04
Total Employee Deductions	1.35	1.35	1.35	1.35	1.35	1.35	1.35	1.35	1.35	1.35	1.35	1.35	1.35
Total Hourly Remittance S	т 9.63	9.42	8.77	8.35	7.19	7.04	6.74	6.59	6.44	6.29	6.14	5.99	4.49
1.5X O	Г 13.91	13.59	12.62	11.99	10.25	10.02	9.57	9.35	9.12	8.90	8.67	8.45	6.20
2X O'		17.76	16.46	15.62	13.30	13.00	12.40	12.10	11.80	11.50	11.20	10.90	7.90
ZA O	5.10	_,,,,	_3.40		_5.50		0	0		50	0	_5.50	

^{*} Employer contributions and employee deductions calculated on the basis of hours earned.

 $[\]ensuremath{^\dagger}$ Employer contributions and employee deductions calculated on the basis of hours worked.

^{1.} Pension contributions are NOT insurable earnings pursuant to CRA regulations.

SCHEDULE "B2.3"

OUTSIDE LOWER MAINLAND/FRASER VALLEY EMPLOYER CONTRIBUTIONS AND EMPLOYEE DEDUCTIONS

Schedule "B2.3" shall apply to all industrial projects which are located outside the Lower Mainland/Fraser Valley.

"Outside" Lower Mainland/Fraser Valley	/										Effecti	ve April	28, 2024
						Employ	ee Classit	fications					
Employer Contributions:	GFP	FP	CJP	UJP	8	7	6	5	4	3	2	1	МН
* Union Benefit Plan	2.10	2.10	2.10	2.10	2.10	2.10	2.10	2.10	2.10	2.10	2.10	2.10	2.10
* Union Pension Plan ¹	5.02	4.81	4.18	3.77	2.64	2.49	2.20	2.05	1.90	1.76	1.61	1.46	n/a
† Training Fund	0.70	0.70	0.70	0.70	0.70	0.70	0.70	0.70	0.70	0.70	0.70	0.70	0.70
† CAF (Contract Administration Fund)	0.13	0.13	0.13	0.13	0.13	0.13	0.13	0.13	0.13	0.13	0.13	0.13	0.13
† CEA (Carpentry Employers Association)	0.10	0.10	0.10	0.10	0.10	0.10	0.10	0.10	0.10	0.10	0.10	0.10	0.10
† CIRP (Rehabilitation Plan)	0.04	0.04	0.04	0.04	0.04	0.04	0.04	0.04	0.04	0.04	0.04	0.04	0.04
† JAPlan	0.01	0.01	0.01	0.01	0.01	0.01	0.01	0.01	0.01	0.01	0.01	0.01	0.01
† BCBCBTU Fund	0.05	0.05	0.05	0.05	0.05	0.05	0.05	0.05	0.05	0.05	0.05	0.05	0.05
† D&A Policy	0.01	0.01	0.01	0.01	0.01	0.01	0.01	0.01	0.01	0.01	0.01	0.01	0.01
Total Employer Contribution	<u>8.16</u>	7.95	7.32	6.91	5.78	5.63	5.34	5.19	5.04	4.90	4.75	4.60	3.14
Employee Deductions:													
* Union Dues	1.31	1.31	1.31	1.31	1.31	1.31	1.31	1.31	1.31	1.31	1.31	1.31	1.31
† CIRP (Rehabilitation Plan)	0.04	0.04	0.04	0.04	0.04	0.04	0.04	0.04	0.04	0.04	0.04	0.04	0.04
Total Employee Deductions	1.35	1.35	1.35	1.35	1.35	1.35	1.35	1.35	1.35	1.35	1.35	1.35	1.35
Total Hourly Remittance S	Γ 9.51	9.30	8.67	8.26	7.13	6.98	6.69	6.54	6.39	6.25	6.10	5.95	4.49
1.5X O	Г 13.73	13.41	12.47	11.85	10.16	9.93	9.50	9.27	9.05	8.84	8.61	8.39	6.20
2X O	Г 17.94	17.52	16.26	15.44	13.18	12.88	12.30	12.00	11.70	11.42	11.12	10.82	7.90

^{*} Employer contributions and employee deductions calculated on the basis of hours earned.

[†] Employer contributions and employee deductions calculated on the basis of hours worked.

^{1.} Pension contributions are NOT insurable earnings pursuant to CRA regulations.



Boilermakers Lodge 359 - Wages, Contributions & Deductions - LNG CANADA PROJECT ONLY

			Octobe	r 29, 2023		April 28, 2024						
Breakdown of Monetary Package		Straight Time Hourly Wage Rate Vacation & Holiday Pay (12%)		Total Employer Contributions *,1	,	Straight Time Hourly Wage Rate	Vacation & Holiday Pay (12%)	Total Employer Contributions *, 1	Total Monetary Package			
General Foreperson	115%	\$65.90	\$7.91	\$14.07	\$87.88	\$68.54	\$8.22	\$14.07	\$90.83			
Foreperson	110%	\$63.03	\$7.56	\$14.07	\$84.66	\$65.56	\$7.87	\$14.07	\$87.50			
Journeyperson	100%	\$57.30	\$6.88	\$14.07	\$78.25	\$59.60	\$7.15	\$14.07	\$80.82			
Level 5 - 5 th 1000 Hours	90%	\$51.57	\$6.19	\$14.07	\$71.83	\$53.64	\$6.44	\$14.07	\$74.15			
Level 4 - 4 th 1000 Hours	83%	\$47.56	\$5.71	\$14.07	\$67.34	\$49.47	\$5.94	\$14.07	\$69.48			
Level 3 - 3 rd 1000 Hours	75%	\$42.98	\$5.16	\$14.07	\$62.21	\$44.70	\$5.36	\$14.07	\$64.13			
Level 2 - 2 nd 1000 Hours	69%	\$39.54	\$4.74	\$14.07	\$58.35	\$41.12	\$4.93	\$14.07	\$60.12			
Level 1 - 1 st 1000 Hours	63%	\$36.10	\$4.33	\$14.07	\$54.50	\$37.55	\$4.51	\$14.07	\$56.13			
Pre Apprentice	55%	\$31.52	\$3.78	\$14.07	\$49.37	\$32.78	\$3.93	\$14.07	\$50.78			

Funds		October 29, 2023	April 28, 2024
Health & Welfare	W	\$3.49	\$3.49
Pension	E	\$7.75	\$7.75
CLR Dues	W	\$0.13	\$0.13
Rehabilitation Fund (CIRP)	W	\$0.04	\$0.04
JA Plan	W	\$0.01	\$0.01
BCBCBTU Fund	W	\$0.05	\$0.05
D&A Policy	W	\$0.01	\$0.01
Promotional Fund	W	\$0.17	\$0.17
Apprenticeship & Trade Advancement	W	\$0.76	\$0.76
Job Ready Dispatch Fund	W	\$0.30	\$0.30
* Total Employer Contributions - @ Blended R	ate	\$14.066	\$14.066
Total Employer Contributions - 1.75X Overtime	e Hours	\$18.52	\$18.52
Total Employer Contributions - 2X Overtime Ho	ours	\$20.46	\$20.46

^{1.} Total Employer Contibutions includes the application of the Blended Rate on the Pension contribution.

eman rneyman el 5 - 5 th 1000 Hours el 4 - 4 th 1000 Hours el 3 - 3 rd 1000 Hours el 2 - 2 nd 1000 Hours el 1 - 1 st 1000 Hours	October 29	, 2023
Employee Deductions	Hourly Dues	CIRP
	E	W
General Foreman		\$0.04
Foreman		\$0.04
Journeyman		\$0.04
Level 5 - 5 th 1000 Hours	4.25%	\$0.04
Level 4 - 4 th 1000 Hours	of	\$0.04
Level 3 - 3 rd 1000 Hours	Gross Earnings	\$0.04
Level 2 - 2 nd 1000 Hours		\$0.04
Level 1 - 1 st 1000 Hours		\$0.04
Pre Apprentice		\$0.04
Monthly Dues	TBD	

April 28,	2024
Hourly Dues	CIRP
Е	W
	\$0.04
	\$0.04
	\$0.04
4.25%	\$0.04
of	\$0.04
Gross Earnings	\$0.04
	\$0.04
	\$0.04
	\$0.04
TBD	`

Employer contributions and employee deductions marked "W" deducted based on "Hours Worked", those marked "E" based on Hours Earned



Boilermakers Lodge 359 - Wages, Contributions & Deductions

			Octobe	r 29, 2023		April 28, 2024						
Breakdown of Monet	Breakdown of Monetary Package		Vacation & Total Employer Holiday Pay (12%) Contributions *		Total Monetary Package	Straight Time Hourly Wage Rate	Vacation & Holiday Pay (12%)	Total Employer Contributions *	Total Monetary Package			
General Foreperson	115%	\$58.83	\$7.06	\$12.71	\$78.60	\$61.20	\$7.34	\$12.71	\$81.25			
Foreperson	110%	\$56.28	\$6.75	\$12.71	\$75.74	\$58.54	\$7.02	\$12.71	\$78.27			
Journeyperson	100%	\$51.16	\$6.14	\$12.71	\$70.01	\$53.21	\$6.39	\$12.71	\$72.31			
Level 5 - 5 th 1000 Hours	90%	\$46.04	\$5.52	\$12.71	\$64.27	\$47.89	\$5.75	\$12.71	\$66.35			
Level 4 - 4 th 1000 Hours	83%	\$42.46	\$5.10	\$12.71	\$60.27	\$44.17	\$5.30	\$12.71	\$62.18			
Level 3 - 3 rd 1000 Hours	75%	\$38.37	\$4.60	\$12.71	\$55.68	\$39.91	\$4.79	\$12.71	\$57.41			
Level 2 - 2 nd 1000 Hours	69%	\$35.30	\$4.24	\$12.71	\$52.25	\$36.72	\$4.41	\$12.71	\$53.84			
Level 1 - 1 st 1000 Hours	63%	\$32.23	\$3.87	\$12.71	\$48.81	\$33.52	\$4.02	\$12.71	\$50.25			
Pre Apprentice	55%	\$28.14	\$3.38	\$12.71	\$44.23	\$29.27	\$3.51	\$12.71	\$45.49			

Funds		October 29, 2023	April 28, 2024
Health & Welfare	Е	\$3.49	\$3.49
Pension	Е	\$7.75	\$7.75
CLR Dues	W	\$0.13	\$0.13
Rehabilitation Fund (CIRP)	W	\$0.04	\$0.04
JA Plan	W	\$0.01	\$0.01
BCBCBTU Fund	W	\$0.05	\$0.05
D&A Policy	W	\$0.01	\$0.01
Promotional Fund	W	\$0.17	\$0.17
Apprenticeship & Trade Advancement	W	\$0.76	\$0.76
Job Ready Dispatch Fund	W	\$0.30	\$0.30
* Total Employer Contributions - Straight Time	e Hours	\$12.71	\$12.71
Total Employer Contributions - 1.5X Overtime	Hours	\$18.33	\$18.33
Total Employer Contributions - 2X Overtime Ho	ours	\$23.95	\$23.95

Employer Contributions marked "W" paid based on "Hours Worked", those marked "E" paid based on Hours Earned

oreman ourneyman evel 5 - 5 th 1000 Hours evel 4 - 4 th 1000 Hours evel 3 - 3 rd 1000 Hours evel 2 - 2 nd 1000 Hours evel 1 - 1 st 1000 Hours re Apprentice	October 29	October 29, 2023					
Employee Deductions	Hourly Dues	CIRP					
	Е	W					
General Foreman		\$0.04					
Foreman		\$0.04					
Journeyman		\$0.04					
Level 5 - 5 th 1000 Hours	4.25%	\$0.04					
Level 4 - 4 th 1000 Hours	of	\$0.04					
Level 3 - 3 rd 1000 Hours	Gross Earnings	\$0.04					
Level 2 - 2 nd 1000 Hours		\$0.04					
Level 1 - 1 st 1000 Hours		\$0.04					
Pre Apprentice		\$0.04					
Monthly Dues	TBD						

April 28,	, 2024
Hourly Dues	CIRP
E	W
	\$0.04
	\$0.04
	\$0.04
4.25%	\$0.04
of	\$0.04
Gross Earnings	\$0.04
	\$0.04
	\$0.04
	\$0.04
TBI)

Employer contributions and employee deductions marked "W" deducted based on "Hours Worked", those marked "E" based on Hours Earned



SCHEDULE "A1.3"

MINIMUM STRAIGHT TIME HOURLY WAGE RATES AND BREAKDOWN OF MONETARY PACKAGE

Schedule "A1.3" shall apply to projects which are located inside the Lower Mainland.

"Inside" Lower Mainland Effective April 28, 2024

				Employer Contributions									
Employee Classifications:	%	Wage Rate	VP/SHP (10%)	B&M Welfare Plan	B&M Pension Fund	MCA Fund	MCA Training Fund	CAF	CIRP	JA Plan	ВСВСВТИ	D&A Society	Total Monetary Package
"A" Foreperson (AFP)	115%	47.74	4.77	3.00	5.47	0.60	0.40	0.13	0.04	0.01	0.05	0.01	62.22
"B" Foreperson (BFP)	100% + \$1.00	42.51	4.25	3.00	5.47	0.60	0.40	0.13	0.04	0.01	0.05	0.01	56.47
Journeyperson with TQ (JPTQ)	100%	41.51	4.15	3.00	5.47	0.60	0.40	0.13	0.04	0.01	0.05	0.01	55.37
Journeyperson without TQ (JP)	85%	35.28	3.53	3.00	5.47	0.60	0.40	0.13	0.04	0.01	0.05	0.01	48.52
Improver (IMP)	85%	35.28	3.53	3.00	5.47	0.60	0.40	0.13	0.04	0.01	0.05	0.01	48.52
8 th Term Apprentice (A8)	95%	39.43	3.94	3.00	5.47	0.60	0.40	0.13	0.04	0.01	0.05	0.01	53.08
7 th Term Apprentice (A7)	90%	37.36	3.74	3.00	5.47	0.60	0.40	0.13	0.04	0.01	0.05	0.01	50.81
6 th Term Apprentice (A6)	85%	35.28	3.53	3.00	5.47	0.60	0.40	0.13	0.04	0.01	0.05	0.01	48.52
5 th Term Apprentice (A5)	80%	33.21	3.32	3.00	5.47	0.60	0.40	0.13	0.04	0.01	0.05	0.01	46.24
4 th Term Apprentice (A4)	75%	31.13	3.11	3.00	5.47	0.60	0.40	0.13	0.04	0.01	0.05	0.01	43.95
3 rd Term Apprentice (A3)	65%	26.98	2.70	3.00	5.47	0.60	0.40	0.13	0.04	0.01	0.05	0.01	39.39
2 nd Term Apprentice (A2)	60%	24.91	2.49	3.00	5.47	0.60	0.40	0.13	0.04	0.01	0.05	0.01	37.11
1 st Term Apprentice (A1)	55%	22.83	2.28	3.00	5.47	0.60	0.40	0.13	0.04	0.01	0.05	0.01	34.82
Pre-Apprentice (PAP)	50%	20.76	2.08	3.00	n/a	0.60	0.40	0.13	0.04	0.01	0.05	0.01	27.08
Pre-Apprentice first 3 Months (PAP3)	50%	20.76	2.08	n/a	n/a	0.60	0.40	0.13	0.04	0.01	0.05	0.01	24.08

SCHEDULE "A2.3"

MINIMUM STRAIGHT TIME HOURLY WAGE RATES AND BREAKDOWN OF MONETARY PACKAGE

Schedule "A2.3" shall apply to projects which are located outside the Lower Mainland.

"Outside" Lower Mainland Effective April 28, 2024

							Employer	Contri	bution	S			
Employee Classifications:	%	Wage Rate	VP/SHP (10%)	B&M Welfare Plan	B&M Pension Fund	MCA Fund	MCA Training Fund	CAF	CIRP	JA Plan	ВСВСВТИ	D&A Society	Total Monetary Package
"A" Foreperson (AFP)	115%	46.48	4.65	3.00	5.42	0.60	0.40	0.13	0.04	0.01	0.05	0.01	60.79
"B" Foreperson (BFP)	100% + \$1.00	41.42	4.14	3.00	5.42	0.60	0.40	0.13	0.04	0.01	0.05	0.01	55.22
Journeyperson with TQ (JPTQ)	100%	40.42	4.04	3.00	5.42	0.60	0.40	0.13	0.04	0.01	0.05	0.01	54.12
Journeyperson without TQ (JP)	85%	34.36	3.44	3.00	5.42	0.60	0.40	0.13	0.04	0.01	0.05	0.01	47.46
Improver (IMP)	85%	34.36	3.44	3.00	5.42	0.60	0.40	0.13	0.04	0.01	0.05	0.01	47.46
8 th Term Apprentice (A8)	95%	38.40	3.84	3.00	5.42	0.60	0.40	0.13	0.04	0.01	0.05	0.01	51.90
7 th Term Apprentice (A7)	90%	36.38	3.64	3.00	5.42	0.60	0.40	0.13	0.04	0.01	0.05	0.01	49.68
6 th Term Apprentice (A6)	85%	34.36	3.44	3.00	5.42	0.60	0.40	0.13	0.04	0.01	0.05	0.01	47.46
5 th Term Apprentice (A5)	80%	32.34	3.23	3.00	5.42	0.60	0.40	0.13	0.04	0.01	0.05	0.01	45.23
4 th Term Apprentice (A4)	75%	30.32	3.03	3.00	5.42	0.60	0.40	0.13	0.04	0.01	0.05	0.01	43.01
3 rd Term Apprentice (A3)	65%	26.27	2.63	3.00	5.42	0.60	0.40	0.13	0.04	0.01	0.05	0.01	38.56
2 nd Term Apprentice (A2)	60%	24.25	2.43	3.00	5.42	0.60	0.40	0.13	0.04	0.01	0.05	0.01	36.34
1 st Term Apprentice (A1)	55%	22.23	2.22	3.00	5.42	0.60	0.40	0.13	0.04	0.01	0.05	0.01	34.11
Pre-Apprentice (PAP)	50%	20.21	2.02	3.00	n/a	0.60	0.40	0.13	0.04	0.01	0.05	0.01	26.47
Pre-Apprentice first 3 Months (PAP3)	50%	20.21	2.02	n/a	n/a	0.60	0.40	0.13	0.04	0.01	0.05	0.01	23.47

SCHEDULE "B1.3"

EMPLOYER CONTRIBUTIONS AND EMPLOYEE DEDUCTIONS APPLICABLE ON ALL PROJECTS INSIDE THE LOWER MAINLAND

All Projects "Inside" the Lower Mainland													Effectiv	e April 2	28, 202
							Employe	ee Classi	fications	5					
Employer Contributions	AFP	BFP	JPTQ	JP	IMP	A8	Α7	A6	A5	A4	А3	A2	A1	PAP	PAP
Bricklayers and Masons Welfare Plan	3.00	3.00	3.00	3.00	3.00	3.00	3.00	3.00	3.00	3.00	3.00	3.00	3.00	3.00	n/a
Bricklayers and Masons Pension Fund	5.47	5.47	5.47	5.47	5.47	5.47	5.47	5.47	5.47	5.47	5.47	5.47	5.47	n/a	n/a
MCA of BC Fund	0.60	0.60	0.60	0.60	0.60	0.60	0.60	0.60	0.60	0.60	0.60	0.60	0.60	0.60	0.60
MCA of BC Training Fund	0.40	0.40	0.40	0.40	0.40	0.40	0.40	0.40	0.40	0.40	0.40	0.40	0.40	0.40	0.40
CAF (Contract Administration Fund)	0.13	0.13	0.13	0.13	0.13	0.13	0.13	0.13	0.13	0.13	0.13	0.13	0.13	0.13	0.13
CIRP (Rehabilitation Plan)	0.04	0.04	0.04	0.04	0.04	0.04	0.04	0.04	0.04	0.04	0.04	0.04	0.04	0.04	0.04
JA Plan (BC Jurisdictional Assignment Plan)	0.01	0.01	0.01	0.01	0.01	0.01	0.01	0.01	0.01	0.01	0.01	0.01	0.01	0.01	0.01
BCBCBTU Fund	0.05	0.05	0.05	0.05	0.05	0.05	0.05	0.05	0.05	0.05	0.05	0.05	0.05	0.05	0.05
D&A Society	0.01	0.01	0.01	0.01	0.01	0.01	0.01	0.01	0.01	0.01	0.01	0.01	0.01	0.01	0.01
Total Employer Contributions	9.71	9.71	9.71	9.71	9.71	9.71	9.71	9.71	9.71	9.71	9.71	9.71	9.71	4.24	1.24
Employee Deductions - Hourly															
Bricklayers and Masons Pension Fund	2.50	2.50	2.50	2.50	2.50	2.50	2.50	2.50	2.50	2.50	2.50	2.50	2.50	n/a	n/a
BCBT Fund	0.085	0.085	0.085	0.085	0.085	0.085	0.085	0.085	0.085	0.085	0.085	0.085	0.085	0.085	0.08
SkillPlan	0.02	0.02	0.02	0.02	0.02	0.02	0.02	0.02	0.02	0.02	0.02	0.02	0.02	0.02	0.02
Canadian Building Trades	0.01	0.01	0.01	0.01	0.01	0.01	0.01	0.01	0.01	0.01	0.01	0.01	0.01	0.01	0.01
CIRP (Rehabilitation Plan)	0.04	0.04	0.04	0.04	0.04	0.04	0.04	0.04	0.04	0.04	0.04	0.04	0.04	0.04	0.04
Total Employee Deductions - Hourly	2.655	2.655	2.655	2.655	2.655	2.655	2.655	2.655	2.655	2.655	2.655	2.655	2.655	0.155	0.155
Total Hourly Remittance (Excluding Field Dues)	12.365	12.365	12.365	12.365	12.365	12.365	12.365	12.365	12.365	12.365	12.365	12.365	12.365	4.395	1.39
‡ Employee Deductions - Field Dues				>>> C	Calculate	d on the	e basis o	f 2.5% o	f total N	lonetar	y Packag	e <<<			
Total Hourly Remittances which need to be submitted are the "Total Hourly Remittances (Excluding Field Dues)" amounts listed above plus the Field Dues.															
Monthly Counter Dues	30.00	30.00	30.00	30.00	30.00	30.00	30.00	30.00	30.00	30.00	30.00	30.00	30.00	30.00	30.0

[‡] Employers are reminded that the Employee Hourly Deduction for Field Dues should be calculated on the basis of 2.5% of the total Monetary Package (i.e. wage rate + VP/SHP + employer contributions + applicable premiums). As a result, in the event premiums (e.g. Acid Proof and Refractory Premium, Shift Premium, etc.) are payable pursuant to the Agreement, the Field Dues will need to be recalculated using the adjusted Monetary Package total. Please contact CLR or the Union for clarification if/as required. Refer also to Article 7.10.

SCHEDULE "B2.3"

EMPLOYER CONTRIBUTIONS AND EMPLOYEE DEDUCTIONS APPLICABLE ON ALL PROJECTS OUTSIDE THE LOWER MAINLAND

All Projects "Outside" the Lower Mainland													Effectiv	e April 2	28, 202
							Employe	ee Classi	fications	S					
Employer Contributions	AFP	BFP	JPTQ	JP	IMP	A8	Α7	A6	A5	A4	А3	A2	A1	PAP	PAP
Bricklayers and Masons Welfare Plan	3.00	3.00	3.00	3.00	3.00	3.00	3.00	3.00	3.00	3.00	3.00	3.00	3.00	3.00	n/a
Bricklayers and Masons Pension Fund	5.42	5.42	5.42	5.42	5.42	5.42	5.42	5.42	5.42	5.42	5.42	5.42	5.42	n/a	n/a
MCA of BC Fund	0.60	0.60	0.60	0.60	0.60	0.60	0.60	0.60	0.60	0.60	0.60	0.60	0.60	0.60	0.60
MCA of BC Training Fund	0.40	0.40	0.40	0.40	0.40	0.40	0.40	0.40	0.40	0.40	0.40	0.40	0.40	0.40	0.40
CAF (Contract Administration Fund)	0.13	0.13	0.13	0.13	0.13	0.13	0.13	0.13	0.13	0.13	0.13	0.13	0.13	0.13	0.13
CIRP (Rehabilitation Plan)	0.04	0.04	0.04	0.04	0.04	0.04	0.04	0.04	0.04	0.04	0.04	0.04	0.04	0.04	0.04
JA Plan (BC Jurisdictional Assignment Plan)	0.01	0.01	0.01	0.01	0.01	0.01	0.01	0.01	0.01	0.01	0.01	0.01	0.01	0.01	0.01
BCBCBTU Fund	0.05	0.05	0.05	0.05	0.05	0.05	0.05	0.05	0.05	0.05	0.05	0.05	0.05	0.05	0.05
D&A Society	0.01	0.01	0.01	0.01	0.01	0.01	0.01	0.01	0.01	0.01	0.01	0.01	0.01	0.01	0.01
Total Employer Contributions	9.66	9.66	9.66	9.66	9.66	9.66	9.66	9.66	9.66	9.66	9.66	9.66	9.66	4.24	1.24
Employee Deductions - Hourly															
Bricklayers and Masons Pension Fund	2.50	2.50	2.50	2.50	2.50	2.50	2.50	2.50	2.50	2.50	2.50	2.50	2.50	n/a	n/a
BCBT Fund	0.085	0.085	0.085	0.085	0.085	0.085	0.085	0.085	0.085	0.085	0.085	0.085	0.085	0.085	0.08
SkillPlan	0.02	0.02	0.02	0.02	0.02	0.02	0.02	0.02	0.02	0.02	0.02	0.02	0.02	0.02	0.02
Canadian Building Trades	0.01	0.01	0.01	0.01	0.01	0.01	0.01	0.01	0.01	0.01	0.01	0.01	0.01	0.01	0.01
CIRP (Rehabilitation Plan)	0.04	0.04	0.04	0.04	0.04	0.04	0.04	0.04	0.04	0.04	0.04	0.04	0.04	0.04	0.04
Total Employee Deductions - Hourly	2.655	2.655	2.655	2.655	2.655	2.655	2.655	2.655	2.655	2.655	2.655	2.655	2.655	0.155	0.155
Total Hourly Remittance (Excluding Field Dues)	12.315	12.315	12.315	12.315	12.315	12.315	12.315	12.315	12.315	12.315	12.315	12.315	12.315	4.395	1.39
‡ Employee Deductions - Field Dues				>>> C	Calculate	d on the	basis o	f 2.5% o	f total N	lonetary	y Packag	ge <<<			
Total Hourly Remittances which need to be submitted are the "Total Hourly Remittances (Excluding Field Dues)" amounts listed above plus the Field Dues.															
Monthly Counter Dues	30.00	30.00	30.00	30.00	30.00	30.00	30.00	30.00	30.00	30.00	30.00	30.00	30.00	30.00	30.00

[‡] Employers are reminded that the Employee Hourly Deduction for Field Dues should be calculated on the basis of 2.5% of the total Monetary Package (i.e. wage rate + VP/SHP + employer contributions + applicable premiums). As a result, in the event premiums (e.g. Acid Proof and Refractory Premium, Shift Premium, etc.) are payable pursuant to the Agreement, the Field Dues will need to be recalculated using the adjusted Monetary Package total. Please contact CLR or the Union for clarification if/as required. Refer also to Article 7.10.



Schedule "A1.3"

MINIMUM STRAIGHT TIME HOURLY WAGE RATES AND BREAKDOWN OF MONETARY PACKAGE APPLICABLE ON PROJECTS WHICH ARE NOT GOVERNED BY A PROJECT LABOUR AGREEMENT (PLA)

Schedule "A1.3" shall apply to all industrial projects which are located inside the Lower Mainland which are not governed by a PLA.

"Inside" Lower Mainland Effective April 28, 2024

				Employer Contributions										
Employee Classifications:	%	Wage Rate *	VP/SHP (12%)	B&M Welfare Plan	B&M Pension Fund	MCA Training Fund	MCA Fund	CAF	CIRP	JA Plan	BCBCBTU	D&A Society	Total Monetary Package	
Foreperson (FP)	115%	57.74	6.93	3.00	5.91	0.40	0.60	0.13	0.04	0.01	0.05	0.01	74.82	
Journeyperson (JP)	100%	50.21	6.03	3.00	5.91	0.40	0.60	0.13	0.04	0.01	0.05	0.01	66.39	
8 th Term Apprentice (A8)	95%	47.70	5.72	3.00	5.91	0.40	0.60	0.13	0.04	0.01	0.05	0.01	63.57	
7 th Term Apprentice (A7)	90%	45.19	5.42	3.00	5.91	0.40	0.60	0.13	0.04	0.01	0.05	0.01	60.76	
6 th Term Apprentice (A6)	85%	42.68	5.12	3.00	5.91	0.40	0.60	0.13	0.04	0.01	0.05	0.01	57.95	
5 th Term Apprentice (A5)	80%	40.17	4.82	3.00	5.91	0.40	0.60	0.13	0.04	0.01	0.05	0.01	55.14	
4 th Term Apprentice (A4)	75%	37.66	4.52	3.00	5.91	0.40	0.60	0.13	0.04	0.01	0.05	0.01	52.33	
3 rd Term Apprentice (A3)	65%	32.64	3.92	3.00	5.91	0.40	0.60	0.13	0.04	0.01	0.05	0.01	46.71	
2 nd Term Apprentice (A2)	60%	30.13	3.62	3.00	5.91	0.40	0.60	0.13	0.04	0.01	0.05	0.01	43.90	
1 st Term Apprentice (A1)	55%	27.62	3.31	3.00	5.91	0.40	0.60	0.13	0.04	0.01	0.05	0.01	41.08	

^{*} Employers are reminded that the minimum straight time hourly wage rates in this Schedule do <u>not</u> include the Acid Proof and Refractory Premium of forty cents (\$0.40) per hour earned which may also be applicable. Refer to Article 3.22 for details.

Effective April 28, 2024

Schedule "A2.3"

"Outside" Lower Mainland

2nd Term Apprentice (A2)

1st Term Apprentice (A1)

60%

55%

29.47

27.02

3.54

3.24

3.00

3.00

MINIMUM STRAIGHT TIME HOURLY WAGE RATES AND BREAKDOWN OF MONETARY PACKAGE APPLICABLE ON PROJECTS WHICH ARE NOT GOVERNED BY A PROJECT LABOUR AGREEMENT (PLA)

0.01

0.01

0.05

0.05

0.01

0.01

43.11

40.36

Schedule "A2.3" shall apply to all industrial projects which are located outside the Lower Mainland which are not governed by a PLA.

Employer Contributions B&M B&M MCA Total Wage VP/SHP MCA D&A **Employee Classifications:** Welfare **CAF** Monetary % Rate Pension **Training CIRP** JA Plan BCBCBTU (12%)**Fund** Society Plan **Package** Fund Fund Foreperson (FP) 115% 56.49 6.78 3.00 5.86 0.40 0.60 0.13 0.04 0.01 0.05 0.01 73.37 Journeyperson (JP) 100% 49.12 5.89 3.00 5.86 0.40 0.60 0.13 0.04 0.01 0.05 0.01 65.11 8th Term Apprentice (A8) 95% 5.60 3.00 5.86 0.60 0.04 0.01 0.05 0.01 62.36 46.66 0.40 0.13 7th Term Apprentice (A7) 90% 44.21 5.31 3.00 5.86 0.40 0.60 0.13 0.04 0.01 0.05 0.01 59.62 6th Term Apprentice (A6) 85% 41.75 5.01 5.86 0.01 0.05 0.01 56.86 3.00 0.40 0.60 0.13 0.04 5th Term Apprentice (A5) 80% 39.30 4.72 5.86 0.04 0.01 0.05 0.01 54.12 3.00 0.40 0.60 0.13 4th Term Apprentice (A4) 75% 36.84 4.42 3.00 5.86 0.40 0.60 0.13 0.04 0.01 0.05 0.01 51.36 3rd Term Apprentice (A3) 45.86 65% 31.93 3.83 3.00 5.86 0.40 0.60 0.13 0.04 0.01 0.05 0.01

0.40

0.40

0.60

0.60

0.13

0.13

0.04

0.04

5.86

5.86

^{*} Employers are reminded that the minimum straight time hourly wage rates in this Schedule do <u>not</u> include the Acid Proof and Refractory Premium of forty cents (\$0.40) per hour earned which may also be applicable. Refer to Article 3.22 for details.

Schedule "A3.3"

MINIMUM STRAIGHT TIME HOURLY WAGE RATES AND BREAKDOWN OF MONETARY PACKAGE APPLICABLE ON PROJECTS WHICH ARE GOVERNED BY A PROJECT LABOUR AGREEMENT (PLA)

Schedule "A3.3" shall apply to all industrial projects which are located inside the Lower Mainland which are governed by a PLA.

Inside" Lower Mainland Effective April 28, 2024

				Employer Contributions										
Employee Classifications:	%	Wage Rate *	VP/SHP (12%)	B&M Welfare Plan	B&M Pension Fund	MCA Training Fund	MCA Fund	CAF	CIRP	JA Plan	ВСВСВТИ	D&A Society	Total Monetary Package	
Foreperson (FP)	115%	58.32	7.00	3.00	5.91	0.40	0.60	0.13	0.04	0.01	0.05	0.01	75.47	
Journeyperson (JP)	100%	50.71	6.09	3.00	5.91	0.40	0.60	0.13	0.04	0.01	0.05	0.01	66.95	
8 th Term Apprentice (A8)	95%	48.17	5.78	3.00	5.91	0.40	0.60	0.13	0.04	0.01	0.05	0.01	64.10	
7 th Term Apprentice (A7)	90%	45.64	5.48	3.00	5.91	0.40	0.60	0.13	0.04	0.01	0.05	0.01	61.27	
6 th Term Apprentice (A6)	85%	43.10	5.17	3.00	5.91	0.40	0.60	0.13	0.04	0.01	0.05	0.01	58.42	
5 th Term Apprentice (A5)	80%	40.57	4.87	3.00	5.91	0.40	0.60	0.13	0.04	0.01	0.05	0.01	55.59	
4 th Term Apprentice (A4)	75%	38.03	4.56	3.00	5.91	0.40	0.60	0.13	0.04	0.01	0.05	0.01	52.74	
3 rd Term Apprentice (A3)	65%	32.96	3.96	3.00	5.91	0.40	0.60	0.13	0.04	0.01	0.05	0.01	47.07	
2 nd Term Apprentice (A2)	60%	30.43	3.65	3.00	5.91	0.40	0.60	0.13	0.04	0.01	0.05	0.01	44.23	
1 st Term Apprentice (A1)	55%	27.89	3.35	3.00	5.91	0.40	0.60	0.13	0.04	0.01	0.05	0.01	41.39	

^{*} Employers are reminded that the minimum straight time hourly wage rates in this Schedule do <u>not</u> include the Acid Proof and Refractory Premium of forty cents (\$0.40) per hour earned which may also be applicable. Refer to Article 3.22 for details.

Schedule "A4.3"

MINIMUM STRAIGHT TIME HOURLY WAGE RATES AND BREAKDOWN OF MONETARY PACKAGE APPLICABLE ON PROJECTS WHICH ARE GOVERNED BY A PROJECT LABOUR AGREEMENT (PLA)

Schedule "A4.3" shall apply to all industrial projects which are located outside the Lower Mainland which are governed by a PLA.

"Outside" Lower Mainland Effective April 28, 2024 **Employer Contributions B&M B&M MCA** Total Wage VP/SHP MCA D&A **Employee Classifications:** Welfare **CAF** Monetary % Rate Pension **Training CIRP** JA Plan BCBCBTU (12%)**Fund** Society Plan **Package** Fund Fund Foreperson (FP) 115% 57.05 6.85 3.00 5.86 0.40 0.60 0.13 0.04 0.01 0.05 0.01 74.00 Journeyperson (JP) 100% 49.61 5.95 3.00 5.86 0.40 0.60 0.13 0.04 0.01 0.05 0.01 65.66 8th Term Apprentice (A8) 95% 47.13 5.66 3.00 5.86 0.60 0.04 0.01 0.05 0.01 62.89 0.40 0.13 7th Term Apprentice (A7) 90% 44.65 5.36 3.00 5.86 0.40 0.60 0.13 0.04 0.01 0.05 0.01 60.11 6th Term Apprentice (A6) 85% 42.17 5.06 5.86 0.01 0.05 0.01 57.33 3.00 0.40 0.60 0.13 0.04 5th Term Apprentice (A5) 80% 39.69 5.86 0.04 0.01 0.05 0.01 54.55 4.76 3.00 0.40 0.60 0.13 4th Term Apprentice (A4) 75% 37.21 4.47 3.00 5.86 0.40 0.60 0.13 0.04 0.01 0.05 0.01 51.78 3rd Term Apprentice (A3) 65% 32.25 0.01 46.22 3.87 3.00 5.86 0.40 0.60 0.13 0.04 0.05 0.01 2nd Term Apprentice (A2) 60% 29.77 0.01 0.05 0.01 43.44 3.57 3.00 5.86 0.40 0.60 0.13 0.04 1st Term Apprentice (A1) 55% 27.29 3.27 3.00 5.86 0.40 0.60 0.13 0.04 0.01 0.05 0.01 40.66

^{*} Employers are reminded that the minimum straight time hourly wage rates in this Schedule do <u>not</u> include the Acid Proof and Refractory Premium of forty cents (\$0.40) per hour earned which may also be applicable. Refer to Article 3.22 for details.

Schedule "B1.3"

EMPLOYER CONTRIBUTIONS AND EMPLOYEE DEDUCTIONS APPLICABLE ON ALL PROJECTS INSIDE THE LOWER MAINLAND

All Projects "Inside" the Lower Mainland									Eff	ective Apr	il 28, 2024
					E	mployee C	assificatio	ns			
Employer Contributions	•	FP	JP	A8	A7	A6	A5	A4	А3	A2	A1
* Bricklayers and Masons Welfare Plan		3.00	3.00	3.00	3.00	3.00	3.00	3.00	3.00	3.00	3.00
* Bricklayers and Masons Pension Fund		5.91	5.91	5.91	5.91	5.91	5.91	5.91	5.91	5.91	5.91
† MCA of BC Training Fund		0.40	0.40	0.40	0.40	0.40	0.40	0.40	0.40	0.40	0.40
† MCA of BC Fund		0.60	0.60	0.60	0.60	0.60	0.60	0.60	0.60	0.60	0.60
† CAF (Contract Administration Fund)		0.13	0.13	0.13	0.13	0.13	0.13	0.13	0.13	0.13	0.13
† CIRP (Rehabilitation Plan)		0.04	0.04	0.04	0.04	0.04	0.04	0.04	0.04	0.04	0.04
† JA Plan (BC Jurisdictional Assignment Plan)		0.01	0.01	0.01	0.01	0.01	0.01	0.01	0.01	0.01	0.01
† BCBCBTU Fund		0.05	0.05	0.05	0.05	0.05	0.05	0.05	0.05	0.05	0.05
† D&A Society		0.01	0.01	0.01	0.01	0.01	0.01	0.01	0.01	0.01	0.01
Total Employer Contributions	ST	10.15	10.15	10.15	10.15	10.15	10.15	10.15	10.15	10.15	10.15
	1.5x OT	14.605	14.605	14.605	14.605	14.605	14.605	14.605	14.605	14.605	14.605
	2x OT	19.06	19.06	19.06	19.06	19.06	19.06	19.06	19.06	19.06	19.06
Employee Deductions - Hourly											
* Bricklayers and Masons Pension Fund		2.750	2.750	2.750	2.750	2.750	2.750	2.750	2.750	2.750	2.750
* BCYT Fund		0.085	0.085	0.085	0.085	0.085	0.085	0.085	0.085	0.085	0.085
* SkillPlan		0.020	0.020	0.020	0.020	0.020	0.020	0.020	0.020	0.020	0.020
* Canadian Building Trades		0.010	0.010	0.010	0.010	0.010	0.010	0.010	0.010	0.010	0.010
† CIRP (Rehabilitation Plan)		0.040	0.040	0.040	0.040	0.040	0.040	0.040	0.040	0.040	0.040
Total Employee Deductions - Hourly	ST	2.905	2.905	2.905	2.905	2.905	2.905	2.905	2.905	2.905	2.905
	1.5x OT	4.338	4.338	4.338	4.338	4.338	4.338	4.338	4.338	4.338	4.338
	2x OT	5.770	5.770	5.770	5.770	5.770	5.770	5.770	5.770	5.770	5.770
Total Hourly Remittance (Excluding Field Dues)	ST	13.055	13.055	13.055	13.055	13.055	13.055	13.055	13.055	13.055	13.055
- -	1.5x OT	18.943	18.943	18.943	18.943	18.943	18.943	18.943	18.943	18.943	18.943
	2x OT	24.830	24.830	24.830	24.830	24.830	24.830	24.830	24.830	24.830	24.830
† Employee Deductions - Field Dues			_	>> Calculat	ed on the	hasis of 2 5	% of total	Monetary	Dackago <		

[‡] Employee Deductions - Field Dues

>>> Calculated on the basis of 2.5% of total Monetary Package <<<

<u>Total Hourly Remittances which need to be submitted are the "Total Hourly Remittances (Excluding Field Dues)" amounts listed above plus the Field Dues.</u>

<u>Monthly Counter Dues</u> 30.00 30.00 30.00 30.00 30.00 30.00 30.00 30.00 30.00 30.00 30.00

^{*} Calculated and payable on the basis of "hours earned".

[†] Calculated and payable on the basis of "hours worked".

[‡] Employers are reminded that the Employee Hourly Deduction for Field Dues should be calculated on the basis of 2.5% of the total Monetary Package (i.e. wage rate + VP/SHP + employer contributions + applicable premiums). As a result, in the event premiums (e.g. Acid Proof and Refractory Premium, Shift Premium, etc.) are payable pursuant to the Agreement, the Field Dues will need to be recalculated using the adjusted Monetary Package total. Please contact CLR or the Union for clarification if/as required. Refer also to Article 7.10.

Schedule "B2.3"

EMPLOYER CONTRIBUTIONS AND EMPLOYEE DEDUCTIONS APPLICABLE ON ALL PROJECTS INSIDE THE LOWER MAINLAND

All Projects "Inside" the Lower Mainland									Eff	ective Apr	il 28, 2024
					E	nployee C	lassificatio	ns			
Employer Contributions	•	FP	JP	A8	Α7	A6	A5	A4	А3	A2	A1
* Bricklayers and Masons Welfare Plan		3.00	3.00	3.00	3.00	3.00	3.00	3.00	3.00	3.00	3.00
* Bricklayers and Masons Pension Fund		5.86	5.86	5.86	5.86	5.86	5.86	5.86	5.86	5.86	5.86
† MCA of BC Training Fund		0.40	0.40	0.40	0.40	0.40	0.40	0.40	0.40	0.40	0.40
† MCA of BC Fund		0.60	0.60	0.60	0.60	0.60	0.60	0.60	0.60	0.60	0.60
† CAF (Contract Administration Fund)		0.13	0.13	0.13	0.13	0.13	0.13	0.13	0.13	0.13	0.13
† CIRP (Rehabilitation Plan)		0.04	0.04	0.04	0.04	0.04	0.04	0.04	0.04	0.04	0.04
† JA Plan (BC Jurisdictional Assignment Plan)		0.01	0.01	0.01	0.01	0.01	0.01	0.01	0.01	0.01	0.01
† BCBCBTU Fund		0.05	0.05	0.05	0.05	0.05	0.05	0.05	0.05	0.05	0.05
† D&A Society		0.01	0.01	0.01	0.01	0.01	0.01	0.01	0.01	0.01	0.01
Total Employer Contributions	ST	10.10	10.10	10.10	10.10	10.10	10.10	10.10	10.10	10.10	10.10
	1.5x OT	14.530	14.530	14.530	14.530	14.530	14.530	14.530	14.530	14.530	14.530
	2x OT	18.96	18.96	18.96	18.96	18.96	18.96	18.96	18.96	18.96	18.96
Employee Deductions - Hourly											
* Bricklayers and Masons Pension Fund		2.750	2.750	2.750	2.750	2.750	2.750	2.750	2.750	2.750	2.750
* BCYT Fund		0.085	0.085	0.085	0.085	0.085	0.085	0.085	0.085	0.085	0.085
* SkillPlan		0.020	0.020	0.020	0.020	0.020	0.020	0.020	0.020	0.020	0.020
* Canadian Building Trades		0.010	0.010	0.010	0.010	0.010	0.010	0.010	0.010	0.010	0.010
† CIRP (Rehabilitation Plan)		0.040	0.040	0.040	0.040	0.040	0.040	0.040	0.040	0.040	0.040
Total Employee Deductions - Hourly	ST	2.905	2.905	2.905	2.905	2.905	2.905	2.905	2.905	2.905	2.905
	1.5x OT	4.338	4.338	4.338	4.338	4.338	4.338	4.338	4.338	4.338	4.338
	2x OT	5.770	5.770	5.770	5.770	5.770	5.770	5.770	5.770	5.770	5.770
Total Hourly Remittance (Excluding Field Dues)	ST	13.005	13.005	13.005	13.005	13.005	13.005	13.005	13.005	13.005	13.005
	1.5x OT	18.868	18.868	18.868	18.868	18.868	18.868	18.868	18.868	18.868	18.868
	2x OT	24.730	24.730	24.730	24.730	24.730	24.730	24.730	24.730	24.730	24.730
‡ Employee Deductions - Field Dues	>>> Calculated on the basis of 2.5% of total Monetary Package <<<										

<u>Total Hourly Remittances which need to be submitted are the "Total Hourly Remittances (Excluding Field Dues)" amounts listed above plus the Field Dues.</u>

Monthly Counter Dues 30.00 30.00 30.00 30.00 30.00 30.00 30.00 30.00 30.00 30.00

^{*} Calculated and payable on the basis of "hours earned".

[†] Calculated and payable on the basis of "hours worked".

[‡] Employers are reminded that the Employee Hourly Deduction for Field Dues should be calculated on the basis of 2.5% of the total Monetary Package (i.e. wage rate + VP/SHP + employer contributions + applicable premiums). As a result, in the event premiums (e.g. Acid Proof and Refractory Premium, Shift Premium, etc.) are payable pursuant to the Agreement, the Field Dues will need to be recalculated using the adjusted Monetary Package total. Please contact CLR or the Union for clarification if/as required. Refer also to Article 7.10.

Schedule "A5.3"

MINIMUM STRAIGHT TIME HOURLY WAGE RATES AND BREAKDOWN OF MONETARY PACKAGE

Applicable on the LNG Canada Project ONLY

Schedule "A5.3" shall apply to work on the LNG Canada Project ONLY

"Outside" Lower Mainland - LNG CANADA PROJECT ONLY

Effective April 28, 2024

				Employer Contributions											
Employee Classifications:	%	Wage Rate *	VP/SHP (12%)	B&M Welfare Plan	B&M Pension Fund	MCA Training Fund	MCA Fund	CAF	CIRP	JA Plan	BCBCBTU	D&A Society	Total Monetary Package		
Foreperson (FP)	115%	63.89	7.67	3.00	5.86	0.40	0.60	0.13	0.04	0.01	0.05	0.01	81.66		
Journeyperson (JP)	100%	55.56	6.67	3.00	5.86	0.40	0.60	0.13	0.04	0.01	0.05	0.01	72.33		
8 th Term Apprentice (A8)	95%	52.78	6.33	3.00	5.86	0.40	0.60	0.13	0.04	0.01	0.05	0.01	69.21		
7 th Term Apprentice (A7)	90%	50.00	6.00	3.00	5.86	0.40	0.60	0.13	0.04	0.01	0.05	0.01	66.10		
6 th Term Apprentice (A6)	85%	47.23	5.67	3.00	5.86	0.40	0.60	0.13	0.04	0.01	0.05	0.01	63.00		
5 th Term Apprentice (A5)	80%	44.45	5.33	3.00	5.86	0.40	0.60	0.13	0.04	0.01	0.05	0.01	59.88		
4 th Term Apprentice (A4)	75%	41.67	5.00	3.00	5.86	0.40	0.60	0.13	0.04	0.01	0.05	0.01	56.77		
3 rd Term Apprentice (A3)	65%	36.11	4.33	3.00	5.86	0.40	0.60	0.13	0.04	0.01	0.05	0.01	50.54		
2 nd Term Apprentice (A2)	60%	33.34	4.00	3.00	5.86	0.40	0.60	0.13	0.04	0.01	0.05	0.01	47.44		
1 st Term Apprentice (A1)	55%	30.56	3.67	3.00	5.86	0.40	0.60	0.13	0.04	0.01	0.05	0.01	44.33		

^{*} Employers are reminded that the minimum straight time hourly wage rates in this Schedule do <u>not</u> include the Acid Proof and Refractory Premium of forty cents (\$0.40) per hour earned which may also be applicable. Refer to Article 3.22 for details.



CEMENT MASONS LOCAL 919 STANDARD ICI AGREEMENT MINIMUM STRAIGHT TIME HOURLY WAGE RATES AND BREAKDOWN OF MONETARY PACKAGE

SCHEDULE A3.3 LNG CANADA PROJECT ONLY

Schedule "A3.3" shall apply to work on the LNG Canada Project ONLY

LNG Canada Project ONLY										Et	ffective Ap	oril 28, 2024
Employee Classifications:	%	Base Rate	VP/SHP 12%	Benefit Plan	Pension	Appr. and TP	CAF	CIRP	JA Plan	BCBCBTU	D&A Society	Total Monetary Package
Journeyperson												
Foreperson (FP)	115%	\$57.23	\$6.87	\$2.60	\$5.50	\$0.50	\$0.13	\$0.04	\$0.01	\$0.05	\$0.01	\$72.940
Leadhand (LH)		\$50.12	\$6.01	\$2.60	\$5.50	\$0.50	\$0.13	\$0.04	\$0.01	\$0.05	\$0.01	\$64.965
Certified (CJP)	100%	\$49.77	\$5.97	\$2.60	\$5.50	\$0.50	\$0.13	\$0.04	\$0.01	\$0.05	\$0.01	\$64.575
Cement Mason Apprentice or U	ncertified (Cement Ma	ason									
6th Term or Level 6	95%	\$47.28	\$5.67	\$2.60	\$4.95	\$0.50	\$0.13	\$0.04	\$0.01	\$0.05	\$0.01	\$61.240
5th Term or Level 5	90%	\$44.79	\$5.37	\$2.60	\$4.95	\$0.50	\$0.13	\$0.04	\$0.01	\$0.05	\$0.01	\$58.450
4th Term or Level 4	85%	\$42.30	\$5.08	\$2.60	\$4.95	\$0.50	\$0.13	\$0.04	\$0.01	\$0.05	\$0.01	\$55.670
3rd Term or Level 3	80%	\$39.81	\$4.78	\$2.60	\$4.95	\$0.50	\$0.13	\$0.04	\$0.01	\$0.05	\$0.01	\$52.880
2nd Term or Level 2	75%	\$37.32	\$4.48	\$2.60	\$4.95	\$0.50	\$0.13	\$0.04	\$0.01	\$0.05	\$0.01	\$50.090
1st Term or Level 1	70%	\$34.84	\$4.18	\$2.60	\$4.95	\$0.50	\$0.13	\$0.04	\$0.01	\$0.05	\$0.01	\$47.310
Pre-Apprentice	45%	\$22.39	\$2.69	n/a	n/a	\$0.50	\$0.13	\$0.04	\$0.01	\$0.05	\$0.01	\$25.820



Cement Masons Standard ICI Agree	ment
---	------

CEMENT MASONS LOCAL 919 STANDARD ICI AGREEMENT
MINIMUM STRAIGHT TIME HOURLY WAGE RATES AND BREAKDOWN OF MONETARY PACKAGE

SCHEDULE A1.3 INDUSTRIAL

Schedule "A1.3" shall apply to all industrial projects located inside the Lower Mainland/Fraser Valley

"Inside" Lower Mainland/Fraser \	/alley									Ef	ffective Ap	oril 28, 2024
Employee Classifications:	%	Base Rate	VP/SHP 12%	Benefit Plan	Pension	Appr. and TP	CAF	CIRP	JA Plan	BCBCBTU	D&A Society	Total Monetary Package
Journeyperson												
Foreperson (FP)	115%	\$52.41	\$6.29	\$2.60	\$5.50	\$0.50	\$0.13	\$0.04	\$0.01	\$0.05	\$0.01	\$67.540
Leadhand (LH)		\$45.92	\$5.51	\$2.60	\$5.50	\$0.50	\$0.13	\$0.04	\$0.01	\$0.05	\$0.01	\$60.270
Certified (CJP)	100%	\$45.57	\$5.47	\$2.60	\$5.50	\$0.50	\$0.13	\$0.04	\$0.01	\$0.05	\$0.01	\$59.880
Cement Mason Apprentice or Un	certified (Cement Ma	ason									
6th Term or Level 6	95%	\$43.29	\$5.19	\$2.60	\$4.95	\$0.50	\$0.13	\$0.04	\$0.01	\$0.05	\$0.01	\$56.770
5th Term or Level 5	90%	\$41.01	\$4.92	\$2.60	\$4.95	\$0.50	\$0.13	\$0.04	\$0.01	\$0.05	\$0.01	\$54.220
4th Term or Level 4	85%	\$38.73	\$4.65	\$2.60	\$4.95	\$0.50	\$0.13	\$0.04	\$0.01	\$0.05	\$0.01	\$51.670
3rd Term or Level 3	80%	\$36.46	\$4.38	\$2.60	\$4.95	\$0.50	\$0.13	\$0.04	\$0.01	\$0.05	\$0.01	\$49.130
2nd Term or Level 2	75%	\$34.18	\$4.10	\$2.60	\$4.95	\$0.50	\$0.13	\$0.04	\$0.01	\$0.05	\$0.01	\$46.570
1st Term or Level 1	70%	\$31.90	\$3.83	\$2.60	\$4.95	\$0.50	\$0.13	\$0.04	\$0.01	\$0.05	\$0.01	\$44.020
Pre-Apprentice	45%	\$20.51	\$2.46	n/a	n/a	\$0.50	\$0.13	\$0.04	\$0.01	\$0.05	\$0.01	\$23.710

Carea	Masons Star		
		4 T 4 K 1 d 4 K L K K X A	
CCITICIT	viasons stai	Iddia ici /	vgi cerrieri

CEMENT MASONS LOCAL 919 STANDARD ICI AGREEMENT
MINIMUM STRAIGHT TIME HOURLY WAGE RATES AND BREAKDOWN OF MONETARY PACKAGE

SCHEDULE A2.3 INDUSTRIAL

Schedule "A2.3" shall apply to all industrial projects located outside the Lower Mainland/Fraser Valley

"Outside" Lower Mainland/Fraser	Valley									Ef	ffective Ap	oril 28, 2024
Employee Classifications:	%	Base Rate	VP/SHP 12%	Benefit Plan	Pension	Appr. and TP	CAF	CIRP	JA Plan	BCBCBTU	D&A Society	Total Monetary Package
Journeyperson												
Foreperson (FP) Leadhand (LH)	115%	\$51.10 \$44.78	\$6.13 \$5.37	\$2.60 \$2.60	\$5.50 \$5.50	\$0.50 \$0.50	\$0.13 \$0.13	\$0.04 \$0.04	\$0.01 \$0.01	\$0.05 \$0.05	\$0.01 \$0.01	\$66.070 \$58.993
Certified (CJP)	100%	\$44.43	\$5.33	\$2.60	\$5.50	\$0.50	\$0.13	\$0.04	\$0.01	\$0.05	\$0.01	\$58.603
Cement Mason Apprentice or Uno	certified C	ement Ma	ason									
6th Term or Level 6	95%	\$42.21	\$5.07	\$2.60	\$4.95	\$0.50	\$0.13	\$0.04	\$0.01	\$0.05	\$0.01	\$55.570
5th Term or Level 5	90%	\$39.99	\$4.80	\$2.60	\$4.95	\$0.50	\$0.13	\$0.04	\$0.01	\$0.05	\$0.01	\$53.080
4th Term or Level 4	85%	\$37.77	\$4.53	\$2.60	\$4.95	\$0.50	\$0.13	\$0.04	\$0.01	\$0.05	\$0.01	\$50.590
3rd Term or Level 3	80%	\$35.55	\$4.27	\$2.60	\$4.95	\$0.50	\$0.13	\$0.04	\$0.01	\$0.05	\$0.01	\$48.110
2nd Term or Level 2	75%	\$33.32	\$4.00	\$2.60	\$4.95	\$0.50	\$0.13	\$0.04	\$0.01	\$0.05	\$0.01	\$45.610
1st Term or Level 1	70%	\$31.10	\$3.73	\$2.60	\$4.95	\$0.50	\$0.13	\$0.04	\$0.01	\$0.05	\$0.01	\$43.120
Pre-Apprentice	45%	\$19.99	\$2.40	n/a	n/a	\$0.50	\$0.13	\$0.04	\$0.01	\$0.05	\$0.01	\$23.130

Cement N	/lasons	Standard	ICI A	greement
Cement N	<i>v</i> iasons :	Standard	I ICI A	greement

CEMENT MASONS LOCAL 919 STANDARD ICI AGREEMENT
MINIMUM STRAIGHT TIME HOURLY WAGE RATES AND BREAKDOWN OF MONETARY PACKAGE

SCHEDULE B1.3 COMMERCIAL/INSTITUTIONAL

Schedule "B1.3" shall apply to all Commercial/Institutional projects located inside the Lower Mainland/Fraser Valley

"Inside" Lower Mainland/Fraser	Valley									Et	ffective Ap	oril 28, 2024
Employee Classifications:	%	Base Rate	VP/SHP 8%	Benefit Plan	Pension	Appr. and TP	CAF	CIRP	JA Plan	BCBCBTU	D&A Society	Total Monetary Package
Journeyperson												
Foreperson (FP)	115%	\$43.86	\$3.51	\$2.60	\$5.00	\$0.50	\$0.13	\$0.04	\$0.01	\$0.05	\$0.01	\$55.710
Leadhand (LH)		\$38.49	\$3.08	\$2.60	\$5.00	\$0.50	\$0.13	\$0.04	\$0.01	\$0.05	\$0.01	\$49.910
Certified (CJP)	100%	\$38.14	\$3.05	\$2.60	\$5.00	\$0.50	\$0.13	\$0.04	\$0.01	\$0.05	\$0.01	\$49.530
Cement Mason Apprentice or U	ncertified C	Cement Ma	ason									
6th Term or Level 6	95%	\$36.23	\$2.90	\$2.60	\$3.50	\$0.50	\$0.13	\$0.04	\$0.01	\$0.05	\$0.01	\$45.970
5th Term or Level 5	90%	\$34.33	\$2.75	\$2.60	\$3.50	\$0.50	\$0.13	\$0.04	\$0.01	\$0.05	\$0.01	\$43.920
4th Term or Level 4	85%	\$32.42	\$2.59	\$2.60	\$3.50	\$0.50	\$0.13	\$0.04	\$0.01	\$0.05	\$0.01	\$41.850
3rd Term or Level 3	80%	\$30.51	\$2.44	\$2.60	\$3.50	\$0.50	\$0.13	\$0.04	\$0.01	\$0.05	\$0.01	\$39.790
2nd Term or Level 2	75%	\$28.61	\$2.29	\$2.60	\$3.50	\$0.50	\$0.13	\$0.04	\$0.01	\$0.05	\$0.01	\$37.740
1st Term or Level 1	70%	\$26.70	\$2.14	\$2.60	\$3.50	\$0.50	\$0.13	\$0.04	\$0.01	\$0.05	\$0.01	\$35.680
Pre-Apprentice	45%	\$17.16	\$1.37	n/a	n/a	\$0.50	\$0.13	\$0.04	\$0.01	\$0.05	\$0.01	\$19.270

CEMENT MASONS LOCAL 919 STANDARD ICI AGREEMENT
MINIMUM STRAIGHT TIME HOURLY WAGE RATES AND BREAKDOWN OF MONETARY PACKAGE

SCHEDULE B2.3 COMMERCIAL/INSTITUTIONAL

Schedule "B2.3" shall apply to all Commercial/Institutional projects located outside the Lower Mainland/Fraser Valley

"Outside" Lower Mainland/Frase	r Valley									Ef	ffective Ap	oril 28, 2024
Employee Classifications:	%	Base Rate	VP/SHP 8%	Benefit Plan	Pension	Appr. and TP	CAF	CIRP	JA Plan	BCBCBTU	D&A Society	Total Monetary Package
Journeyperson												
Foreperson (FP) Leadhand (LH)	115%	\$42.55 \$37.35	\$3.40 \$2.99	\$2.60 \$2.60	\$5.00 \$5.00	\$0.50 \$0.50	\$0.13 \$0.13	\$0.04 \$0.04	\$0.01 \$0.01	\$0.05 \$0.05	\$0.01 \$0.01	\$54.290 \$48.680
Certified (CJP)	100%	\$37.00	\$2.96	\$2.60	\$5.00	\$0.50	\$0.13	\$0.04	\$0.01	\$0.05	\$0.01	\$48.300
Cement Mason Apprentice or Un	certified C	Cement Ma	ason									
6th Term or Level 6	95%	\$35.15	\$2.81	\$2.60	\$3.50	\$0.50	\$0.13	\$0.04	\$0.01	\$0.05	\$0.01	\$44.800
5th Term or Level 5	90%	\$33.30	\$2.66	\$2.60	\$3.50	\$0.50	\$0.13	\$0.04	\$0.01	\$0.05	\$0.01	\$42.800
4th Term or Level 4	85%	\$31.45	\$2.52	\$2.60	\$3.50	\$0.50	\$0.13	\$0.04	\$0.01	\$0.05	\$0.01	\$40.810
3rd Term or Level 3	80%	\$29.60	\$2.37	\$2.60	\$3.50	\$0.50	\$0.13	\$0.04	\$0.01	\$0.05	\$0.01	\$38.810
2nd Term or Level 2	75%	\$27.75	\$2.22	\$2.60	\$3.50	\$0.50	\$0.13	\$0.04	\$0.01	\$0.05	\$0.01	\$36.810
1st Term or Level 1	70%	\$25.90	\$2.07	\$2.60	\$3.50	\$0.50	\$0.13	\$0.04	\$0.01	\$0.05	\$0.01	\$34.810
Pre-Apprentice	45%	\$16.75	\$1.34	n/a	n/a	\$0.50	\$0.13	\$0.04	\$0.01	\$0.05	\$0.01	\$18.830

CEMENT MASONS LOCAL 919 STANDARD ICI AGREEMENT EMPLOYER CONTRIBUTIONS AND EMPLOYEE DEDUCTIONS

SCHEDULE C1.3 INDUSTRIAL

Schedule "C1.3" shall apply to industrial projects located inside the Lower Mainland/Fraser Valley

"Inside" Lower Mainland/Fraser Val	lley								Effe	ective April	28, 2024
Employer Contributions:		FP	LH	CJP	6	5	4	3	2	1	PA
*Cement Masons' Welfare Trust Fu	nd	\$2.60	\$2.60	\$2.60	\$2.60	\$2.60	\$2.60	\$2.60	\$2.60	\$2.60	n/a
*Union Pension Plan		\$5.50	\$5.50	\$5.50	\$4.95	\$4.95	\$4.95	\$4.95	\$4.95	\$4.95	n/a
†Apprenticeship and Trade Promoti	on	\$0.50	\$0.50	\$0.50	\$0.50	\$0.50	\$0.50	\$0.50	\$0.50	\$0.50	\$0.50
†Contract Administration Fund		\$0.13	\$0.13	\$0.13	\$0.13	\$0.13	\$0.13	\$0.13	\$0.13	\$0.13	\$0.13
†Rehabilitation Plan		\$0.04	\$0.04	\$0.04	\$0.04	\$0.04	\$0.04	\$0.04	\$0.04	\$0.04	\$0.04
†JA Plan		\$0.01	\$0.01	\$0.01	\$0.01	\$0.01	\$0.01	\$0.01	\$0.01	\$0.01	\$0.01
†BCBCBTU		\$0.05	\$0.05	\$0.05	\$0.05	\$0.05	\$0.05	\$0.05	\$0.05	\$0.05	\$0.05
†D&A Society		\$0.01	\$0.01	\$0.01	\$0.01	\$0.01	\$0.01	\$0.01	\$0.01	\$0.01	\$0.01
Total Employer Contributions		\$8.840	\$8.840	\$8.840	\$8.290	\$8.290	\$8.290	\$8.290	\$8.290	\$8.290	\$0.740
Employee Deductions:											
*Field Dues (Local + International)		\$1.80	\$1.80	\$1.80	\$1.56	\$1.56	\$1.56	\$1.56	\$1.56	\$1.56	\$0.72
*BC Building Trades		\$0.10	\$0.10	\$0.10	\$0.10	\$0.10	\$0.10	\$0.10	\$0.10	\$0.10	\$0.10
*Canadian Building Trades		\$0.01	\$0.01	\$0.01	\$0.01	\$0.01	\$0.01	\$0.01	\$0.01	\$0.01	\$0.01
*Apprenticeship Training (after tax)		n/a	n/a	n/a	\$1.00	\$1.00	\$1.00	\$1.00	\$1.00	\$1.00	n/a
†Rehabilitation Plan		\$0.04	\$0.04	\$0.04	\$0.04	\$0.04	\$0.04	\$0.04	\$0.04	\$0.04	\$0.04
Total Employee Deductions		\$1.950	\$1.950	\$1.950	\$2.710	\$2.710	\$2.710	\$2.710	\$2.710	\$2.710	\$0.870
Total Hourly Remittance	ST	\$10.790	\$10.790	\$10.790	\$11.000	\$11.000	\$11.000	\$11.000	\$11.000	\$11.000	\$1.610
	1.5X OT	\$15.795	\$15.795	\$15.795	\$16.110	\$16.110	\$16.110	\$16.110	\$16.110	\$16.110	\$2.025
	2X OT	\$20.800	\$20.800	\$20.800	\$21.220	\$21.220	\$21.220	\$21.220	\$21.220	\$21.220	\$2.440

^{*} Employer contributions and employee deductions which are calculated on the basis of "hours earned".

[†] Employer contributions and employee deductions which are calculated on the basis of "hours worked".

CEMENT MASONS LOCAL 919 STANDARD ICI AGREEMENT EMPLOYER CONTRIBUTIONS AND EMPLOYEE DEDUCTIONS

SCHEDULE C2.3 INDUSTRIAL

Schedule "C2.3" shall apply to industrial projects located outside the Lower Mainland/Fraser Valley

"Outside" Lower Mainland/Fraser Valley								Effe	ective April	28, 2024
Employer Contributions:	FP	LH	CJP	6	5	4	3	2	1	PA
*Cement Masons' Welfare Trust Fund	\$2.60	\$2.60	\$2.60	\$2.60	\$2.60	\$2.60	\$2.60	\$2.60	\$2.60	n/a
*Union Pension Plan	\$5.50	\$5.50	\$5.50	\$4.95	\$4.95	\$4.95	\$4.95	\$4.95	\$4.95	n/a
†Apprenticeship and Trade Promotion	\$0.50	\$0.50	\$0.50	\$0.50	\$0.50	\$0.50	\$0.50	\$0.50	\$0.50	\$0.50
†Contract Administration Fund	\$0.13	\$0.13	\$0.13	\$0.13	\$0.13	\$0.13	\$0.13	\$0.13	\$0.13	\$0.13
†Rehabilitation Plan	\$0.04	\$0.04	\$0.04	\$0.04	\$0.04	\$0.04	\$0.04	\$0.04	\$0.04	\$0.04
†JA Plan	\$0.01	\$0.01	\$0.01	\$0.01	\$0.01	\$0.01	\$0.01	\$0.01	\$0.01	\$0.01
†BCBCBTU	\$0.05	\$0.05	\$0.05	\$0.05	\$0.05	\$0.05	\$0.05	\$0.05	\$0.05	\$0.05
†D&A Society	\$0.01	\$0.01	\$0.01	\$0.01	\$0.01	\$0.01	\$0.01	\$0.01	\$0.01	\$0.01
Total Employer Contributions	\$8.840	\$8.840	\$8.840	\$8.290	\$8.290	\$8.290	\$8.290	\$8.290	\$8.290	\$0.740
Employee Deductions:										
*Field Dues (Local + International)	\$1.77	\$1.77	\$1.77	\$1.53	\$1.53	\$1.53	\$1.53	\$1.53	\$1.53	\$0.69
*BC Building Trades	\$0.10	\$0.10	\$0.10	\$0.10	\$0.10	\$0.10	\$0.10	\$0.10	\$0.10	\$0.10
*Canadian Building Trades	\$0.01	\$0.01	\$0.01	\$0.01	\$0.01	\$0.01	\$0.01	\$0.01	\$0.01	\$0.01
*Apprenticeship Training (after tax)	n/a	n/a	n/a	\$1.00	\$1.00	\$1.00	\$1.00	\$1.00	\$1.00	n/a
†Rehabilitation Plan	\$0.04	\$0.04	\$0.04	\$0.04	\$0.04	\$0.04	\$0.04	\$0.04	\$0.04	\$0.04
Total Employee Deductions	\$1.920	\$1.920	\$1.920	\$2.680	\$2.680	\$2.680	\$2.680	\$2.680	\$2.680	\$0.840
Total Hourly Remittance ST	\$10.760	\$10.760	\$10.760	\$10.970	\$10.970	\$10.970	\$10.970	\$10.970	\$10.970	\$1.580
1.5X O	f \$15.750	\$15.750	\$15.750	\$16.065	\$16.065	\$16.065	\$16.065	\$16.065	\$16.065	\$1.980
2X OT	\$20.740	\$20.740	\$20.740	\$21.160	\$21.160	\$21.160	\$21.160	\$21.160	\$21.160	\$2.380

^{*} Employer contributions and employee deductions which are calculated on the basis of "hours earned".

[†] Employer contributions and employee deductions which are calculated on the basis of "hours worked".

CEMENT MASONS LOCAL 919 STANDARD ICI AGREEMENT EMPLOYER CONTRIBUTIONS AND EMPLOYEE DEDUCTIONS

SCHEDULE D1.3 COMMERCIAL/INSTITUTIONAL

Schedule "D1.3" shall apply to commercial/institutional projects located inside the Lower Mainland/Fraser Valley

"Inside" Lower Mainland/Fraser Valley								Effe	ective Apri	1 28, 2024
*Employer Contributions:	FP	LH	CJP	6	5	4	3	2	1	PA
Cement Masons' Welfare Trust Fund	\$2.60	\$2.60	\$2.60	\$2.60	\$2.60	\$2.60	\$2.60	\$2.60	\$2.60	n/a
Union Pension Plan	\$5.00	\$5.00	\$5.00	\$3.50	\$3.50	\$3.50	\$3.50	\$3.50	\$3.50	n/a
Apprenticeship and Trade Promotion	\$0.50	\$0.50	\$0.50	\$0.50	\$0.50	\$0.50	\$0.50	\$0.50	\$0.50	\$0.50
Contract Administration Fund	\$0.13	\$0.13	\$0.13	\$0.13	\$0.13	\$0.13	\$0.13	\$0.13	\$0.13	\$0.13
Rehabilitation Plan	\$0.04	\$0.04	\$0.04	\$0.04	\$0.04	\$0.04	\$0.04	\$0.04	\$0.04	\$0.04
JA Plan	\$0.01	\$0.01	\$0.01	\$0.01	\$0.01	\$0.01	\$0.01	\$0.01	\$0.01	\$0.01
BCBCBTU	\$0.05	\$0.05	\$0.05	\$0.05	\$0.05	\$0.05	\$0.05	\$0.05	\$0.05	\$0.05
D&A Society	\$0.01	\$0.01	\$0.01	\$0.01	\$0.01	\$0.01	\$0.01	\$0.01	\$0.01	\$0.01
Total Employer Contributions	\$8.340	\$8.340	\$8.340	\$6.840	\$6.840	\$6.840	\$6.840	\$6.840	\$6.840	\$0.740
*Employee Deductions:										
Field Dues (Local + International)	\$1.50	\$1.50	\$1.50	\$1.26	\$1.26	\$1.26	\$1.26	\$1.26	\$1.26	\$0.57
BC Building Trades	\$0.10	\$0.10	\$0.10	\$0.10	\$0.10	\$0.10	\$0.10	\$0.10	\$0.10	\$0.10
Canadian Building Trades	\$0.01	\$0.01	\$0.01	\$0.01	\$0.01	\$0.01	\$0.01	\$0.01	\$0.01	\$0.01
Apprenticeship Training (after tax)	n/a	n/a	n/a	\$1.00	\$1.00	\$1.00	\$1.00	\$1.00	\$1.00	n/a
Rehabilitation Plan	\$0.04	\$0.04	\$0.04	\$0.04	\$0.04	\$0.04	\$0.04	\$0.04	\$0.04	\$0.04
Total Employee Deductions	\$1.650	\$1.650	\$1.650	\$2.410	\$2.410	\$2.410	\$2.410	\$2.410	\$2.410	\$0.720
Total Hourly Remittance	\$9.990	\$9.990	\$9.990	\$9.250	\$9.250	\$9.250	\$9.250	\$9.250	\$9.250	\$1.460

^{*} All Employer contributions and employee deductions are calculated on the basis of "hours worked".

Cement Masons Standard	ICI Agreement
------------------------	----------------------

CEMENT MASONS LOCAL 919 STANDARD ICI AGREEMENT EMPLOYER CONTRIBUTIONS AND EMPLOYEE DEDUCTIONS

SCHEDULE D2.3 COMMERCIAL/INSTITUTIONAL

Schedule "D2.3" shall apply to commercial/institutional projects located outside the Lower Mainland/Fraser Valley

"Outside" Lower Mainland/Fraser Valley								Effe	ective Apri	1 28, 2024
*Employer Contributions:	FP	LH	CJP	6	5	4	3	2	1	PA
Cement Masons' Welfare Trust Fund	\$2.60	\$2.60	\$2.60	\$2.60	\$2.60	\$2.60	\$2.60	\$2.60	\$2.60	n/a
Union Pension Plan	\$5.00	\$5.00	\$5.00	\$3.50	\$3.50	\$3.50	\$3.50	\$3.50	\$3.50	n/a
Apprenticeship and Trade Promotion	\$0.50	\$0.50	\$0.50	\$0.50	\$0.50	\$0.50	\$0.50	\$0.50	\$0.50	\$0.50
Contract Administration Fund	\$0.13	\$0.13	\$0.13	\$0.13	\$0.13	\$0.13	\$0.13	\$0.13	\$0.13	\$0.13
Rehabilitation Plan	\$0.04	\$0.04	\$0.04	\$0.04	\$0.04	\$0.04	\$0.04	\$0.04	\$0.04	\$0.04
JA Plan	\$0.01	\$0.01	\$0.01	\$0.01	\$0.01	\$0.01	\$0.01	\$0.01	\$0.01	\$0.01
BCBCBTU	\$0.05	\$0.05	\$0.05	\$0.05	\$0.05	\$0.05	\$0.05	\$0.05	\$0.05	\$0.05
D&A Society	\$0.01	\$0.01	\$0.01	\$0.01	\$0.01	\$0.01	\$0.01	\$0.01	\$0.01	\$0.01
Total Employer Contributions	\$8.340	\$8.340	\$8.340	\$6.840	\$6.840	\$6.840	\$6.840	\$6.840	\$6.840	\$0.740
*Employee Deductions:										
Field Dues (Local + International)	\$1.44	\$1.44	\$1.44	\$1.23	\$1.23	\$1.23	\$1.23	\$1.23	\$1.23	\$0.57
BC Building Trades	\$0.10	\$0.10	\$0.10	\$0.10	\$0.10	\$0.10	\$0.10	\$0.10	\$0.10	\$0.10
Canadian Building Trades	\$0.01	\$0.01	\$0.01	\$0.01	\$0.01	\$0.01	\$0.01	\$0.01	\$0.01	\$0.01
Apprenticeship Training (after tax)	n/a	n/a	n/a	\$1.00	\$1.00	\$1.00	\$1.00	\$1.00	\$1.00	n/a
Rehabilitation Plan	\$0.04	\$0.04	\$0.04	\$0.04	\$0.04	\$0.04	\$0.04	\$0.04	\$0.04	\$0.04
Total Employee Deductions	\$1.590	\$1.590	\$1.590	\$2.380	\$2.380	\$2.380	\$2.380	\$2.380	\$2.380	\$0.720
Total Hourly Remittance	\$9.930	\$9.930	\$9.930	\$9.220	\$9.220	\$9.220	\$9.220	\$9.220	\$9.220	\$1.460

^{*} All Employer contributions and employee deductions are calculated on the basis of "hours worked".



SCHEDULE "A3.3" CARPENTERS

ALTERNATE INDUSTRIAL WAGE SCHEDULE - INSIDE LOWER MAINLAND/FRASER VALLEY MINIMUM STRAIGHT TIME HOURLY WAGE RATES AND BREAKDOWN OF MONETARY PACKAGE

Schedule "A3.3" shall apply to all Industrial Projects located inside the Lower Mainland/Fraser Valley which are governed by Article 3.101(b) of the Agreement.

Alternate Industrial Schedule - "Inside" Lower Mainland/Fraser Valley

									Emp	loyer Co	ontribut	ions				
Employee Classifications	%	Base Rate	Metro Travel	Sub Total	VP/SHP (12%)	CMAW Benefits	CMAW Target Pension	CMAW Admin Fund	CMAW Training Fund	CEA	CAF	Rehab Plan	JA Plan	BCBCBTU Fund	D&A Society	Total Package
Journeyperson																
> General Foreperson (GF)	125%	\$48.84	\$0.90	\$49.74	\$5.97	\$2.90	\$4.34	\$0.40	\$0.40	\$0.10	\$0.13	\$0.04	\$0.01	\$0.05	\$0.01	\$64.09
> Foreman (FM)	115%	\$44.93	\$0.90	\$45.83	\$5.50	\$2.90	\$4.34	\$0.40	\$0.40	\$0.10	\$0.13	\$0.04	\$0.01	\$0.05	\$0.01	\$59.71
Certified Journeyperson (CJP)	100%	\$39.07	\$0.90	\$39.97	\$4.80	\$2.90	\$4.34	\$0.40	\$0.40	\$0.10	\$0.13	\$0.04	\$0.01	\$0.05	\$0.01	\$53.15
Apprentice Carpenter																
> 4 th Term (4 th)	90%	\$35.16	\$0.90	\$36.06	\$4.33	\$2.90	\$3.26	\$0.40	\$0.40	\$0.10	\$0.13	\$0.04	\$0.01	\$0.05	\$0.01	\$47.69
> 3 rd Term (3 rd)	80%	\$31.26	\$0.90	\$32.16	\$3.86	\$2.90	\$3.26	\$0.40	\$0.40	\$0.10	\$0.13	\$0.04	\$0.01	\$0.05	\$0.01	\$43.32
> 2 nd Term (2 nd)	65%	\$25.40	\$0.90	\$26.30	\$3.16	\$2.90	\$2.39	\$0.40	\$0.40	\$0.10	\$0.13	\$0.04	\$0.01	\$0.05	\$0.01	\$35.89
> 1 st Term (1 st)	55%	\$21.49	\$0.90	\$22.39	\$2.69	\$2.90	\$2.39	\$0.40	\$0.40	\$0.10	\$0.13	\$0.04	\$0.01	\$0.05	\$0.01	\$31.51
Unticketed Carpenter	90%	\$35.16	\$0.90	\$36.06	\$4.33	\$2.90	\$3.26	\$0.40	\$0.40	\$0.10	\$0.13	\$0.04	\$0.01	\$0.05	\$0.01	\$47.69
Material Handler/ Pre-Apprentice ¹	45%	TBD		TBD		\$2.90	n/a	\$0.40	\$0.40	\$0.10	\$0.13	\$0.04	\$0.01	\$0.05	\$0.01	TBD

^{1.} Base rate for Material Handler/Pre-Apprentice equal to greater of 45% of Journeyperson rate or BC Minimum Wage.

SCHEDULE "B3.3"

CARPENTERS

ALTERNATE INDUSTRIAL WAGE SCHEDULE - INSIDE LOWER MAINLAND/FRASER VALLEY EMPLOYER CONTRIBUTIONS AND EMPLOYEE DEDUCTIONS

Schedule "B3.3" shall apply to all Industrial Projects located inside the Lower Mainland/Fraser Valley which are governed by Article 3.101(b) of the Agreement.

Alternate Industrial Schedule - "Inside" Lower Mainland/Fraser Valley

					Emplo	yee Classifi	ications			
						Apprentice	Carpenters	>>>	Unticketed	
* Employer Contributions:		GF	FM	CJP	4th	3rd	2nd	1st	Carpenter	MH/PA
CMAW Benefits	\$	\$2.90	\$2.90	\$2.90	\$2.90	\$2.90	\$2.90	\$2.90	\$2.90	\$2.90
CMAW Target Pension Plan	\$	\$4.34	\$4.34	\$4.34	\$3.26	\$3.26	\$2.39	\$2.39	\$3.26	n/a
CMAW Administration Fund	\$	\$0.40	\$0.40	\$0.40	\$0.40	\$0.40	\$0.40	\$0.40	\$0.40	\$0.40
CMAW Training Fund	\$	\$0.40	\$0.40	\$0.40	\$0.40	\$0.40	\$0.40	\$0.40	\$0.40	\$0.40
Carpentry Employers Association (CEA)	\$	\$0.10	\$0.10	\$0.10	\$0.10	\$0.10	\$0.10	\$0.10	\$0.10	\$0.10
Contract Administration Fund (CAF)	\$	\$0.13	\$0.13	\$0.13	\$0.13	\$0.13	\$0.13	\$0.13	\$0.13	\$0.13
Rehabilitation Plan	\$	\$0.04	\$0.04	\$0.04	\$0.04	\$0.04	\$0.04	\$0.04	\$0.04	\$0.04
JA Plan	\$	\$0.01	\$0.01	\$0.01	\$0.01	\$0.01	\$0.01	\$0.01	\$0.01	\$0.01
BCBCBTU Fund	\$	\$0.05	\$0.05	\$0.05	\$0.05	\$0.05	\$0.05	\$0.05	\$0.05	\$0.05
D&A Society	\$	\$0.01	\$0.01	\$0.01	\$0.01	\$0.01	\$0.01	\$0.01	\$0.01	\$0.01
Total Employer Cont	ributions \$	\$8.38	\$8.38	\$8.38	\$7.30	\$7.30	\$6.43	\$6.43	\$7.30	\$4.04
* Employee Deductions:										
Field Dues	\$	\$0.89	\$0.89	\$0.89	\$0.89	\$0.89	\$0.89	\$0.89	\$0.89	\$0.89
Rehabilitation Plan	\$	\$0.04	\$0.04	\$0.04	\$0.04	\$0.04	\$0.04	\$0.04	\$0.04	\$0.04
CMAW Local Check Off	\$	\$0.25	\$0.25	\$0.25	\$0.25	\$0.25	\$0.25	\$0.25	\$0.25	\$0.25
Total Employee De	eductions \$	\$1.18	\$1.18	\$1.18	\$1.18	\$1.18	\$1.18	\$1.18	\$1.18	\$1.18
Total Hourly Remittance to CWF ST	\$	\$9.31	\$9.31	\$9.31	\$8.23	\$8.23	\$7.36	\$7.36	\$8.23	\$4.97
1.5	SX OT \$:	13.38	\$13.38	\$13.38	\$11.76	\$11.76	\$10.45	\$10.45	\$11.76	\$6.87
2X	OT \$:	17.44	\$17.44	\$17.44	\$15.28	\$15.28	\$13.54	\$13.54	\$15.28	\$8.76
Total Hourly Remittance to Local 1995 ST	\$	\$0.25	\$0.25	\$0.25	\$0.25	\$0.25	\$0.25	\$0.25	\$0.25	\$0.25
1.5	SX OT \$	\$0.38	\$0.38	\$0.38	\$0.38	\$0.38	\$0.38	\$0.38	\$0.38	\$0.38
2X	OT \$	\$0.50	\$0.50	\$0.50	\$0.50	\$0.50	\$0.50	\$0.50	\$0.50	\$0.50

^{*} All Employer Contributions other than CMAW Benefits and CMAW Target Pension Plan calculated based on "Hours Worked" CMAW Benefits, CMAW Target Pension Plan, Field Dues and CMAW Local Check Off calculated based on "Hours Earned" Rehabilitation Plan Employee Deduction calculated based on "Hours Worked"

SCHEDULE "C3.3"
SCAFFOLDERS

ALTERNATE INDUSTRIAL WAGE SCHEDULE - INSIDE LOWER MAINLAND/FRASER VALLEY MINIMUM STRAIGHT TIME HOURLY WAGE RATES AND BREAKDOWN OF MONETARY PACKAGE

Schedule "C3.3" shall apply to all Industrial Projects located inside the Lower Mainland/Fraser Valley which are governed by Article 3.101(b) of the Agreement and the Scaffold Addendum.

Alternate Industrial Schedule - "Inside" Lower Mainland/Fraser Valley

									Emp	loyer Co	ontribut	ions				
Employee Classifications	%	Base Rate	Metro Travel	Sub Total	VP/SHP (12%)	CMAW Benefits	CMAW Target Pension	CMAW Admin Fund	CMAW Training Fund	CEA	CAF	Rehab Plan	JA Plan	BCBCBTU Fund	D&A Society	Total Package
Journeyperson																
> General Foreperson (GF)	125%	\$48.84	\$0.90	\$49.74	\$5.97	\$2.90	\$4.34	\$0.40	\$0.40	\$0.10	\$0.13	\$0.04	\$0.01	\$0.05	\$0.01	\$64.09
> Foreman (FM)	115%	\$44.93	\$0.90	\$45.83	\$5.50	\$2.90	\$4.34	\$0.40	\$0.40	\$0.10	\$0.13	\$0.04	\$0.01	\$0.05	\$0.01	\$59.71
> Certified Journeyperson (CJP)	100%	\$39.07	\$0.90	\$39.97	\$4.80	\$2.90	\$4.34	\$0.40	\$0.40	\$0.10	\$0.13	\$0.04	\$0.01	\$0.05	\$0.01	\$53.15
Apprentice Carpenter																
> 3 rd Term (3 rd)	80%	\$31.26	\$0.90	\$32.16	\$3.86	\$2.90	\$3.26	\$0.40	\$0.40	\$0.10	\$0.13	\$0.04	\$0.01	\$0.05	\$0.01	\$43.32
> 2 nd Term (2 nd)	65%	\$25.40	\$0.90	\$26.30	\$3.16	\$2.90	\$2.39	\$0.40	\$0.40	\$0.10	\$0.13	\$0.04	\$0.01	\$0.05	\$0.01	\$35.89
> 1 st Term (1 st)	55%	\$21.49	\$0.90	\$22.39	\$2.69	\$2.90	\$2.39	\$0.40	\$0.40	\$0.10	\$0.13	\$0.04	\$0.01	\$0.05	\$0.01	\$31.51
Unticketed Scaffolder ¹	90%	\$35.16	\$0.90	\$36.06	\$4.33	\$2.90	\$3.26	\$0.40	\$0.40	\$0.10	\$0.13	\$0.04	\$0.01	\$0.05	\$0.01	\$47.69
Material Handler/ Pre-Apprentice ²	45%	TBD		TBD		\$2.90	n/a	\$0.40	\$0.40	\$0.10	\$0.13	\$0.04	\$0.01	\$0.05	\$0.01	TBD

^{1.} An Unticketed Scaffolder is a Scaffolder with 8,000 provable hours of experience in the trade who has not either competed the Apprenticeship program described in the Scaffold Addendum or successfully challenged the associated testing.

^{2.} Base rate for Material Handler/Pre-Apprentice equal to greater of 45% of Journeyperson rate or BC Minimum Wage.

SCHEDULE "D3.3"

SCAFFOLDERS

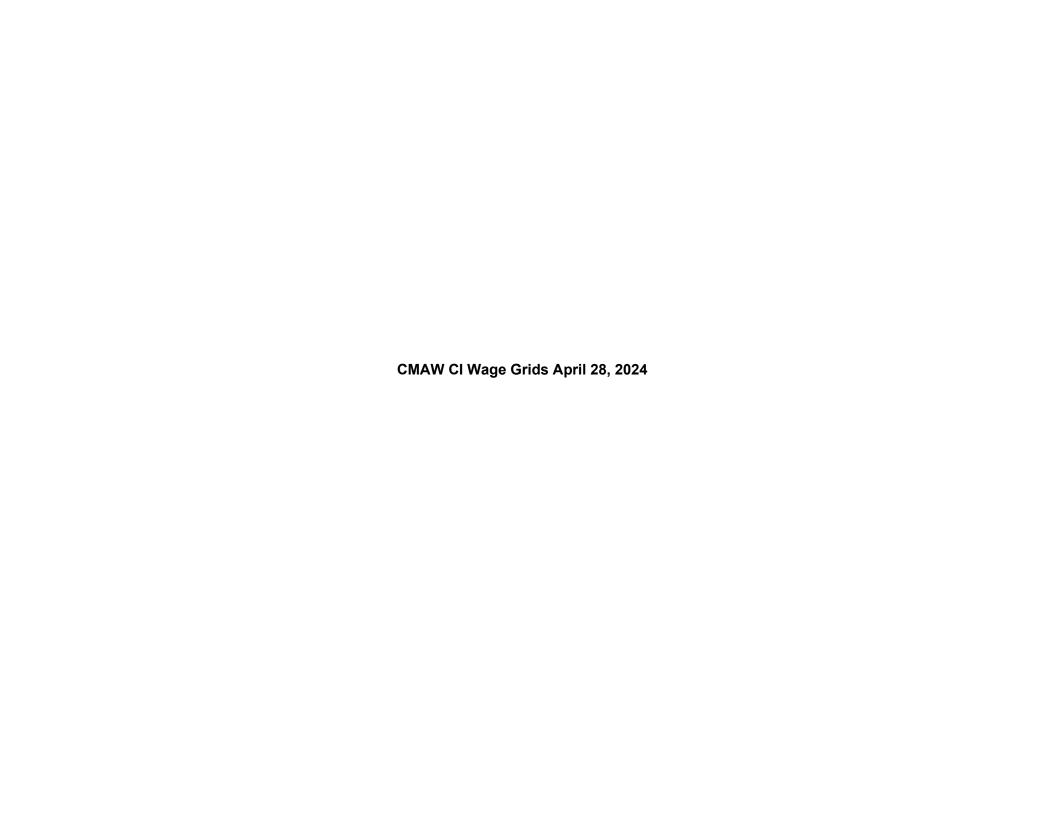
ALTERNATE INDUSTRIAL WAGE SCHEDULE - INSIDE LOWER MAINLAND/FRASER VALLEY EMPLOYER CONTRIBUTIONS AND EMPLOYEE DEDUCTIONS

Schedule "D3.3" shall apply to all Industrial Projects located inside the Lower Mainland/Fraser Valley which are governed by Article 3.101(b) of the Agreement and the Scaffold Addendum.

Alternate Industrial Schedule - "Inside" Lower Mainland/Fraser Valley

					Employee C	lassification	s		
	_				<<< Appr	entice Carpe	nters >>>	Unticketed	
* Employer Contributions:		GF	FM	CJP	3rd	2nd	1st	Scaffolder	MH/PA
CMAW Benefits		\$2.90	\$2.90	\$2.90	\$2.90	\$2.90	\$2.90	\$2.90	\$2.90
CMAW Target Pension Plan		\$4.34	\$4.34	\$4.34	\$3.26	\$2.39	\$2.39	\$3.26	n/a
CMAW Administration Fund		\$0.40	\$0.40	\$0.40	\$0.40	\$0.40	\$0.40	\$0.40	\$0.40
CMAW Training Fund		\$0.40	\$0.40	\$0.40	\$0.40	\$0.40	\$0.40	\$0.40	\$0.40
Carpentry Employers Association (CEA)		\$0.10	\$0.10	\$0.10	\$0.10	\$0.10	\$0.10	\$0.10	\$0.10
Contract Administration Fund (CAF)		\$0.13	\$0.13	\$0.13	\$0.13	\$0.13	\$0.13	\$0.13	\$0.13
Rehabilitation Plan		\$0.04	\$0.04	\$0.04	\$0.04	\$0.04	\$0.04	\$0.04	\$0.04
JA Plan		\$0.01	\$0.01	\$0.01	\$0.01	\$0.01	\$0.01	\$0.01	\$0.01
BCBCBTU Fund		\$0.05	\$0.05	\$0.05	\$0.05	\$0.05	\$0.05	\$0.05	\$0.05
D&A Society		\$0.01	\$0.01	\$0.01	\$0.01	\$0.01	\$0.01	\$0.01	\$0.01
Total Employe	er Contributions	\$8.38	\$8.38	\$8.38	\$7.30	\$6.43	\$6.43	\$7.30	\$4.04
* Employee Deductions:									
Field Dues		\$0.89	\$0.89	\$0.89	\$0.89	\$0.89	\$0.89	\$0.89	\$0.89
Rehabilitation Plan		\$0.04	\$0.04	\$0.04	\$0.04	\$0.04	\$0.04	\$0.04	\$0.04
CMAW Local Check Off		\$0.25	\$0.25	\$0.25	\$0.25	\$0.25	\$0.25	\$0.25	\$0.25
Total Emplo	yee Deductions	\$1.18	\$1.18	\$1.18	\$1.18	\$1.18	\$1.18	\$1.18	\$1.18
Total Hourly Remittance to CWF	ST	\$9.31	\$9.31	\$9.31	\$8.23	\$7.36	\$7.36	\$8.23	\$4.97
	1.5X OT	\$13.38	\$13.38	\$13.38	\$11.76	\$10.45	\$10.45	\$11.76	\$6.87
	2X OT	\$17.44	\$17.44	\$17.44	\$15.28	\$13.54	\$13.54	\$15.28	\$8.76
Total Hourly Remittance to Local 1995	ST	\$0.25	\$0.25	\$0.25	\$0.25	\$0.25	\$0.25	\$0.25	\$0.25
•	1.5X OT	\$0.38	\$0.38	\$0.38	\$0.38	\$0.38	\$0.38	\$0.38	\$0.38
	2X OT	\$0.50	\$0.50	\$0.50	\$0.50	\$0.50	\$0.50	\$0.50	\$0.50
	2X U I	ŞU.50	ŞU.50	ŞU.50	ŞU.5U	ŞU.50	\$0.50	ŞU.5U	\$0.50

^{*} All Employer Contributions other than CMAW Benefits and CMAW Target Pension Plan calculated based on "Hours Worked" CMAW Benefits, CMAW Target Pension Plan, Field Dues and CMAW Local Check Off calculated based on "Hours Earned" Rehabilitation Plan Employee Deduction calculated based on "Hours Worked"



SCHEDULE "A1.3"

CARPENTERS

INSIDE LOWER MAINLAND/FRASER VALLEY

MINIMUM STRAIGHT TIME HOURLY WAGE RATES AND BREAKDOWN OF MONETARY PACKAGE

Schedule "A1.3" shall apply to all Commercial/Institutional projects which are located inside the Lower Mainland/Fraser Valley.

"Inside" Lower Mainland/Fraser Valley

									Emp	oloyer Co	ontribut	ions				
Employee Classifications	%	Base Rate	Metro Travel	Sub Total	VP/SHP (12%)	CMAW Benefits	CMAW Target Pension	CMAW Admin Fund	CMAW Training Fund	CEA	CAF	Rehab Plan	JA Plan	BCBCBTU Fund	D&A Society	Total Package
Journeyperson																
> General Foreperson (GF)	125%	\$46.51	\$0.90	\$47.41	\$5.69	\$2.90	\$4.34	\$0.30	\$0.40	\$0.10	\$0.13	\$0.04	\$0.01	\$0.05	\$0.01	\$61.38
> Foreman (FM)	115%	\$42.79	\$0.90	\$43.69	\$5.24	\$2.90	\$4.34	\$0.30	\$0.40	\$0.10	\$0.13	\$0.04	\$0.01	\$0.05	\$0.01	\$57.21
> Certified Journeyperson (CJP)	100%	\$37.21	\$0.90	\$38.11	\$4.57	\$2.90	\$4.34	\$0.30	\$0.40	\$0.10	\$0.13	\$0.04	\$0.01	\$0.05	\$0.01	\$50.96
Apprentice Carpenter																
> 4 th Term (4 th)	90%	\$33.49	\$0.90	\$34.39	\$4.13	\$2.90	\$3.26	\$0.30	\$0.40	\$0.10	\$0.13	\$0.04	\$0.01	\$0.05	\$0.01	\$45.72
> 3 rd Term (3 rd)	80%	\$29.77	\$0.90	\$30.67	\$3.68	\$2.90	\$3.26	\$0.30	\$0.40	\$0.10	\$0.13	\$0.04	\$0.01	\$0.05	\$0.01	\$41.55
> 2 nd Term (2 nd)	65%	\$24.19	\$0.90	\$25.09	\$3.01	\$2.90	\$2.39	\$0.30	\$0.40	\$0.10	\$0.13	\$0.04	\$0.01	\$0.05	\$0.01	\$34.43
> 1 st Term (1 st)	55%	\$20.47	\$0.90	\$21.37	\$2.56	\$2.90	\$2.39	\$0.30	\$0.40	\$0.10	\$0.13	\$0.04	\$0.01	\$0.05	\$0.01	\$30.26
Unticketed Carpenter	90%	\$33.49	\$0.90	\$34.39	\$4.13	\$2.90	\$3.26	\$0.30	\$0.40	\$0.10	\$0.13	\$0.04	\$0.01	\$0.05	\$0.01	\$45.72
Material Handler/ Pre-Apprentice ¹	45%	TBD		TBD		\$2.90	n/a	\$0.30	\$0.40	\$0.10	\$0.13	\$0.04	\$0.01	\$0.05	\$0.01	TBD

^{1.} Base rate for Material Handler/Pre-Apprentice equal to greater of 45% of Journeyperson rate or BC Minimum Wage.

SCHEDULE "A2.3"
CARPENTERS

OUTSIDE LOWER MAINLAND/FRASER VALLEY

MINIMUM STRAIGHT TIME HOURLY WAGE RATES AND BREAKDOWN OF MONETARY PACKAGE

Schedule "A2.3" shall apply to all Commercial/Institutional projects which are located outside the Lower Mainland/Fraser Valley.

"Outside" Lower Mainland/Fraser Valley

									Emp	oloyer Co	ontribut	ions				
Employee Classifications	%	Base Rate	Metro Travel	Sub Total	VP/SHP (12%)	CMAW Benefits	CMAW Target Pension	CMAW Admin Fund	CMAW Training Fund	CEA	CAF	Rehab Plan	JA Plan	BCBCBTU Fund	D&A Society	Total Package
Journeyperson																
> General Foreperson (GF)	125%	\$46.51	n/a	\$46.51	\$5.58	\$2.90	\$4.34	\$0.30	\$0.40	\$0.10	\$0.13	\$0.04	\$0.01	\$0.05	\$0.01	\$60.37
> Foreman (FM)	115%	\$42.79	n/a	\$42.79	\$5.13	\$2.90	\$4.34	\$0.30	\$0.40	\$0.10	\$0.13	\$0.04	\$0.01	\$0.05	\$0.01	\$56.20
> Certified Journeyperson (CJP)	100%	\$37.21	n/a	\$37.21	\$4.47	\$2.90	\$4.34	\$0.30	\$0.40	\$0.10	\$0.13	\$0.04	\$0.01	\$0.05	\$0.01	\$49.96
Apprentice Carpenter																
> 4 th Term (4 th)	90%	\$33.49	n/a	\$33.49	\$4.02	\$2.90	\$3.26	\$0.30	\$0.40	\$0.10	\$0.13	\$0.04	\$0.01	\$0.05	\$0.01	\$44.71
> 3 rd Term (3 rd)	80%	\$29.77	n/a	\$29.77	\$3.57	\$2.90	\$3.26	\$0.30	\$0.40	\$0.10	\$0.13	\$0.04	\$0.01	\$0.05	\$0.01	\$40.54
> 2 nd Term (2 nd)	65%	\$24.19	n/a	\$24.19	\$2.90	\$2.90	\$2.39	\$0.30	\$0.40	\$0.10	\$0.13	\$0.04	\$0.01	\$0.05	\$0.01	\$33.42
> 1 st Term (1 st)	55%	\$20.47	n/a	\$20.47	\$2.46	\$2.90	\$2.39	\$0.30	\$0.40	\$0.10	\$0.13	\$0.04	\$0.01	\$0.05	\$0.01	\$29.26
Unticketed Carpenter	90%	\$33.49	n/a	\$33.49	\$4.02	\$2.90	\$3.26	\$0.30	\$0.40	\$0.10	\$0.13	\$0.04	\$0.01	\$0.05	\$0.01	\$44.71
Material Handler/ Pre-Apprentice ¹	45%	TBD		TBD		\$2.90	n/a	\$0.30	\$0.40	\$0.10	\$0.13	\$0.04	\$0.01	\$0.05	\$0.01	TBD

^{1.} Base rate for Material Handler/Pre-Apprentice equal to greater of 45% of Journeyperson rate or BC Minimum Wage.

SCHEDULE "B1.3"

CARPENTERS

INSIDE LOWER MAINLAND/FRASER VALLEY EMPLOYER CONTRIBUTIONS AND EMPLOYEE DEDUCTIONS

Schedule "B1.3" shall apply to all Commercial/Institutional projects which are located inside the Lower Mainland/Fraser Valley.

"Inside" Lower Mainland/Fraser Valley Effective April 28, 2024

					Emplo	yee Classif	ications			
	_				<<<	Apprentice	Carpenters	>>>	Unticketed	
* Employer Contributions:		GF	FM	CJP	4th	3rd	2nd	1st	Carpenter	MH/PA
CMAW Benefits		\$2.90	\$2.90	\$2.90	\$2.90	\$2.90	\$2.90	\$2.90	\$2.90	\$2.90
CMAW Target Pension Plan		\$4.34	\$4.34	\$4.34	\$3.26	\$3.26	\$2.39	\$2.39	\$3.26	n/a
CMAW Administration Fund		\$0.30	\$0.30	\$0.30	\$0.30	\$0.30	\$0.30	\$0.30	\$0.30	\$0.30
CMAW Training Fund		\$0.40	\$0.40	\$0.40	\$0.40	\$0.40	\$0.40	\$0.40	\$0.40	\$0.40
Carpentry Employers Association (CEA)		\$0.10	\$0.10	\$0.10	\$0.10	\$0.10	\$0.10	\$0.10	\$0.10	\$0.10
Contract Administration Fund (CAF)		\$0.13	\$0.13	\$0.13	\$0.13	\$0.13	\$0.13	\$0.13	\$0.13	\$0.13
Rehabilitation Plan		\$0.04	\$0.04	\$0.04	\$0.04	\$0.04	\$0.04	\$0.04	\$0.04	\$0.04
JA Plan		\$0.01	\$0.01	\$0.01	\$0.01	\$0.01	\$0.01	\$0.01	\$0.01	\$0.01
BCBCBTU Fund		\$0.05	\$0.05	\$0.05	\$0.05	\$0.05	\$0.05	\$0.05	\$0.05	\$0.05
D&A Society		\$0.01	\$0.01	\$0.01	\$0.01	\$0.01	\$0.01	\$0.01	\$0.01	\$0.01
Total Empl	oyer Contributions	\$8.28	\$8.28	\$8.28	\$7.20	\$7.20	\$6.33	\$6.33	\$7.20	\$3.94
* Employee Deductions:										
Field Dues		\$0.89	\$0.89	\$0.89	\$0.89	\$0.89	\$0.89	\$0.89	\$0.89	\$0.89
Rehabilitation Plan		\$0.04	\$0.04	\$0.04	\$0.04	\$0.04	\$0.04	\$0.04	\$0.04	\$0.04
CMAW Local Check Off		\$0.25	\$0.25	\$0.25	\$0.25	\$0.25	\$0.25	\$0.25	\$0.25	\$0.25
Total Em	ployee Deductions	\$1.18	\$1.18	\$1.18	\$1.18	\$1.18	\$1.18	\$1.18	\$1.18	\$1.18
Total Hourly Remittance to CWF	ST	\$9.21	\$9.21	\$9.21	\$8.13	\$8.13	\$7.26	\$7.26	\$8.13	\$4.87
rotal flourly Remittance to CWI	1.5X OT	\$9.21	\$9.21	\$9.21	\$8.13	\$8.13	\$7.26	\$7.26 \$7.26	\$8.13	\$4.87
	2X OT	\$9.21	\$9.21 \$9.21	\$9.21 \$9.21	\$8.13	\$8.13	\$7.26 \$7.26	\$7.26 \$7.26	\$8.13	\$4.87 \$4.87
	27.01	33.21	35.21	35.21	30.13	30.13	\$7.20	\$7.20	30.13	34.07
Total Hourly Remittance to Local 1995	ST	\$0.25	\$0.25	\$0.25	\$0.25	\$0.25	\$0.25	\$0.25	\$0.25	\$0.25
<u>-</u>	1.5X OT	\$0.25	\$0.25	\$0.25	\$0.25	\$0.25	\$0.25	\$0.25	\$0.25	\$0.25
	2X OT	\$0.25	\$0.25	\$0.25	\$0.25	\$0.25	\$0.25	\$0.25	\$0.25	\$0.25
				•					-	•

^{*} All Employer contributions and employee deductions shall be calculated on the basis of "Hours Worked"

SCHEDULE "B2.3"

CARPENTERS

OUTSIDE LOWER MAINLAND/FRASER VALLEY EMPLOYER CONTRIBUTIONS AND EMPLOYEE DEDUCTIONS

Schedule "B2.3" shall apply to all Commercial/Institutional projects which are located outside the Lower Mainland/Fraser Valley.

"Outside" Lower Mainland/Fraser Valley									Effective Apr	il 28, 2024
					Emplo	yee Classif	ications			
	-				<<<	Apprentice	Carpenters	; >>>	Unticketed	
* Employer Contributions:		GF	FM	CJP	4th	3rd	2nd	1st	Carpenter	MH/PA
CMAW Benefits		\$2.90	\$2.90	\$2.90	\$2.90	\$2.90	\$2.90	\$2.90	\$2.90	\$2.90
CMAW Target Pension Plan		\$4.34	\$4.34	\$4.34	\$3.26	\$3.26	\$2.39	\$2.39	\$3.26	n/a
CMAW Administration Fund		\$0.30	\$0.30	\$0.30	\$0.30	\$0.30	\$0.30	\$0.30	\$0.30	\$0.30
CMAW Training Fund		\$0.40	\$0.40	\$0.40	\$0.40	\$0.40	\$0.40	\$0.40	\$0.40	\$0.40
Carpentry Employers Association (CEA)		\$0.10	\$0.10	\$0.10	\$0.10	\$0.10	\$0.10	\$0.10	\$0.10	\$0.10
Contract Administration Fund (CAF)		\$0.13	\$0.13	\$0.13	\$0.13	\$0.13	\$0.13	\$0.13	\$0.13	\$0.13
Rehabilitation Plan		\$0.04	\$0.04	\$0.04	\$0.04	\$0.04	\$0.04	\$0.04	\$0.04	\$0.04
JA Plan		\$0.01	\$0.01	\$0.01	\$0.01	\$0.01	\$0.01	\$0.01	\$0.01	\$0.01
BCBCBTU Fund		\$0.05	\$0.05	\$0.05	\$0.05	\$0.05	\$0.05	\$0.05	\$0.05	\$0.05
D&A Society		\$0.01	\$0.01	\$0.01	\$0.01	\$0.01	\$0.01	\$0.01	\$0.01	\$0.01
Total Employe	er Contributions	\$8.28	\$8.28	\$8.28	\$7.20	\$7.20	\$6.33	\$6.33	\$7.20	\$3.94
* Employee Deductions:										
Field Dues		\$0.89	\$0.89	\$0.89	\$0.89	\$0.89	\$0.89	\$0.89	\$0.89	\$0.89
Rehabilitation Plan		\$0.04	\$0.04	\$0.04	\$0.04	\$0.04	\$0.04	\$0.04	\$0.04	\$0.04
CMAW Local Check Off					Refe	er to Article	4.702			
Total Emplo	yee Deductions	\$0.93	\$0.93	\$0.93	\$0.93	\$0.93	\$0.93	\$0.93	\$0.93	\$0.93
Total Hourly Remittance to CWF	ST	\$9.21	\$9.21	\$9.21	\$8.13	\$8.13	\$7.26	\$7.26	\$8.13	\$4.87
	1.5X OT	\$9.21	\$9.21	\$9.21	\$8.13	\$8.13	\$7.26	\$7.26	\$8.13	\$4.87
	2X OT	\$9.21	\$9.21	\$9.21	\$8.13	\$8.13	\$7.26	\$7.26	\$8.13	\$4.87
Total Hauriy Domittanea to Other Lassia	ST				Pofe	er to Article	4 702			
Total Hourly Remittance to Other Locals	1.5X OT					er to Article er to Article				
						er to Article er to Article				
	2X OT				Keie	a to Article	4.702			

^{*} All Employer contributions and employee deductions shall be calculated on the basis of "Hours Worked"

SCHEDULE "C1.3"
SCAFFOLDERS

INSIDE LOWER MAINLAND/FRASER VALLEY

MINIMUM STRAIGHT TIME HOURLY WAGE RATES AND BREAKDOWN OF MONETARY PACKAGE

Schedule "C1.3" shall apply to all Commercial/Institutional projects governed by the Scaffold Addendum which are located inside the Lower Mainland/Fraser Valley.

"Inside" Lower Mainland/Fraser Valley Effective April 28, 2024

									Emp	loyer Co	ontribut	ions				
Employee Classifications	%	Base Rate	Metro Travel	Sub Total	VP/SHP (12%)	CMAW Benefits	CMAW Target Pension	CMAW Admin Fund	CMAW Training Fund	CEA	CAF	Rehab Plan	JA Plan	BCBCBTU Fund	D&A Society	Total Package
Journeyperson																
> General Foreperson (GF)	125%	\$46.51	\$0.90	\$47.41	\$5.69	\$2.90	\$4.34	\$0.30	\$0.40	\$0.10	\$0.13	\$0.04	\$0.01	\$0.05	\$0.01	\$61.38
> Foreman (FM)	115%	\$42.79	\$0.90	\$43.69	\$5.24	\$2.90	\$4.34	\$0.30	\$0.40	\$0.10	\$0.13	\$0.04	\$0.01	\$0.05	\$0.01	\$57.21
> Certified Journeyperson (CJP)	100%	\$37.21	\$0.90	\$38.11	\$4.57	\$2.90	\$4.34	\$0.30	\$0.40	\$0.10	\$0.13	\$0.04	\$0.01	\$0.05	\$0.01	\$50.96
Apprentice Scaffolder																
> 3 rd Term (3 rd)	80%	\$29.77	\$0.90	\$30.67	\$3.68	\$2.90	\$3.26	\$0.30	\$0.40	\$0.10	\$0.13	\$0.04	\$0.01	\$0.05	\$0.01	\$41.55
> 2 nd Term (2 nd)	65%	\$24.19	\$0.90	\$25.09	\$3.01	\$2.90	\$2.39	\$0.30	\$0.40	\$0.10	\$0.13	\$0.04	\$0.01	\$0.05	\$0.01	\$34.43
> 1 st Term (1 st)	55%	\$20.47	\$0.90	\$21.37	\$2.56	\$2.90	\$2.39	\$0.30	\$0.40	\$0.10	\$0.13	\$0.04	\$0.01	\$0.05	\$0.01	\$30.26
Unticketed Scaffolder ¹	90%	\$33.49	\$0.90	\$34.39	\$4.13	\$2.90	\$3.26	\$0.30	\$0.40	\$0.10	\$0.13	\$0.04	\$0.01	\$0.05	\$0.01	\$45.72
Material Handler/ Pre-Apprentice ²	45%	TBD		TBD		\$2.90	n/a	\$0.30	\$0.40	\$0.10	\$0.13	\$0.04	\$0.01	\$0.05	\$0.01	TBD

^{1.} An Unticketed Scaffolder is a Scaffolder with 8,000 provable hours of experience in the trade who has not either completed the Apprenticeship program described in the Scaffold Addendum or successfully challenged the associated testing.

^{2.} Base rate for Material Handler/Pre-Apprentice equal to greater of 45% of Journeyperson rate or BC Minimum Wage.

SCHEDULE "C2.3"
SCAFFOLDERS

OUTSIDE LOWER MAINLAND/FRASER VALLEY
MINIMUM STRAIGHT TIME HOURLY WAGE RATES AND BREAKDOWN OF MONETARY PACKAGE

Schedule "C2.3" shall apply to all Commercial/Institutional projects governed by the Scaffold Addendum which are located outside the Lower Mainland/Fraser Valley.

"Outside" Lower Mainland/Fraser Valley Effective April 28, 2024

									Emp	loyer Co	ontribut	ions				
Employee Classifications	%	Base Rate	Metro Travel	Sub Total	VP/SHP (12%)	CMAW Benefits	CMAW Target Pension	CMAW Admin Fund	CMAW Training Fund	CEA	CAF	Rehab Plan	JA Plan	BCBCBTU Fund	D&A Society	Total Package
Journeyperson																
> General Foreperson (GF)	125%	\$46.51	n/a	\$46.51	\$5.58	\$2.90	\$4.34	\$0.30	\$0.40	\$0.10	\$0.13	\$0.04	\$0.01	\$0.05	\$0.01	\$60.37
> Foreman (FM)	115%	\$42.79	n/a	\$42.79	\$5.13	\$2.90	\$4.34	\$0.30	\$0.40	\$0.10	\$0.13	\$0.04	\$0.01	\$0.05	\$0.01	\$56.20
> Certified Journeyperson (CJP)	100%	\$37.21	n/a	\$37.21	\$4.47	\$2.90	\$4.34	\$0.30	\$0.40	\$0.10	\$0.13	\$0.04	\$0.01	\$0.05	\$0.01	\$49.96
Apprentice Scaffolder																
> 3 rd Term (3 rd)	80%	\$29.77	n/a	\$29.77	\$3.57	\$2.90	\$3.26	\$0.30	\$0.40	\$0.10	\$0.13	\$0.04	\$0.01	\$0.05	\$0.01	\$40.54
> 2 nd Term (2 nd)	65%	\$24.19	n/a	\$24.19	\$2.90	\$2.90	\$2.39	\$0.30	\$0.40	\$0.10	\$0.13	\$0.04	\$0.01	\$0.05	\$0.01	\$33.42
> 1 st Term (1 st)	55%	\$20.47	n/a	\$20.47	\$2.46	\$2.90	\$2.39	\$0.30	\$0.40	\$0.10	\$0.13	\$0.04	\$0.01	\$0.05	\$0.01	\$29.26
Unticketed Scaffolder ¹	90%	\$33.49	n/a	\$33.49	\$4.02	\$2.90	\$3.26	\$0.30	\$0.40	\$0.10	\$0.13	\$0.04	\$0.01	\$0.05	\$0.01	\$44.71
Material Handler/ Pre-Apprentice ²	45%	TBD		TBD		\$2.90	n/a	\$0.30	\$0.40	\$0.10	\$0.13	\$0.04	\$0.01	\$0.05	\$0.01	TBD

^{1.} An Unticketed Scaffolder is a Scaffolder with 8,000 provable hours of experience in the trade who has not either completed the Apprenticeship program described in the Scaffold Addendum or successfully challenged the associated testing.

^{2.} Base rate for Material Handler/Pre-Apprentice equal to greater of 45% of Journeyperson rate or BC Minimum Wage.

SCHEDULE "D1.3"
SCAFFOLDERS

INSIDE LOWER MAINLAND/FRASER VALLEY EMPLOYER CONTRIBUTIONS AND EMPLOYEE DEDUCTIONS

Schedule "D1.3" shall apply to all Commercial/Institutional projects governed by the Scaffold Addendum which are located inside the Lower Mainland/Fraser Valley.

"Inside" Lower Mainland/Fraser Valley	Effective April 28, 2024

					Employee C	lassification	s		
	_				<<< Appr	entice Carpe	nters >>>	Unticketed	
* Employer Contributions:		GF	FM	CJP	3rd	2nd	1st	Scaffolder	MH/PA
CMAW Benefits		\$2.90	\$2.90	\$2.90	\$2.90	\$2.90	\$2.90	\$2.90	\$2.90
CMAW Target Pension Plan		\$4.34	\$4.34	\$4.34	\$3.26	\$2.39	\$2.39	\$3.26	n/a
CMAW Administration Fund		\$0.30	\$0.30	\$0.30	\$0.30	\$0.30	\$0.30	\$0.30	\$0.30
CMAW Training Fund		\$0.40	\$0.40	\$0.40	\$0.40	\$0.40	\$0.40	\$0.40	\$0.40
Carpentry Employers Association (CEA)		\$0.10	\$0.10	\$0.10	\$0.10	\$0.10	\$0.10	\$0.10	\$0.10
Contract Administration Fund (CAF)		\$0.13	\$0.13	\$0.13	\$0.13	\$0.13	\$0.13	\$0.13	\$0.13
Rehabilitation Plan		\$0.04	\$0.04	\$0.04	\$0.04	\$0.04	\$0.04	\$0.04	\$0.04
JA Plan		\$0.01	\$0.01	\$0.01	\$0.01	\$0.01	\$0.01	\$0.01	\$0.01
BCBCBTU Fund		\$0.05	\$0.05	\$0.05	\$0.05	\$0.05	\$0.05	\$0.05	\$0.05
D&A Society		\$0.01	\$0.01	\$0.01	\$0.01	\$0.01	\$0.01	\$0.01	\$0.01
Total Employe	er Contributions	\$8.28	\$8.28	\$8.28	\$7.20	\$6.33	\$6.33	\$7.20	\$3.94
* Employee Deductions:									
Field Dues		\$0.89	\$0.89	\$0.89	\$0.89	\$0.89	\$0.89	\$0.89	\$0.89
Rehabilitation Plan		\$0.04	\$0.04	\$0.04	\$0.04	\$0.04	\$0.04	\$0.04	\$0.04
CMAW Local Check Off		\$0.25	\$0.25	\$0.25	\$0.25	\$0.25	\$0.25	\$0.25	\$0.25
Total Emplo	yee Deductions	\$1.18	\$1.18	\$1.18	\$1.18	\$1.18	\$1.18	\$1.18	\$1.18
Total Hourly Remittance to CWF	ST	\$9.21	\$9.21	\$9.21	\$8.13	\$7.26	\$7.26	\$8.13	\$4.87
	1.5X OT	\$9.21	\$9.21	\$9.21	\$8.13	\$7.26	\$7.26	\$8.13	\$4.87
	2X OT	\$9.21	\$9.21	\$9.21	\$8.13	\$7.26	\$7.26	\$8.13	\$4.87
Total Hourly Remittance to Local 1995	ST	\$0.25	\$0.25	\$0.25	\$0.25	\$0.25	\$0.25	\$0.25	\$0.25
•	1.5X OT	\$0.25	\$0.25	\$0.25	\$0.25	\$0.25	\$0.25	\$0.25	\$0.25
	2X OT	\$0.25	\$0.25	\$0.25	\$0.25	\$0.25	\$0.25	\$0.25	\$0.25

^{*} All Employer contributions and employee deductions shall be calculated on the basis of "Hours Worked"

SCHEDULE "D2.3"
SCAFFOLDERS

OUTSIDE LOWER MAINLAND/FRASER VALLEY EMPLOYER CONTRIBUTIONS AND EMPLOYEE DEDUCTIONS

Schedule "D2.3" shall apply to all Commercial/Institutional projects governed by the Scaffold Addendum which are located outside the Lower Mainland/Fraser Valley.

"Outside" Lower Mainland/Fraser Valley	Effective April 28, 2024
--	--------------------------

		Employee Classifications										
	_				<<< Appr	entice Carpe	nters >>>	Unticketed				
* Employer Contributions:		GF	FM	CJP	3rd	2nd	1st	Scaffolder	MH/PA			
CMAW Benefits		\$2.90	\$2.90	\$2.90	\$2.90	\$2.90	\$2.90	\$2.90	\$2.90			
CMAW Target Pension Plan		\$4.34	\$4.34	\$4.34	\$3.26	\$2.39	\$2.39	\$3.26	n/a			
CMAW Administration Fund		\$0.30	\$0.30	\$0.30	\$0.30	\$0.30	\$0.30	\$0.30	\$0.30			
CMAW Training Fund		\$0.40	\$0.40	\$0.40	\$0.40	\$0.40	\$0.40	\$0.40	\$0.40			
Carpentry Employers Association (CEA)		\$0.10	\$0.10	\$0.10	\$0.10	\$0.10	\$0.10	\$0.10	\$0.10			
Contract Administration Fund (CAF)		\$0.13	\$0.13	\$0.13	\$0.13	\$0.13	\$0.13	\$0.13	\$0.13			
Rehabilitation Plan		\$0.04	\$0.04	\$0.04	\$0.04	\$0.04	\$0.04	\$0.04	\$0.04			
JA Plan		\$0.01	\$0.01	\$0.01	\$0.01	\$0.01	\$0.01	\$0.01	\$0.01			
BCBCBTU Fund		\$0.05	\$0.05	\$0.05	\$0.05	\$0.05	\$0.05	\$0.05	\$0.05			
D&A Society		\$0.01	\$0.01	\$0.01	\$0.01	\$0.01	\$0.01	\$0.01	\$0.01			
Total Employer C	Contributions	\$8.28	\$8.28	\$8.28	\$7.20	\$6.33	\$6.33	\$7.20	\$3.94			
* Employee Deductions:												
Field Dues		\$0.89	\$0.89	\$0.89	\$0.89	\$0.89	\$0.89	\$0.89	\$0.89			
Rehabilitation Plan		\$0.04	\$0.04	\$0.04	\$0.04	\$0.04	\$0.04	\$0.04	\$0.04			
CMAW Local Check Off					Refer to A	rticle 4.702						
Total Employe	e Deductions	\$0.93	\$0.93	\$0.93	\$0.93	\$0.93	\$0.93	\$0.93	\$0.93			
Total Hourly Remittance to CWF	ST	\$9.21	\$9.21	\$9.21	\$8.13	\$7.26	\$7.26	\$8.13	\$4.87			
	1.5X OT	\$9.21	\$9.21	\$9.21	\$8.13	\$7.26	\$7.26	\$8.13	\$4.87			
	2X OT	\$9.21	\$9.21	\$9.21	\$8.13	\$7.26	\$7.26	\$8.13	\$4.87			
Total Hourly Remittance to Other Locals	ST				Refer to A	rticle 4.702						
	1.5X OT				Refer to A	rticle 4.702						
	2X OT				Refer to A	rticle 4.702						

^{*} All Employer contributions and employee deductions shall be calculated on the basis of "Hours Worked"



SCHEDULE "A1.3"
CARPENTERS

INSIDE LOWER MAINLAND/FRASER VALLEY MINIMUM STRAIGHT TIME HOURLY WAGE RATES AND BREAKDOWN OF MONETARY PACKAGE

Schedule "A1.3" shall apply to all Industrial projects which are located inside the Lower Mainland/Fraser Valley.

"Inside" Lower Mainland/Fraser Valley

						Employer Contributions										
Employee Classifications	%	Base Rate	Metro Travel	Sub Total	VP/SHP (12%)	CMAW Benefits	CMAW Target Pension	CMAW Admin Fund	CMAW Training Fund	CEA	CAF	Rehab Plan	JA Plan	BCBCBTU Fund	D&A Society	Total Package
Journeyperson																
> General Foreperson (GF)	125%	\$58.80	\$0.90	\$59.70	\$7.16	\$2.90	\$4.34	\$0.40	\$0.40	\$0.10	\$0.13	\$0.04	\$0.01	\$0.05	\$0.01	\$75.24
> Foreperson (FP)	115%	\$54.10	\$0.90	\$55.00	\$6.60	\$2.90	\$4.34	\$0.40	\$0.40	\$0.10	\$0.13	\$0.04	\$0.01	\$0.05	\$0.01	\$69.98
> Certified Journeyperson (CJP)	100%	\$47.04	\$0.90	\$47.94	\$5.75	\$2.90	\$4.34	\$0.40	\$0.40	\$0.10	\$0.13	\$0.04	\$0.01	\$0.05	\$0.01	\$62.07
Apprentice Carpenter																
> 4 th Term (4 th)	90%	\$42.34	\$0.90	\$43.24	\$5.19	\$2.90	\$3.26	\$0.40	\$0.40	\$0.10	\$0.13	\$0.04	\$0.01	\$0.05	\$0.01	\$55.73
> 3 rd Term (3 rd)	80%	\$37.63	\$0.90	\$38.53	\$4.62	\$2.90	\$3.26	\$0.40	\$0.40	\$0.10	\$0.13	\$0.04	\$0.01	\$0.05	\$0.01	\$50.45
> 2 nd Term (2 nd)	65%	\$30.58	\$0.90	\$31.48	\$3.78	\$2.90	\$2.39	\$0.40	\$0.40	\$0.10	\$0.13	\$0.04	\$0.01	\$0.05	\$0.01	\$41.69
> 1 st Term (1 st)	55%	\$25.87	\$0.90	\$26.77	\$3.21	\$2.90	\$2.39	\$0.40	\$0.40	\$0.10	\$0.13	\$0.04	\$0.01	\$0.05	\$0.01	\$36.41
Unticketed Carpenter	90%	\$42.34	\$0.90	\$43.24	\$5.19	\$2.90	\$3.26	\$0.40	\$0.40	\$0.10	\$0.13	\$0.04	\$0.01	\$0.05	\$0.01	\$55.73
Material Handler/ Pre-Apprentice	45%	TBD		TBD		\$2.90	n/a	\$0.40	\$0.40	\$0.10	\$0.13	\$0.04	\$0.01	\$0.05	\$0.01	TBD

SCHEDULE "A2.3"
CARPENTERS

OUTSIDE LOWER MAINLAND/FRASER VALLEY MINIMUM STRAIGHT TIME HOURLY WAGE RATES AND BREAKDOWN OF MONETARY PACKAGE

Schedule "A2.3" shall apply to all Industrial projects which are located outside the Lower Mainland/Fraser Valley.

"Outside" Lower Mainland/Fraser Valley

						Employer Contributions										
Employee Classifications	%	Base Rate	Metro Travel	Sub Total	VP/SHP (12%)	CMAW Benefits	CMAW Target Pension	CMAW Admin Fund	CMAW Training Fund	CEA	CAF	Rehab Plan	JA Plan	BCBCBTU Fund	D&A Society	Total Package
Journeyperson																
> General Foreperson (GF)	125%	\$58.80	n/a	\$58.80	\$7.06	\$2.90	\$4.34	\$0.40	\$0.40	\$0.10	\$0.13	\$0.04	\$0.01	\$0.05	\$0.01	\$74.24
> Foreperson (FP)	115%	\$54.10	n/a	\$54.10	\$6.49	\$2.90	\$4.34	\$0.40	\$0.40	\$0.10	\$0.13	\$0.04	\$0.01	\$0.05	\$0.01	\$68.97
> Certified Journeyperson (CJP)	100%	\$47.04	n/a	\$47.04	\$5.64	\$2.90	\$4.34	\$0.40	\$0.40	\$0.10	\$0.13	\$0.04	\$0.01	\$0.05	\$0.01	\$61.06
Apprentice Carpenter																
> 4 th Term (4 th)	90%	\$42.34	n/a	\$42.34	\$5.08	\$2.90	\$3.26	\$0.40	\$0.40	\$0.10	\$0.13	\$0.04	\$0.01	\$0.05	\$0.01	\$54.72
> 3 rd Term (3 rd)	80%	\$37.63	n/a	\$37.63	\$4.52	\$2.90	\$3.26	\$0.40	\$0.40	\$0.10	\$0.13	\$0.04	\$0.01	\$0.05	\$0.01	\$49.45
> 2 nd Term (2 nd)	65%	\$30.58	n/a	\$30.58	\$3.67	\$2.90	\$2.39	\$0.40	\$0.40	\$0.10	\$0.13	\$0.04	\$0.01	\$0.05	\$0.01	\$40.68
> 1 st Term (1 st)	55%	\$25.87	n/a	\$25.87	\$3.10	\$2.90	\$2.39	\$0.40	\$0.40	\$0.10	\$0.13	\$0.04	\$0.01	\$0.05	\$0.01	\$35.40
Unticketed Carpenter	90%	\$42.34	n/a	\$42.34	\$5.08	\$2.90	\$3.26	\$0.40	\$0.40	\$0.10	\$0.13	\$0.04	\$0.01	\$0.05	\$0.01	\$54.72
Material Handler/ Pre-Apprentice	45%	TBD		TBD		\$2.90	n/a	\$0.40	\$0.40	\$0.10	\$0.13	\$0.04	\$0.01	\$0.05	\$0.01	TBD

SCHEDULE "B1.3"

CARPENTERS

INSIDE LOWER MAINLAND/FRASER VALLEY EMPLOYER CONTRIBUTIONS AND EMPLOYEE DEDUCTIONS

Schedule "B1.3" shall apply to all Industrial projects which are located inside the Lower Mainland/Fraser Valley.

"Inside" Lower Mainland/Fraser Valley Effective April 28, 2024

				Emplo	yee Classif	ications			
_				<<<	Apprentice Apprentice	Carpenters	>>>	Unticketed	
	GF	FP	CJP	4th	3rd	2nd	1st	Carpenter	MH/PA
	\$2.90	\$2.90	\$2.90	\$2.90	\$2.90	\$2.90	\$2.90	\$2.90	\$2.90
	\$4.34	\$4.34	\$4.34	\$3.26	\$3.26	\$2.39	\$2.39	\$3.26	n/a
	\$0.40	\$0.40	\$0.40	\$0.40	\$0.40	\$0.40	\$0.40	\$0.40	\$0.40
	\$0.40	\$0.40	\$0.40	\$0.40	\$0.40	\$0.40	\$0.40	\$0.40	\$0.40
	\$0.10	\$0.10	\$0.10	\$0.10	\$0.10	\$0.10	\$0.10	\$0.10	\$0.10
	\$0.13	\$0.13	\$0.13	\$0.13	\$0.13	\$0.13	\$0.13	\$0.13	\$0.13
	\$0.04	\$0.04	\$0.04	\$0.04	\$0.04	\$0.04	\$0.04	\$0.04	\$0.04
	\$0.01	\$0.01	\$0.01	\$0.01	\$0.01	\$0.01	\$0.01	\$0.01	\$0.01
	\$0.05	\$0.05	\$0.05	\$0.05	\$0.05	\$0.05	\$0.05	\$0.05	\$0.05
	\$0.01	\$0.01	\$0.01	\$0.01	\$0.01	\$0.01	\$0.01	\$0.01	\$0.01
Contributions	\$8.38	\$8.38	\$8.38	\$7.30	\$7.30	\$6.43	\$6.43	\$7.30	\$4.04
	\$0.89	\$0.89	\$0.89	\$0.89	\$0.89	\$0.89	\$0.89	\$0.89	\$0.89
	\$0.04	\$0.04	\$0.04	\$0.04	\$0.04	\$0.04	\$0.04	\$0.04	\$0.04
	\$0.25	\$0.25	\$0.25	\$0.25	\$0.25	\$0.25	\$0.25	\$0.25	\$0.25
e Deductions	\$1.18	\$1.18	\$1.18	\$1.18	\$1.18	\$1.18	\$1.18	\$1.18	\$1.18
ST	\$9.31	\$9.31	\$9.31	\$8.23	\$8.23	\$7.36	\$7.36	\$8.23	\$4.97
1.5X OT	\$13.38	\$13.38	\$13.38	\$11.76	\$11.76	\$10.45	\$10.45	\$11.76	\$6.87
2X OT	\$17.44	\$17.44	\$17.44	\$15.28	\$15.28	\$13.54	\$13.54	\$15.28	\$8.76
ST	\$0.25	\$0.25	\$0.25	\$0.25	\$0.25	\$0.25	\$0.25	\$0.25	\$0.25
1.5X OT	\$0.38	\$0.38	\$0.38	\$0.38	\$0.38	\$0.38	\$0.38	\$0.38	\$0.38
2X OT	\$0.50	\$0.50	\$0.50	\$0.50	\$0.50	\$0.50	\$0.50	\$0.50	\$0.50
	e Deductions ST 1.5X OT 2X OT ST 1.5X OT	\$2.90 \$4.34 \$0.40 \$0.40 \$0.10 \$0.13 \$0.04 \$0.01 \$0.05 \$0.01 \$0.05 \$0.01 \$0.05 \$1.18	\$2.90 \$2.90 \$4.34 \$4.34 \$0.40 \$0.40 \$0.40 \$0.40 \$0.10 \$0.10 \$0.13 \$0.13 \$0.04 \$0.04 \$0.01 \$0.01 \$0.05 \$0.05 \$0.01 \$0.01 \$0.05 \$0.05 \$0.04 \$0.04 \$0.01 \$0.01 \$0.05 \$0.05 \$0.01 \$0.01 \$0.05 \$0.05 \$0.01 \$0.01 \$0.01 \$0.01 \$0.01 \$0.01 \$0.025 \$0.025 \$0.025 \$0.25 \$0.025 \$0.25 \$1.18	\$2.90 \$2.90 \$2.90 \$2.90 \$4.34 \$4.34 \$4.34 \$0.40 \$0.40 \$0.40 \$0.40 \$0.40 \$0.10 \$0.10 \$0.10 \$0.13 \$0.13 \$0.13 \$0.04 \$0.04 \$0.04 \$0.01 \$0.01 \$0.01 \$0.01 \$0.05 \$0.05 \$0.05 \$0.05 \$0.05 \$0.01	GF FP CJP 4th \$2.90 \$2.90 \$2.90 \$2.90 \$4.34 \$4.34 \$4.34 \$3.26 \$0.40 \$0.40 \$0.40 \$0.40 \$0.10 \$0.10 \$0.10 \$0.10 \$0.13 \$0.13 \$0.13 \$0.13 \$0.04 \$0.04 \$0.04 \$0.04 \$0.01 \$0.01 \$0.01 \$0.01 \$0.05 \$0.05 \$0.05 \$0.05 \$0.01 \$0.01 \$0.01 \$0.01 \$0.01 \$0.01 \$0.01 \$0.025 \$0.25 \$0.25 \$1.5X OT \$13.38 \$13.38 \$13.38 \$11.76 \$2X OT \$17.44 \$17.44 \$17.44 \$15.28 \$T \$0.25 \$0.25 \$0.25 \$0.25 \$1.5X OT \$0.38 \$0.38 \$0.38 \$0.38	Contributions Contribution	\$2.90 \$2.90	Contributions Contribution	Contributions Contribution Contributions Contributions

^{*} All Employer Contributions other than CMAW Benefits and CMAW Target Pension Plan calculated based on "Hours Worked" CMAW Benefits, CMAW Target Pension Plan, Field Dues and CMAW Local Check Off calculated based on "Hours Earned" Rehabilitation Plan Employee Deduction calculated based in "Hours Worked"

SCHEDULE "B2.3"
CARPENTERS

OUTSIDE LOWER MAINLAND/FRASER VALLEY EMPLOYER CONTRIBUTIONS AND EMPLOYEE DEDUCTIONS

Schedule "B2.3" shall apply to all Industrial projects which are located outside the Lower Mainland/Fraser Valley.

							Effective Ap	ril 28, 2024			
			Emplo	oyee Classif	ications						
						5 >>>	Unticketed				
GF	FP	CJP	4th	3rd	2nd	1st	Carpenter	MH/PA			
\$2.90	\$2.90	\$2.90	\$2.90	\$2.90	\$2.90	\$2.90	\$2.90	\$2.90			
\$4.34	\$4.34	\$4.34	\$3.26	\$3.26	\$2.39	\$2.39	\$3.26	n/a			
\$0.40	\$0.40	\$0.40	\$0.40	\$0.40	\$0.40	\$0.40	\$0.40	\$0.40			
\$0.40	\$0.40	\$0.40	\$0.40	\$0.40	\$0.40	\$0.40	\$0.40	\$0.40			
\$0.10	\$0.10	\$0.10	\$0.10	\$0.10	\$0.10	\$0.10	\$0.10	\$0.10			
\$0.13	\$0.13	\$0.13	\$0.13	\$0.13	\$0.13	\$0.13	\$0.13	\$0.13			
\$0.04	\$0.04	\$0.04	\$0.04	\$0.04	\$0.04	\$0.04	\$0.04	\$0.04			
\$0.01	\$0.01	\$0.01	\$0.01	\$0.01	\$0.01	\$0.01	\$0.01	\$0.01			
\$0.05	\$0.05	\$0.05	\$0.05	\$0.05	\$0.05	\$0.05	\$0.05	\$0.05			
\$0.01	\$0.01	\$0.01	\$0.01	\$0.01	\$0.01	\$0.01	\$0.01	\$0.01			
ributions \$8.38	\$8.38	\$8.38	\$7.30	\$7.30	\$6.43	\$6.43	\$7.30	\$4.04			
\$0.89	\$0.89	\$0.89	\$0.89	\$0.89	\$0.89	\$0.89	\$0.89	\$0.89			
\$0.04	\$0.04	\$0.04	\$0.04	\$0.04	\$0.04	\$0.04	\$0.04	\$0.04			
			Refe	er to Article	4.702						
ductions \$0.93	\$0.93	\$0.93	\$0.93	\$0.93	\$0.93	\$0.93	\$0.93	\$0.93			
\$9.31	\$9.31	\$9.31	\$8.23	\$8.23	\$7.36	\$7.36	\$8.23	\$4.97			
X OT \$13.38	\$13.38	\$13.38	\$11.76	\$11.76	\$10.45	\$10.45	\$11.76	\$6.87			
OT \$17.44	\$17.44	\$17.44	\$15.28	\$15.28	\$13.54	\$13.54	\$15.28	\$8.76			
			Refe	er to Article	4.702						
х от											
ОТ											
	\$2.90 \$4.34 \$0.40 \$0.40 \$0.10 \$0.01 \$0.05 \$0.01 \$0.05 \$0.01 \$0.05 \$0.01 \$0.89 \$0.04 ductions \$0.93 \$13.38 \$17.44	\$2.90 \$2.90 \$4.34 \$4.34 \$0.40 \$0.40 \$0.40 \$0.40 \$0.10 \$0.10 \$0.13 \$0.13 \$0.04 \$0.04 \$0.01 \$0.01 \$0.05 \$0.05 \$0.01 \$0.01 \$0.01 \$0.01 \$0.02 \$0.03 \$0.04 \$0.04	\$2.90 \$2.90 \$2.90 \$2.90 \$4.34 \$4.34 \$4.34 \$4.34 \$4.34 \$0.40 \$0.40 \$0.40 \$0.40 \$0.40 \$0.10 \$0.10 \$0.10 \$0.13 \$0.13 \$0.13 \$0.04 \$0.04 \$0.04 \$0.04 \$0.01 \$0.01 \$0.01 \$0.01 \$0.01 \$0.05 \$0.05 \$0.05 \$0.05 \$0.01	GF FP CJP 4th \$2.90 \$2.90 \$2.90 \$2.90 \$4.34 \$4.34 \$4.34 \$3.26 \$0.40 \$0.40 \$0.40 \$0.40 \$0.10 \$0.10 \$0.10 \$0.10 \$0.13 \$0.13 \$0.13 \$0.13 \$0.04 \$0.04 \$0.04 \$0.04 \$0.01 \$0.01 \$0.01 \$0.01 \$0.05 \$0.05 \$0.05 \$0.01 \$0.01 \$0.01 \$0.01 \$0.01 \$0.01 \$0.01 \$0.02 \$0.03 \$0.03 \$0.04 \$0.04 \$0.04 \$0.05 \$0.05 \$0.05 \$0.00 \$0.0	Company Comp	GF	Section Sect	Section Sect			

^{*} All Employer Contributions other than CMAW Benefits and CMAW Target Pension Plan calculated based on "Hours Worked" CMAW Benefits, CMAW Target Pension Plan, Field Dues and CMAW Local Check Off calculated based on "Hours Earned" Rehabilitation Plan Employee Deduction calculated based in "Hours Worked"

SCHEDULE "C1.3"
SCAFFOLDERS

INSIDE LOWER MAINLAND/FRASER VALLEY

MINIMUM STRAIGHT TIME HOURLY WAGE RATES AND BREAKDOWN OF MONETARY PACKAGE

Schedule "C1.3" shall apply to all Industrial projects governed by the Scaffold Addendum which are located inside the Lower Mainland/Fraser Valley.

"Inside" Lower Mainland/Fra	aser Val	ley												Effec	tive Apri	l 28, 2024
									Emp	oloyer Co	ontribut	ions				
Employee Classifications	%	Base Rate	Metro Travel	Sub Total	VP/SHP (12%)	CMAW Benefits	CMAW Target Pension	CMAW Admin Fund	CMAW Training Fund	CEA	CAF	Rehab Plan	JA Plan	BCBCBTU Fund	D&A Society	Total Package
Journeyperson																
> General Foreperson (GF)	125%	\$58.80	\$0.90	\$59.70	\$7.16	\$2.90	\$4.34	\$0.40	\$0.40	\$0.10	\$0.13	\$0.04	\$0.01	\$0.05	\$0.01	\$75.24
> Foreperson (FP)	115%	\$54.10	\$0.90	\$55.00	\$6.60	\$2.90	\$4.34	\$0.40	\$0.40	\$0.10	\$0.13	\$0.04	\$0.01	\$0.05	\$0.01	\$69.98
> Certified Journeyperson (CJP)	100%	\$47.04	\$0.90	\$47.94	\$5.75	\$2.90	\$4.34	\$0.40	\$0.40	\$0.10	\$0.13	\$0.04	\$0.01	\$0.05	\$0.01	\$62.07
Apprentice Scaffolder																
> 3 rd Term (3 rd)	80%	\$37.63	\$0.90	\$38.53	\$4.62	\$2.90	\$3.26	\$0.40	\$0.40	\$0.10	\$0.13	\$0.04	\$0.01	\$0.05	\$0.01	\$50.45
> 2 nd Term (2 nd)	65%	\$30.58	\$0.90	\$31.48	\$3.78	\$2.90	\$2.39	\$0.40	\$0.40	\$0.10	\$0.13	\$0.04	\$0.01	\$0.05	\$0.01	\$41.69
> 1 st Term (1 st)	55%	\$25.87	\$0.90	\$26.77	\$3.21	\$2.90	\$2.39	\$0.40	\$0.40	\$0.10	\$0.13	\$0.04	\$0.01	\$0.05	\$0.01	\$36.41
Unticketed Scaffolder ¹	90%	\$42.34	\$0.90	\$43.24	\$5.19	\$2.90	\$3.26	\$0.40	\$0.40	\$0.10	\$0.13	\$0.04	\$0.01	\$0.05	\$0.01	\$55.73
Material Handler/ Pre-Apprentice	45%	TBD		TBD		\$2.90	n/a	\$0.40	\$0.40	\$0.10	\$0.13	\$0.04	\$0.01	\$0.05	\$0.01	TBD

^{1.} An Unticketed Scaffolder is a Scaffolder with 8,000 provable hours of experience in the trade who has not either completed the Apprenticeship program described in the Scaffold Addendum or successfully challenged the associated testing.

SCHEDULE "C2.3"
SCAFFOLDERS

OUTSIDE LOWER MAINLAND/FRASER VALLEY

MINIMUM STRAIGHT TIME HOURLY WAGE RATES AND BREAKDOWN OF MONETARY PACKAGE

Schedule "C2.3" shall apply to all Industrial projects governed by the Scaffold Addendum which are located outside the Lower Mainland/Fraser Valley.

"Outside" Lower Mainland/Fraser Valley	Effective April 28, 2024

						Employer Contributions										
Employee Classifications	%	Base Rate	Metro Travel	Sub Total	VP/SHP (12%)	CMAW Benefits	CMAW Target Pension	CMAW Admin Fund	CMAW Training Fund	CEA	CAF	Rehab Plan	JA Plan	BCBCBTU Fund	D&A Society	Total Package
Journeyperson																
> General Foreperson (GF)	125%	\$58.80	n/a	\$58.80	\$7.06	\$2.90	\$4.34	\$0.40	\$0.40	\$0.10	\$0.13	\$0.04	\$0.01	\$0.05	\$0.01	\$74.24
> Foreperson (FP)	115%	\$54.10	n/a	\$54.10	\$6.49	\$2.90	\$4.34	\$0.40	\$0.40	\$0.10	\$0.13	\$0.04	\$0.01	\$0.05	\$0.01	\$68.97
> Certified Journeyperson (CJP)	100%	\$47.04	n/a	\$47.04	\$5.64	\$2.90	\$4.34	\$0.40	\$0.40	\$0.10	\$0.13	\$0.04	\$0.01	\$0.05	\$0.01	\$61.06
Apprentice Scaffolder																
> 3 rd Term (3 rd)	80%	\$37.63	n/a	\$37.63	\$4.52	\$2.90	\$3.26	\$0.40	\$0.40	\$0.10	\$0.13	\$0.04	\$0.01	\$0.05	\$0.01	\$49.45
> 2 nd Term (2 nd)	65%	\$30.58	n/a	\$30.58	\$3.67	\$2.90	\$2.39	\$0.40	\$0.40	\$0.10	\$0.13	\$0.04	\$0.01	\$0.05	\$0.01	\$40.68
> 1 st Term (1 st)	55%	\$25.87	n/a	\$25.87	\$3.10	\$2.90	\$2.39	\$0.40	\$0.40	\$0.10	\$0.13	\$0.04	\$0.01	\$0.05	\$0.01	\$35.40
Unticketed Scaffolder ¹	90%	\$42.34	n/a	\$42.34	\$5.08	\$2.90	\$3.26	\$0.40	\$0.40	\$0.10	\$0.13	\$0.04	\$0.01	\$0.05	\$0.01	\$54.72
Material Handler/ Pre-Apprentice	45%	TBD		TBD		\$2.90	n/a	\$0.40	\$0.40	\$0.10	\$0.13	\$0.04	\$0.01	\$0.05	\$0.01	TBD

^{1.} An Unticketed Scaffolder is a Scaffolder with 8,000 provable hours of experience in the trade who has not either completed the Apprenticeship program described in the Scaffold Addendum or successfully challenged the associated testing.

SCHEDULE "D1.3"
SCAFFOLDERS

INSIDE LOWER MAINLAND/FRASER VALLEY EMPLOYER CONTRIBUTIONS AND EMPLOYEE DEDUCTIONS

Schedule "D1.3" shall apply to all Industrial projects governed by the Scaffold Addendum which are located inside the Lower Mainland/Fraser Valley.

"Inside" Lower Mainland/	aser Valley	Effective April 28, 2024

		Employee Classifications								
					<<< Appr	entice Scaffo	lders >>>	Unticketed		
* Employer Contributions:		GF	FP	CJP	3rd	2nd	1st	Scaffolder	MH/PA	
CMAW Benefits		\$2.90	\$2.90	\$2.90	\$2.90	\$2.90	\$2.90	\$2.90	\$2.90	
CMAW Target Pension Plan		\$4.34	\$4.34	\$4.34	\$3.26	\$2.39	\$2.39	\$3.26	n/a	
CMAW Administration Fund		\$0.40	\$0.40	\$0.40	\$0.40	\$0.40	\$0.40	\$0.40	\$0.40	
CMAW Training Fund		\$0.40	\$0.40	\$0.40	\$0.40	\$0.40	\$0.40	\$0.40	\$0.40	
Carpentry Employers Association (CEA)		\$0.10	\$0.10	\$0.10	\$0.10	\$0.10	\$0.10	\$0.10	\$0.10	
Contract Administration Fund (CAF)		\$0.13	\$0.13	\$0.13	\$0.13	\$0.13	\$0.13	\$0.13	\$0.13	
Rehabilitation Plan		\$0.04	\$0.04	\$0.04	\$0.04	\$0.04	\$0.04	\$0.04	\$0.04	
JA Plan		\$0.01	\$0.01	\$0.01	\$0.01	\$0.01	\$0.01	\$0.01	\$0.01	
BCBCBTU Fund		\$0.05	\$0.05	\$0.05	\$0.05	\$0.05	\$0.05	\$0.05	\$0.05	
D&A Society		\$0.01	\$0.01	\$0.01	\$0.01	\$0.01	\$0.01	\$0.01	\$0.01	
Total Employe	er Contributions	\$8.38	\$8.38	\$8.38	\$7.30	\$6.43	\$6.43	\$7.30	\$4.04	
* Employee Deductions:										
Field Dues		\$0.89	\$0.89	\$0.89	\$0.89	\$0.89	\$0.89	\$0.89	\$0.89	
Rehabilitation Plan		\$0.04	\$0.04	\$0.04	\$0.04	\$0.04	\$0.04	\$0.04	\$0.04	
CMAW Local Check Off		\$0.25	\$0.25	\$0.25	\$0.25	\$0.25	\$0.25	\$0.25	\$0.25	
Total Emplo	yee Deductions	\$1.18	\$1.18	\$1.18	\$1.18	\$1.18	\$1.18	\$1.18	\$1.18	
Total Hourly Remittance to CWF	ST	\$9.31	\$9.31	\$9.31	\$8.23	\$7.36	\$7.36	\$8.23	\$4.97	
	1.5X OT	\$13.38	\$13.38	\$13.38	\$11.76	\$10.45	\$10.45	\$11.76	\$6.87	
	2X OT	\$17.44	\$17.44	\$17.44	\$15.28	\$13.54	\$13.54	\$15.28	\$8.76	
Total Hourly Remittance to Local 1995	ST	\$0.25	\$0.25	\$0.25	\$0.25	\$0.25	\$0.25	\$0.25	\$0.25	
	1.5X OT	\$0.38	\$0.38	\$0.38	\$0.38	\$0.38	\$0.38	\$0.38	\$0.38	
	2X OT	\$0.50	\$0.50	\$0.50	\$0.50	\$0.50	\$0.50	\$0.50	\$0.50	

^{*} All Employer Contributions other than CMAW Benefits and CMAW Target Pension Plan calculated based on "Hours Worked" CMAW Benefits, CMAW Target Pension Plan, Field Dues and CMAW Local Check Off calculated based on "Hours Earned" Rehabilitation Plan Employee Deduction calculated based on "Hours Worked"

SCHEDULE "D2.2"
SCAFFOLDERS

OUTSIDE LOWER MAINLAND/FRASER VALLEY EMPLOYER CONTRIBUTIONS AND EMPLOYEE DEDUCTIONS

Schedule "D2.2" shall apply to all Industrial projects governed by the Scaffold Addendum which are located outside the Lower Mainland/Fraser Valley.

"Outside" Lower Mainland/Fraser Valley								Effective Ap	oril 28, 2024
					Employee (Classification	ıs		
					<<< Appr	entice Scaffo	olders >>>	Unticketed	
* Employer Contributions:		GF	FP	CJP	3rd	2nd	1st	Scaffolder	MH/PA
CMAW Benefits		\$2.90	\$2.90	\$2.90	\$2.90	\$2.90	\$2.90	\$2.90	\$2.90
CMAW Target Pension Plan		\$4.34	\$4.34	\$4.34	\$3.26	\$2.39	\$2.39	\$3.26	n/a
CMAW Administration Fund		\$0.40	\$0.40	\$0.40	\$0.40	\$0.40	\$0.40	\$0.40	\$0.40
CMAW Training Fund		\$0.40	\$0.40	\$0.40	\$0.40	\$0.40	\$0.40	\$0.40	\$0.40
Carpentry Employers Association (CEA)		\$0.10	\$0.10	\$0.10	\$0.10	\$0.10	\$0.10	\$0.10	\$0.10
Contract Administration Fund (CAF)		\$0.13	\$0.13	\$0.13	\$0.13	\$0.13	\$0.13	\$0.13	\$0.13
Rehabilitation Plan		\$0.04	\$0.04	\$0.04	\$0.04	\$0.04	\$0.04	\$0.04	\$0.04
JA Plan		\$0.01	\$0.01	\$0.01	\$0.01	\$0.01	\$0.01	\$0.01	\$0.01
BCBCBTU Fund		\$0.05	\$0.05	\$0.05	\$0.05	\$0.05	\$0.05	\$0.05	\$0.05
D&A Society		\$0.01	\$0.01	\$0.01	\$0.01	\$0.01	\$0.01	\$0.01	\$0.01
Total Employer Contributions		\$8.38	\$8.38	\$8.38	\$7.30	\$6.43	\$6.43	\$7.30	\$4.04
* Employee Deductions:									
Field Dues		\$0.89	\$0.89	\$0.89	\$0.89	\$0.89	\$0.89	\$0.89	\$0.89
Rehabilitation Plan		\$0.04	\$0.04	\$0.04	\$0.04	\$0.04	\$0.04	\$0.04	\$0.04
CMAW Local Check Off		Refer to Article 4.702							
Total Emplo	yee Deductions	\$0.93	\$0.93	\$0.93	\$0.93	\$0.93	\$0.93	\$0.93	\$0.93
Total Hourly Remittance to CWF	ST	\$9.31	\$9.31	\$9.31	\$8.23	\$7.36	\$7.36	\$8.23	\$4.97
	1.5X OT	\$13.38	\$13.38	\$13.38	\$11.76	\$10.45	\$10.45	\$11.76	\$6.87
	2X OT	\$17.44	\$17.44	\$17.44	\$15.28	\$13.54	\$13.54	\$15.28	\$8.76
Total Hourly Remittance to Other Locals ST 1.5X OT 2X OT		Refer to Article 4.702							
		Refer to Article 4.702							
					Refer to A	Article 4.702			

^{*} All Employer Contributions other than CMAW Benefits and CMAW Target Pension Plan calculated based on "Hours Worked" CMAW Benefits, CMAW Target Pension Plan, Field Dues and CMAW Local Check Off calculated based on "Hours Earned" Rehabilitation Plan Employee Deduction calculated based on "Hours Worked"



Crane Rental Agreement - <u>LNG Canada Project ONLY</u>

		29-Oct-23		28-Apr-24			
	\\/a===	Holiday Pay	Wages &	\\/a===	Holiday Pay	Wages &	
	Wages	(12%)	HP	Wages	(12%)	HP	
Group #1 - Crane Operato							
Under 20 Ton	\$55.41	\$6.65	\$62.06	\$57.48	\$6.90	\$64.38	
20 - 50 Ton	\$56.46	\$6.78	\$63.24	\$58.58	\$7.03	\$65.61	
51-99 Ton	\$57.04	\$6.84	\$63.88	\$59.18	\$7.10	\$66.28	
100-149 Ton	\$57.61	\$6.91	\$64.52	\$59.77	\$7.17	\$66.94	
150-199 Ton	\$58.21	\$6.99	\$65.20	\$60.39	\$7.25	\$67.64	
200-249 Ton	\$58.81	\$7.06	\$65.87	\$61.03	\$7.32	\$68.35	
250-299 Ton	\$59.34	\$7.12	\$66.46	\$61.57	\$7.39	\$68.96	
300-349 Ton	\$61.33	\$7.36	\$68.69	\$63.65	\$7.64	\$71.29	
350-399 Ton	\$63.32	\$7.60	\$70.92	\$65.72	\$7.89	\$73.61	
400-449 Ton	\$65.28	\$7.83	\$73.11	\$67.76	\$8.13	\$75.89	
450-499 Ton	\$67.26	\$8.07	\$75.33	\$69.81	\$8.38	\$78.19	
Group #2 - Crane Operato	r Rates - Hy	draulic					
Under 20 Ton	\$54.11	\$6.49	\$60.60	\$56.13	\$6.74	\$62.87	
20 - 50 Ton	\$55.18	\$6.62	\$61.80	\$57.25	\$6.87	\$64.12	
51-99 Ton	\$55.75	\$6.69	\$62.44	\$57.85	\$6.94	\$64.79	
100-149 Ton	\$56.35	\$6.76	\$63.11	\$58.46	\$7.02	\$65.48	
150-199 Ton	\$56.94	\$6.83	\$63.77	\$59.08	\$7.09	\$66.17	
200-249 Ton	\$57.93	\$6.95	\$64.88	\$60.10	\$7.21	\$67.31	
250-299 Ton	\$58.89	\$7.07	\$65.96	\$61.11	\$7.33	\$68.44	
300-349 Ton	\$60.85	\$7.30	\$68.15	\$63.15	\$7.58	\$70.73	
350-399 Ton	\$62.76	\$7.53	\$70.29	\$65.14	\$7.82	\$72.96	
400-449 Ton	\$64.72	\$7.77	\$72.49	\$67.18	\$8.06	\$75.24	
450-499 Ton	\$66.67	\$8.00	\$74.67	\$69.20	\$8.30	\$77.50	
Other Classifications							
Tower Cranes							
1. Over 10 Ton	\$55.47	\$6.66	\$62.13	\$57.56	\$6.91	\$64.47	
2. Under 10 Ton	\$54.91	\$6.59	\$61.50	\$56.97	\$6.84	\$63.81	
Tradesperson							
Welders, Electricians	\$54.88	\$6.59	\$61.47	\$56.93	\$6.83	\$63.76	
Mechanics	\$55.45	\$6.65	\$62.10	\$58.09	\$6.97	\$65.06	
Riggers	\$52.81	\$6.34	\$59.15	\$54.78	\$6.57	\$61.35	
Drivers	\$52.51	\$6.30	\$58.81	\$54.47	\$6.54	\$61.01	
Calf Frank Courses 184							
Self-Erect Cranes and Man	\$52.05	\$6.25	\$58.30	\$53.98	\$6.48	\$60.46	
and Material Hoists							
Other Rates							
Kangaroo 1500	\$55.47	\$6.66	\$62.13	\$57.56	\$6.91	\$64.47	
Kangaroo 750	\$54.91	\$6.59	\$61.50	\$56.97	\$6.84	\$63.81	
Derricks	\$52.81	\$6.34	\$59.15	\$54.78	\$6.57	\$61.35	
Yardman	\$47.75	\$5.73	\$53.48	\$49.52	\$5.94	\$55.46	

Schedule of Total Employer/Employee Contributions

	29-Oct-23	28-Apr-24
Employer Contributions		
Benefits Plan	\$2.85	\$2.90
Pension Plan	\$6.80	\$6.90
IUOETA Local 115 Training	\$0.85	\$0.85
Association	¢0.00	¢0.00
Tool Allowance Fund	\$0.06	\$0.06
Rehabilitation Fund	\$0.04	\$0.04
Jurisdictional Assignment Plan Fund	\$0.01	\$0.01
OE Advancement Fund	\$0.17	\$0.17
CLR Contract Administration Fund	\$0.13	\$0.13
Mobile Crane Owners Association Fund 1	n/a	n/a
BCBCBTU Fund	\$0.05	\$0.05
D&A Society	\$0.01	\$0.01
Total Employer		
Contributions	\$10.97	\$11.12
Employee Deductions		
Working Dues	\$1.03	\$1.07
BCBT Fund	\$0.07	\$0.07
Canadian Building Trades Fund	\$0.01	\$0.01
Coalition of BC Building Trades Fund	n/a	n/a
Rehabilitation Fund	\$0.04	\$0.04
Total Employee	Ć4 45	64.40
Deductions	\$1.15	\$1.19
Total Remittances		
Total Remittance ST	\$12.12	\$12.31
Total Remittance 1.5X	\$15.520	\$15.760
Total Remittance 2X	\$18.92	\$19.21

^{1.} Effective Oct 4, 2016 the Mobile Crane Owners Association Fund has been suspended.



Crane Rental Agreement

		29-Oct-23			28-Apr-24	28-Apr-24					
		Holiday Pay	Wages &		Holiday Pay	Wages &					
	Wages	(12%)	HP	Wages	(12%)	HP					
Group #1 - Crane Operato	r Rates - Co	nventional									
Under 20 Ton	\$49.47	\$5.94	\$55.41	\$51.32	\$6.16	\$57.48					
20 - 50 Ton	\$50.41	\$6.05	\$56.46	\$52.30	\$6.28	\$58.58					
51-99 Ton	\$50.93	\$6.11	\$57.04	\$52.84	\$6.34	\$59.18					
100-149 Ton	\$51.44	\$6.17	\$57.61	\$53.37	\$6.40	\$59.77					
150-199 Ton	\$51.97	\$6.24	\$58.21	\$53.92	\$6.47	\$60.39					
200-249 Ton	\$52.51	\$6.30	\$58.81	\$54.49	\$6.54	\$61.03					
250-299 Ton	\$52.98	\$6.36	\$59.34	\$54.97	\$6.60	\$61.57					
300-349 Ton	\$54.76	\$6.57	\$61.33	\$56.83	\$6.82	\$63.65					
350-399 Ton	\$56.54	\$6.78	\$63.32	\$58.68	\$7.04	\$65.72					
400-449 Ton	\$58.29	\$6.99	\$65.28	\$60.50	\$7.26	\$67.76					
450-499 Ton	\$60.05	\$7.21	\$67.26	\$62.33	\$7.48	\$69.81					
Group #2 - Crane Operato	r Rates - Hy	draulic									
Under 20 Ton	\$48.31	\$5.80	\$54.11	\$50.12	\$6.01	\$56.13					
20 - 50 Ton	\$49.27	\$5.91	\$55.18	\$51.12	\$6.13	\$57.25					
51-99 Ton	\$49.78	\$5.97	\$55.75	\$51.65	\$6.20	\$57.85					
100-149 Ton	\$50.31	\$6.04	\$56.35	\$52.20	\$6.26	\$58.46					
150-199 Ton	\$50.84	\$6.10	\$56.94	\$52.75	\$6.33	\$59.08					
200-249 Ton	\$51.72	\$6.21	\$57.93	\$53.66	\$6.44	\$60.10					
250-299 Ton	\$52.58	\$6.31	\$6.55	\$61.11							
300-349 Ton	\$54.33	\$6.52	\$60.85	\$6.77	\$63.15						
350-399 Ton	\$56.04	\$6.72	\$62.76	\$58.16	\$6.98	\$65.14					
400-449 Ton	\$57.79	\$6.93	\$64.72	\$59.98	\$7.20	\$67.18					
450-499 Ton	\$59.53	\$7.14	\$66.67	\$61.79	\$7.41	\$69.20					
Other Classifications											
Tower Cranes											
1. Over 10 Ton	\$49.53	\$5.94	\$55.47	\$51.39	\$6.17	\$57.56					
2. Under 10 Ton	\$49.03	\$5.88	\$54.91	\$50.87	\$6.10	\$56.97					
Tradesperson											
Welders, Electricians	\$49.00	\$5.88	\$54.88	\$50.83	\$6.10	\$56.93					
Mechanics	\$49.51	\$5.94	\$55.45	\$51.87	\$6.22	\$58.09					
Riggers	\$47.15	\$5.66	\$52.81	\$48.91	\$5.87	\$54.78					
Drivers	\$46.88	\$5.63	\$52.51	\$48.63	\$5.84	\$54.47					
Self-Erect Cranes and Man	\$46.47	\$5.58	\$52.05	\$48.20	\$5.78	\$53.98					
and Material Hoists											
Other Rates											
Kangaroo 1500	\$49.53	\$5.94	\$55.47	\$51.39	\$6.17	\$57.56					
Kangaroo 750	\$49.03	\$5.88	\$54.91	\$50.87	\$6.10	\$56.97					
Derricks	\$47.15	\$5.66	\$52.81	\$48.91	\$5.87	\$54.78					
Yardman	\$42.63	\$5.12	\$47.75	\$44.21	\$5.31	\$49.52					

Schedule of Total Employer/Employee Contributions

	29-Oct-23	28-Apr-24					
Employer Contributions							
Benefits Plan	\$2.85	\$2.90					
Pension Plan	\$6.80	\$6.90					
IUOETA Local 115 Training Association	\$0.85	\$0.85					
Tool Allowance Fund	\$0.06	\$0.06					
Rehabilitation Fund	\$0.04	\$0.04					
Jurisdictional Assignment Plan Fund	\$0.01	\$0.01					
OE Advancement Fund	\$0.17	\$0.17					
CLR Contract Administration Fund	\$0.13	\$0.13					
Mobile Crane Owners	/-	- 1-					
Association Fund ¹	n/a	n/a					
BCBCBTU Fund	\$0.05	\$0.05					
D&A Society	\$0.01	\$0.01					
Total Employer	\$10.97	\$11.12					
Contributions	\$10.97	\$11.12					
Employee Deductions							
Working Dues	\$1.03	\$1.07					
BCBT Fund	\$0.07	\$0.07					
Canadian Building Trades Fund	\$0.01	\$0.01					
Coalition of BC Building Trades Fund	n/a	n/a					
Rehabilitation Fund	\$0.04	\$0.04					
Total Employee	Ć1 1F	ć1 10					
Deductions	\$1.15	\$1.19					
Total Remittances							
Total Remittance ST	\$12.12	\$12.31					
Total Remittance 1.5X	\$15.52	\$15.76					
Total Remittance 2X	\$18.92	\$19.21					

^{1.} Effective Oct 4, 2016 the Mobile Crane Owners Association Fund has been suspended.



2023 - 2026 CULINARY AGREEMENT

		October	29, 2023		April 28, 2024						
Breakdown of Monetary Package	Minimum Straight Time Hourly Wage Rate	Vacation & Holiday Pay (12%)	Total Employer Contributions *	Total Monetary Package	Minimum Straight Time Hourly Wage Rate	Vacation & Holiday Pay (12%)	Total Employer Contributions *	Total Monetary Package			
Chef	\$45.07	\$5.41	\$6.89	\$57.37	\$46.88	\$5.63	\$6.89	\$59.40			
1st Cook	\$39.91	\$4.79	\$6.89	\$51.59	\$41.51	\$4.98	\$6.89	\$53.38			
2nd Cook	\$36.50	\$4.38	\$6.89	\$47.77	\$37.97	\$4.56	\$6.89	\$49.42			
3rd Cook	\$34.42	\$4.13	\$6.89	\$45.44	\$35.80	\$4.30	\$6.89	\$46.99			
Baker	\$39.91	\$4.79	\$6.89	\$51.59	\$41.51	\$4.98	\$6.89	\$53.38			
Baker's Helper	\$30.48	\$3.66	\$6.89	\$41.03	\$31.70	\$3.80	\$6.89	\$42.39			
Salad/Sandwich Person	\$30.97	\$3.72	\$6.89	\$41.58	\$32.21	\$3.87	\$6.89	\$42.97			
Head General Help	\$30.80	\$3.70	\$6.89	\$41.39	\$32.04	\$3.84	\$6.89	\$42.77			
General Help	\$30.46	\$3.66	\$6.89	\$41.01	\$31.68	\$3.80	\$6.89	\$42.37			
Mess Hall Attendant	\$30.46	\$3.66	\$6.89	\$41.01	\$31.68	\$3.80	\$6.89	\$42.37			
Dishwasher/Pots	\$30.46	\$3.66	\$6.89	\$41.01	\$31.68	\$3.80	\$6.89	\$42.37			
Head Camp Attendant	\$30.80	\$3.70	\$6.89	\$41.39	\$32.04	\$3.84	\$6.89	\$42.77			
Camp Attendant	\$29.96	\$3.60	\$6.89	\$40.45	\$31.16	\$3.74	\$6.89	\$41.79			
Janitor/Utility	\$30.46	\$3.66	\$6.89	\$41.01	\$31.68	\$3.80	\$6.89	\$42.37			
CA/Retail	\$30.80	\$3.70	\$6.89	\$41.39	\$32.04	\$3.84	\$6.89	\$42.77			

Employer Contributions		October 29, 2023	April 28, 2024
Health Plan Benefits	W	\$2.80	\$2.80
Pension Plan	W	\$3.85	\$3.85
Contract Administration Fund	W	\$0.13	\$0.13
JA Plan	W	\$0.01	\$0.01
BCBCBTU	W	\$0.05	\$0.05
D&A Society	W	\$0.01	\$0.01
Rehab Fund	W	\$0.04	\$0.04
* Total Employer Contributions - Straight	Time Hours	\$6.89	\$6.89
* Total Employer Contributions - 1.5X Ove	ertime Hours	\$6.89	\$6.89
* Total Employer Contributions - 2X Over	time Hours	\$6.89	\$6.89

2023 - 2026 CULINARY AGREEMENT

		October 29, 20	23	
Employee Deductions	Monthly Du	BCYT es	Rehabilitation Fund	
		W	W	
Chef	\$106.14	\$0.10	\$0.04	
1st Cook	\$95.82	\$0.10	\$0.04	
2nd Cook	\$89.00	\$0.10	\$0.04	
3rd Cook	\$84.84	\$0.10	\$0.04	
Baker	\$95.82	\$0.10	\$0.04	
Baker's Helper	\$76.96	\$0.10	\$0.04	
Salad/Sandwich Person	\$77.94	\$0.10	\$0.04	
Head General Help	\$77.60	\$0.10	\$0.04	
General Help	\$76.92	\$0.10	\$0.04	
Mess Hall Attendant	\$76.92	\$0.10	\$0.04	
Dishwasher/Pots	\$76.92	\$0.10	\$0.04	
Head Camp Attendant	\$77.60	\$0.10	\$0.04	
Camp Attendant	\$75.92	\$0.10	\$0.04	
Janitor/Utility	\$76.92	\$0.10	\$0.04	
CA/Retail	\$77.60	\$0.10	\$0.04	
Monthly Dues	Vary	by classification -	see above	

Employer	Contributions and	Employee Deal	uctions marked v	vv paid	a/deducted based on nours worked	

April 28, 2024												
Monthly Dues	BCYT	Rehabilitation Fund										
	W	W										
\$109.76	\$0.10	\$0.04										
\$99.02	\$0.10	\$0.04										
\$91.94	\$0.10	\$0.04										
\$87.60	\$0.10	\$0.04										
\$99.02	\$0.10	\$0.04										
\$79.40	\$0.10	\$0.04										
\$80.42	\$0.10	\$0.04										
\$80.08	\$0.10	\$0.04										
\$79.36	\$0.10	\$0.04										
\$79.36	\$0.10	\$0.04										
\$79.36	\$0.10	\$0.04										
\$80.08	\$0.10	\$0.04										
\$78.32	\$0.10	\$0.04										
\$79.36	\$0.10	\$0.04										
\$80.08	\$0.10	\$0.04										
Vary by	classification -	see above										



SCHEDULE "A1.3"

MINIMUM STRAIGHT TIME HOURLY WAGE RATES AND BREAKDOWN OF MONETARY PACKAGE COMMERCIAL/INSTITUTIONAL - "INSIDE" LOWER MAINLAND/FRASER VALLEY

Schedule "A1.3" shall apply to all commercial and institutional which are located inside the Lower Mainland/Fraser Valley.

"Inside" Lower Mainland/Fraser Valley

				Employer Contributions									
Employee Classifications:	%	Base Rate	VP/SHP 10%	Benefit Plan	Pension Plan	JTS	CAF	AWCC	CIRP	JA Plan	всвсвти	D&A Society	Total Package
Foreperson	115%	\$45.86	\$4.59	\$2.02	\$3.25	\$0.78	\$0.13	\$0.05	\$0.04	\$0.01	\$0.05	\$0.01	\$56.79
Certified Journeyperson (CJP)	100%	\$39.88	\$3.99	\$2.02	\$3.25	\$0.78	\$0.13	\$0.05	\$0.04	\$0.01	\$0.05	\$0.01	\$50.21
7 th Term Apprentice	90%	\$35.89	\$3.59	\$2.02	\$0.23	\$0.78	\$0.13	\$0.05	\$0.04	\$0.01	\$0.05	\$0.01	\$42.80
6 th Term Apprentice	85%	\$33.90	\$3.39	\$2.02	\$0.21	\$0.78	\$0.13	\$0.05	\$0.04	\$0.01	\$0.05	\$0.01	\$40.59
5 th Term Apprentice	80%	\$31.90	\$3.19	\$2.02	\$0.20	\$0.78	\$0.13	\$0.05	\$0.04	\$0.01	\$0.05	\$0.01	\$38.38
4 th Term Apprentice	75%	\$29.91	\$2.99	\$2.02	\$0.19	\$0.78	\$0.13	\$0.05	\$0.04	\$0.01	\$0.05	\$0.01	\$36.18
3 rd Term Apprentice	70%	\$27.92	\$2.79	\$2.02	\$0.18	\$0.78	\$0.13	\$0.05	\$0.04	\$0.01	\$0.05	\$0.01	\$33.97
2 nd Term Apprentice	65%	\$25.92	\$2.59	\$2.02	\$0.16	\$0.78	\$0.13	\$0.05	\$0.04	\$0.01	\$0.05	\$0.01	\$31.76
1 st Term Apprentice	60%	\$23.93	\$2.39	\$2.02	\$0.15	\$0.78	\$0.13	\$0.05	\$0.04	\$0.01	\$0.05	\$0.01	\$29.56
Uncertified DTF Level 7	90%	\$35.89	\$3.59	\$2.02	\$0.23	\$0.78	\$0.13	\$0.05	\$0.04	\$0.01	\$0.05	\$0.01	\$42.80
Uncertified DTF Level 6	85%	\$33.90	\$3.39	\$2.02	\$0.21	\$0.78	\$0.13	\$0.05	\$0.04	\$0.01	\$0.05	\$0.01	\$40.59
Uncertified DTF Level 5	80%	\$31.90	\$3.19	\$2.02	\$0.20	\$0.78	\$0.13	\$0.05	\$0.04	\$0.01	\$0.05	\$0.01	\$38.38
Uncertified DTF Level 4	75%	\$29.91	\$2.99	\$2.02	\$0.19	\$0.78	\$0.13	\$0.05	\$0.04	\$0.01	\$0.05	\$0.01	\$36.18
Uncertified DTF Level 3	70%	\$27.92	\$2.79	\$2.02	\$0.18	\$0.78	\$0.13	\$0.05	\$0.04	\$0.01	\$0.05	\$0.01	\$33.97
Uncertified DTF Level 2	65%	\$25.92	\$2.59	\$2.02	\$0.16	\$0.78	\$0.13	\$0.05	\$0.04	\$0.01	\$0.05	\$0.01	\$31.76
Uncertified DTF Level 1	60%	\$23.93	\$2.39	\$2.02	\$0.15	\$0.78	\$0.13	\$0.05	\$0.04	\$0.01	\$0.05	\$0.01	\$29.56
Pre-Apprentice	45%	\$17.95	\$1.79	\$2.02	n/a	\$0.78	\$0.13	\$0.05	\$0.04	\$0.01	\$0.05	\$0.01	\$22.83

SCHEDULE "A2.3"

MINIMUM STRAIGHT TIME HOURLY WAGE RATES AND BREAKDOWN OF MONETARY PACKAGE COMMERCIAL/INSTITUTIONAL - "OUTSIDE" LOWER MAINLAND/FRASER VALLEY (BC MAINLAND)

Schedule "A2.3" shall apply to all commercial and institutional which are located outside the Lower Mainland/Fraser Valley on the BC Mainland.

"Outside" Lower Mainland/Fraser Valley (BC Mainland)

				Employer Contributions									
Employee Classifications:	%	Base Rate	VP/SHP 10%	Benefit Plan	Pension Plan	JTS	CAF	AWCC	CIRP	JA Plan	всвсвти	D&A Society	Total Package
Foreperson	115%	\$44.57	\$4.46	\$2.02	\$3.25	\$0.78	\$0.13	\$0.05	\$0.04	\$0.01	\$0.05	\$0.01	\$55.37
Certified Journeyperson (CJP)	100%	\$38.76	\$3.88	\$2.02	\$3.25	\$0.78	\$0.13	\$0.05	\$0.04	\$0.01	\$0.05	\$0.01	\$48.98
7 th Term Apprentice	90%	\$34.88	\$3.49	\$2.02	\$0.23	\$0.78	\$0.13	\$0.05	\$0.04	\$0.01	\$0.05	\$0.01	\$41.69
6 th Term Apprentice	85%	\$32.95	\$3.29	\$2.02	\$0.21	\$0.78	\$0.13	\$0.05	\$0.04	\$0.01	\$0.05	\$0.01	\$39.54
5 th Term Apprentice		\$31.01	\$3.10	\$2.02	\$0.20	\$0.78	\$0.13	\$0.05	\$0.04	\$0.01	\$0.05	\$0.01	\$37.40
4 th Term Apprentice	75%	\$29.07	\$2.91	\$2.02	\$0.19	\$0.78	\$0.13	\$0.05	\$0.04	\$0.01	\$0.05	\$0.01	\$35.26
3 rd Term Apprentice	70%	\$27.13	\$2.71	\$2.02	\$0.18	\$0.78	\$0.13	\$0.05	\$0.04	\$0.01	\$0.05	\$0.01	\$33.11
2 nd Term Apprentice	65%	\$25.19	\$2.52	\$2.02	\$0.16	\$0.78	\$0.13	\$0.05	\$0.04	\$0.01	\$0.05	\$0.01	\$30.97
1 st Term Apprentice	60%	\$23.26	\$2.33	\$2.02	\$0.15	\$0.78	\$0.13	\$0.05	\$0.04	\$0.01	\$0.05	\$0.01	\$28.83
Uncertified DTF Level 7	90%	\$34.88	\$3.49	\$2.02	\$0.23	\$0.78	\$0.13	\$0.05	\$0.04	\$0.01	\$0.05	\$0.01	\$41.69
Uncertified DTF Level 6	85%	\$32.95	\$3.29	\$2.02	\$0.21	\$0.78	\$0.13	\$0.05	\$0.04	\$0.01	\$0.05	\$0.01	\$39.54
Uncertified DTF Level 5	80%	\$31.01	\$3.10	\$2.02	\$0.20	\$0.78	\$0.13	\$0.05	\$0.04	\$0.01	\$0.05	\$0.01	\$37.40
Uncertified DTF Level 4	75%	\$29.07	\$2.91	\$2.02	\$0.19	\$0.78	\$0.13	\$0.05	\$0.04	\$0.01	\$0.05	\$0.01	\$35.26
Uncertified DTF Level 3	70%	\$27.13	\$2.71	\$2.02	\$0.18	\$0.78	\$0.13	\$0.05	\$0.04	\$0.01	\$0.05	\$0.01	\$33.11
Uncertified DTF Level 2	65%	\$25.19	\$2.52	\$2.02	\$0.16	\$0.78	\$0.13	\$0.05	\$0.04	\$0.01	\$0.05	\$0.01	\$30.97
Uncertified DTF Level 1	60%	\$23.26	\$2.33	\$2.02	\$0.15	\$0.78	\$0.13	\$0.05	\$0.04	\$0.01	\$0.05	\$0.01	\$28.83
Pre-Apprentice	45%	\$17.44	\$1.74	\$2.02	n/a	\$0.78	\$0.13	\$0.05	\$0.04	\$0.01	\$0.05	\$0.01	\$22.27

SCHEDULE "A3.3"

MINIMUM STRAIGHT TIME HOURLY WAGE RATES AND BREAKDOWN OF MONETARY PACKAGE COMMERCIAL/INSTITUTIONAL - "OUTSIDE" LOWER MAINLAND/FRASER VALLEY (VANCOUVER ISLAND)

Schedule "A3.3" shall apply to all commercial and institutional which are located outside the Lower Mainland/Fraser Valley on Vancouver Island.

"Outside" Lower Mainland/Fraser Valley (Vancouver Island)

				Employer Contributions									
Employee Classifications:	%	Base Rate	VP/SHP 10%	Benefit Plan	Pension Plan	JTS	CAF	AWCC	CIRP	JA Plan	всвсвти	D&A Society	Total Package
Foreperson	115%	\$45.86	\$4.59	\$2.02	\$1.91	\$0.78	\$0.13	\$0.05	\$0.04	\$0.01	\$0.05	\$0.01	\$55.45
Certified Journeyperson (CJP)	100%	\$39.88	\$3.99	\$2.02	\$1.91	\$0.78	\$0.13	\$0.05	\$0.04	\$0.01	\$0.05	\$0.01	\$48.87
7 th Term Apprentice	90%	\$35.89	\$3.59	\$2.02	\$0.23	\$0.78	\$0.13	\$0.05	\$0.04	\$0.01	\$0.05	\$0.01	\$42.80
6 th Term Apprentice	85%	\$33.90	\$3.39	\$2.02	\$0.21	\$0.78	\$0.13	\$0.05	\$0.04	\$0.01	\$0.05	\$0.01	\$40.59
5 th Term Apprentice		\$31.90	\$3.19	\$2.02	\$0.20	\$0.78	\$0.13	\$0.05	\$0.04	\$0.01	\$0.05	\$0.01	\$38.38
4 th Term Apprentice	75%	\$29.91	\$2.99	\$2.02	\$0.19	\$0.78	\$0.13	\$0.05	\$0.04	\$0.01	\$0.05	\$0.01	\$36.18
3 rd Term Apprentice	70%	\$27.92	\$2.79	\$2.02	\$0.18	\$0.78	\$0.13	\$0.05	\$0.04	\$0.01	\$0.05	\$0.01	\$33.97
2 nd Term Apprentice	65%	\$25.92	\$2.59	\$2.02	\$0.16	\$0.78	\$0.13	\$0.05	\$0.04	\$0.01	\$0.05	\$0.01	\$31.76
1 st Term Apprentice	60%	\$23.93	\$2.39	\$2.02	\$0.15	\$0.78	\$0.13	\$0.05	\$0.04	\$0.01	\$0.05	\$0.01	\$29.56
Uncertified DTF Level 7	90%	\$35.89	\$3.59	\$2.02	\$0.23	\$0.78	\$0.13	\$0.05	\$0.04	\$0.01	\$0.05	\$0.01	\$42.80
Uncertified DTF Level 6	85%	\$33.90	\$3.39	\$2.02	\$0.21	\$0.78	\$0.13	\$0.05	\$0.04	\$0.01	\$0.05	\$0.01	\$40.59
Uncertified DTF Level 5	80%	\$31.90	\$3.19	\$2.02	\$0.20	\$0.78	\$0.13	\$0.05	\$0.04	\$0.01	\$0.05	\$0.01	\$38.38
Uncertified DTF Level 4	75%	\$29.91	\$2.99	\$2.02	\$0.19	\$0.78	\$0.13	\$0.05	\$0.04	\$0.01	\$0.05	\$0.01	\$36.18
Uncertified DTF Level 3	70%	\$27.92	\$2.79	\$2.02	\$0.18	\$0.78	\$0.13	\$0.05	\$0.04	\$0.01	\$0.05	\$0.01	\$33.97
Uncertified DTF Level 2	65%	\$25.92	\$2.59	\$2.02	\$0.16	\$0.78	\$0.13	\$0.05	\$0.04	\$0.01	\$0.05	\$0.01	\$31.76
Uncertified DTF Level 1	60%	\$23.93	\$2.39	\$2.02	\$0.15	\$0.78	\$0.13	\$0.05	\$0.04	\$0.01	\$0.05	\$0.01	\$29.56
Pre-Apprentice	45%	\$17.95	\$1.79	\$2.02	n/a	\$0.78	\$0.13	\$0.05	\$0.04	\$0.01	\$0.05	\$0.01	\$22.83

SCHEDULE "B1.3"

COMMERCIAL/INSTITUTIONAL - "INSIDE" LOWER MAINLAND/FRASER VALLEY

Schedule "B1.3" shall apply to all commercial and institutional which are located inside the Lower Mainland/Fraser Valley.

"Inside" Lower Mainland/Fraser Valley

Effective April 28, 2024

	EMPLOYER CONTRIBUTIONS											EMPLOYEE DEDUCTIONS							
Employee Classification	Benefit Plan	Pension Plan	JTS	CAF	AWCC	CIRP	JA PLan	ВСВСВТИ	D&A Society	Total Hourly Paid	Admin Dues (2%)	DC 38 Org Fund	CIRP	App Trade School	IUPAT Admin Dues	Total Hourly Deducted	Basic Monthly Dues	Total Hourly Remitted	
Foreman	\$2.02	\$3.25	\$0.78	\$0.13	\$0.05	\$0.04	\$0.01	\$0.05	\$0.01	\$6.34	\$0.80	\$0.04	\$0.04	n/a	\$0.10	\$0.98	\$33.00	\$7.32	
CJP	\$2.02	\$3.25	\$0.78	\$0.13	\$0.05	\$0.04	\$0.01	\$0.05	\$0.01	\$6.34	\$0.80	\$0.04	\$0.04	n/a	\$0.10	\$0.98	\$33.00	\$7.32	
7 th Term App	\$2.02	\$0.23	\$0.78	\$0.13	\$0.05	\$0.04	\$0.01	\$0.05	\$0.01	\$3.32	\$0.72	\$0.04	\$0.04	\$1.00	\$0.10	\$1.90	\$33.00	\$5.22	
6 th Term App	\$2.02	\$0.21	\$0.78	\$0.13	\$0.05	\$0.04	\$0.01	\$0.05	\$0.01	\$3.30	\$0.68	\$0.04	\$0.04	\$1.00	\$0.10	\$1.86	\$33.00	\$5.16	
5 th Term App	\$2.02	\$0.20	\$0.78	\$0.13	\$0.05	\$0.04	\$0.01	\$0.05	\$0.01	\$3.29	\$0.64	\$0.04	\$0.04	\$1.00	\$0.10	\$1.82	\$33.00	\$5.11	
4 th Term App	\$2.02	\$0.19	\$0.78	\$0.13	\$0.05	\$0.04	\$0.01	\$0.05	\$0.01	\$3.28	\$0.60	\$0.04	\$0.04	\$1.00	\$0.10	\$1.78	\$33.00	\$5.06	
3 rd Term App	\$2.02	\$0.18	\$0.78	\$0.13	\$0.05	\$0.04	\$0.01	\$0.05	\$0.01	\$3.27	\$0.56	\$0.04	\$0.04	\$1.00	\$0.10	\$1.74	\$33.00	\$5.01	
2 nd Term App	\$2.02	\$0.16	\$0.78	\$0.13	\$0.05	\$0.04	\$0.01	\$0.05	\$0.01	\$3.25	\$0.52	\$0.04	\$0.04	\$1.00	\$0.10	\$1.70	\$33.00	\$4.95	
1 st Term App	\$2.02	\$0.15	\$0.78	\$0.13	\$0.05	\$0.04	\$0.01	\$0.05	\$0.01	\$3.24	\$0.48	\$0.04	\$0.04	\$1.00	\$0.10	\$1.66	\$33.00	\$4.90	
UDTF Level 7	\$2.02	\$0.23	\$0.78	\$0.13	\$0.05	\$0.04	\$0.01	\$0.05	\$0.01	\$3.32	\$0.72	\$0.04	\$0.04	n/a	\$0.10	\$0.90	\$33.00	\$4.22	
UDTF Level 6	\$2.02	\$0.21	\$0.78	\$0.13	\$0.05	\$0.04	\$0.01	\$0.05	\$0.01	\$3.30	\$0.68	\$0.04	\$0.04	n/a	\$0.10	\$0.86	\$33.00	\$4.16	
UDTF Level 5	\$2.02	\$0.20	\$0.78	\$0.13	\$0.05	\$0.04	\$0.01	\$0.05	\$0.01	\$3.29	\$0.64	\$0.04	\$0.04	n/a	\$0.10	\$0.82	\$33.00	\$4.11	
UDTF Level 4	\$2.02	\$0.19	\$0.78	\$0.13	\$0.05	\$0.04	\$0.01	\$0.05	\$0.01	\$3.28	\$0.60	\$0.04	\$0.04	n/a	\$0.10	\$0.78	\$33.00	\$4.06	
UDTF Level 3	\$2.02	\$0.18	\$0.78	\$0.13	\$0.05	\$0.04	\$0.01	\$0.05	\$0.01	\$3.27	\$0.56	\$0.04	\$0.04	n/a	\$0.10	\$0.74	\$33.00	\$4.01	
UDTF Level 2	\$2.02	\$0.16	\$0.78	\$0.13	\$0.05	\$0.04	\$0.01	\$0.05	\$0.01	\$3.25	\$0.52	\$0.04	\$0.04	n/a	\$0.10	\$0.70	\$33.00	\$3.95	
UDTF Level 1	\$2.02	\$0.15	\$0.78	\$0.13	\$0.05	\$0.04	\$0.01	\$0.05	\$0.01	\$3.24	\$0.48	\$0.04	\$0.04	n/a	\$0.10	\$0.66	\$33.00	\$3.90	
Pre-Apprentice	\$2.02	n/a	\$0.78	\$0.13	\$0.05	\$0.04	\$0.01	\$0.05	\$0.01	\$3.09	\$0.36	n/a	\$0.04	n/a	\$0.10	\$0.50	\$33.00	\$3.59	

SCHEDULE "B2.3"

COMMERCIAL/INSTITUTIONAL - "OUTSIDE" LOWER MAINLAND/FRASER VALLEY (BC MAINLAND)

Schedule "B2.3" shall apply to all commercial and institutional which are located outside the Lower Mainland/Fraser Valley on the BC Mainland.

"Outside" Lower Mainland/Fraser Valley (BC Mainland)

Effective April 28, 2024

	EMPLOYER CONTRIBUTIONS											EMPLOYEE DEDUCTIONS							
Employee Classification	Benefit Plan	Pension Plan	JTS	CAF	AWCC	CIRP	JA PLan	ВСВСВТИ	D&A Society	Total Hourly Paid	Admin Dues (2%)	DC 38 Org Fund	CIRP	App Trade School	IUPAT Admin Dues	Total Hourly Deducted	Basic Monthly Dues	Total Hourly Remitted	
Foreman	\$2.02	\$3.25	\$0.78	\$0.13	\$0.05	\$0.04	\$0.01	\$0.05	\$0.01	\$6.34	\$0.78	\$0.04	\$0.04	n/a	\$0.10	\$0.96	\$33.00	\$7.30	
CJP	\$2.02	\$3.25	\$0.78	\$0.13	\$0.05	\$0.04	\$0.01	\$0.05	\$0.01	\$6.34	\$0.78	\$0.04	\$0.04	n/a	\$0.10	\$0.96	\$33.00	\$7.30	
7 th Term App	\$2.02	\$0.23	\$0.78	\$0.13	\$0.05	\$0.04	\$0.01	\$0.05	\$0.01	\$3.32	\$0.70	\$0.04	\$0.04	\$1.00	\$0.10	\$1.88	\$33.00	\$5.20	
6 th Term App	\$2.02	\$0.21	\$0.78	\$0.13	\$0.05	\$0.04	\$0.01	\$0.05	\$0.01	\$3.30	\$0.66	\$0.04	\$0.04	\$1.00	\$0.10	\$1.84	\$33.00	\$5.14	
5 th Term App	\$2.02	\$0.20	\$0.78	\$0.13	\$0.05	\$0.04	\$0.01	\$0.05	\$0.01	\$3.29	\$0.62	\$0.04	\$0.04	\$1.00	\$0.10	\$1.80	\$33.00	\$5.09	
4 th Term App	\$2.02	\$0.19	\$0.78	\$0.13	\$0.05	\$0.04	\$0.01	\$0.05	\$0.01	\$3.28	\$0.58	\$0.04	\$0.04	\$1.00	\$0.10	\$1.76	\$33.00	\$5.04	
3 rd Term App	\$2.02	\$0.18	\$0.78	\$0.13	\$0.05	\$0.04	\$0.01	\$0.05	\$0.01	\$3.27	\$0.54	\$0.04	\$0.04	\$1.00	\$0.10	\$1.72	\$33.00	\$4.99	
2 nd Term App	\$2.02	\$0.16	\$0.78	\$0.13	\$0.05	\$0.04	\$0.01	\$0.05	\$0.01	\$3.25	\$0.50	\$0.04	\$0.04	\$1.00	\$0.10	\$1.68	\$33.00	\$4.93	
1 st Term App	\$2.02	\$0.15	\$0.78	\$0.13	\$0.05	\$0.04	\$0.01	\$0.05	\$0.01	\$3.24	\$0.47	\$0.04	\$0.04	\$1.00	\$0.10	\$1.65	\$33.00	\$4.89	
UDTF Level 7	\$2.02	\$0.23	\$0.78	\$0.13	\$0.05	\$0.04	\$0.01	\$0.05	\$0.01	\$3.32	\$0.70	\$0.04	\$0.04	n/a	\$0.10	\$0.88	\$33.00	\$4.20	
UDTF Level 6	\$2.02	\$0.21	\$0.78	\$0.13	\$0.05	\$0.04	\$0.01	\$0.05	\$0.01	\$3.30	\$0.66	\$0.04	\$0.04	n/a	\$0.10	\$0.84	\$33.00	\$4.14	
UDTF Level 5	\$2.02	\$0.20	\$0.78	\$0.13	\$0.05	\$0.04	\$0.01	\$0.05	\$0.01	\$3.29	\$0.62	\$0.04	\$0.04	n/a	\$0.10	\$0.80	\$33.00	\$4.09	
UDTF Level 4	\$2.02	\$0.19	\$0.78	\$0.13	\$0.05	\$0.04	\$0.01	\$0.05	\$0.01	\$3.28	\$0.58	\$0.04	\$0.04	n/a	\$0.10	\$0.76	\$33.00	\$4.04	
UDTF Level 3	\$2.02	\$0.18	\$0.78	\$0.13	\$0.05	\$0.04	\$0.01	\$0.05	\$0.01	\$3.27	\$0.54	\$0.04	\$0.04	n/a	\$0.10	\$0.72	\$33.00	\$3.99	
UDTF Level 2	\$2.02	\$0.16	\$0.78	\$0.13	\$0.05	\$0.04	\$0.01	\$0.05	\$0.01	\$3.25	\$0.50	\$0.04	\$0.04	n/a	\$0.10	\$0.68	\$33.00	\$3.93	
UDTF Level 1	\$2.02	\$0.15	\$0.78	\$0.13	\$0.05	\$0.04	\$0.01	\$0.05	\$0.01	\$3.24	\$0.47	\$0.04	\$0.04	n/a	\$0.10	\$0.65	\$33.00	\$3.89	
Pre-Apprentice	\$2.02	n/a	\$0.78	\$0.13	\$0.05	\$0.04	\$0.01	\$0.05	\$0.01	\$3.09	\$0.35	n/a	\$0.04	n/a	\$0.10	\$0.49	\$33.00	\$3.58	

SCHEDULE "B3.3"

COMMERCIAL/INSTITUTIONAL - "OUTSIDE" LOWER MAINLAND/FRASER VALLEY (VANCOUVER ISLAND)

Schedule "B3.3" shall apply to all commercial and institutional which are located outside the Lower Mainland/Fraser Valley on Vancouver Island.

"Outside" Lower Mainland/Fraser Valley (Vancouver Island)

Effective April 28, 2024

				EMF	PLOYER	CONTRI	BUTIONS	5					E	MPLOYEE DE	DUCTIONS			Ī
Employee Classification	Benefit Plan	Pension Plan	JTS	CAF	AWCC	CIRP	JA PLan	всвсвти	D&A Society	Total Hourly Paid	Admin Dues (2%)	DC 38 Org Fund	CIRP	App Trade School	IUPAT Admin Dues	Total Hourly Deducted	Basic Monthly Dues	Total Hourly Remitted
Foreman	\$2.02	\$1.91	\$0.78	\$0.13	\$0.05	\$0.04	\$0.01	\$0.05	\$0.01	\$5.00	\$0.80	\$0.04	\$0.04	n/a	\$0.10	\$0.98	\$33.00	\$5.98
CJP	\$2.02	\$1.91	\$0.78	\$0.13	\$0.05	\$0.04	\$0.01	\$0.05	\$0.01	\$5.00	\$0.80	\$0.04	\$0.04	n/a	\$0.10	\$0.98	\$33.00	\$5.98
7 th Term App	\$2.02	\$0.23	\$0.78	\$0.13	\$0.05	\$0.04	\$0.01	\$0.05	\$0.01	\$3.32	\$0.72	\$0.04	\$0.04	\$1.00	\$0.10	\$1.90	\$33.00	\$5.22
6 th Term App	\$2.02	\$0.21	\$0.78	\$0.13	\$0.05	\$0.04	\$0.01	\$0.05	\$0.01	\$3.30	\$0.68	\$0.04	\$0.04	\$1.00	\$0.10	\$1.86	\$33.00	\$5.16
5 th Term App	\$2.02	\$0.20	\$0.78	\$0.13	\$0.05	\$0.04	\$0.01	\$0.05	\$0.01	\$3.29	\$0.64	\$0.04	\$0.04	\$1.00	\$0.10	\$1.82	\$33.00	\$5.11
4 th Term App	\$2.02	\$0.19	\$0.78	\$0.13	\$0.05	\$0.04	\$0.01	\$0.05	\$0.01	\$3.28	\$0.60	\$0.04	\$0.04	\$1.00	\$0.10	\$1.78	\$33.00	\$5.06
3 rd Term App	\$2.02	\$0.18	\$0.78	\$0.13	\$0.05	\$0.04	\$0.01	\$0.05	\$0.01	\$3.27	\$0.56	\$0.04	\$0.04	\$1.00	\$0.10	\$1.74	\$33.00	\$5.01
2 nd Term App	\$2.02	\$0.16	\$0.78	\$0.13	\$0.05	\$0.04	\$0.01	\$0.05	\$0.01	\$3.25	\$0.52	\$0.04	\$0.04	\$1.00	\$0.10	\$1.70	\$33.00	\$4.95
1 st Term App	\$2.02	\$0.15	\$0.78	\$0.13	\$0.05	\$0.04	\$0.01	\$0.05	\$0.01	\$3.24	\$0.48	\$0.04	\$0.04	\$1.00	\$0.10	\$1.66	\$33.00	\$4.90
UDTF Level 7	\$2.02	\$0.23	\$0.78	\$0.13	\$0.05	\$0.04	\$0.01	\$0.05	\$0.01	\$3.32	\$0.72	\$0.04	\$0.04	n/a	\$0.10	\$0.90	\$33.00	\$4.22
UDTF Level 6	\$2.02	\$0.21	\$0.78	\$0.13	\$0.05	\$0.04	\$0.01	\$0.05	\$0.01	\$3.30	\$0.68	\$0.04	\$0.04	n/a	\$0.10	\$0.86	\$33.00	\$4.16
UDTF Level 5	\$2.02	\$0.20	\$0.78	\$0.13	\$0.05	\$0.04	\$0.01	\$0.05	\$0.01	\$3.29	\$0.64	\$0.04	\$0.04	n/a	\$0.10	\$0.82	\$33.00	\$4.11
UDTF Level 4	\$2.02	\$0.19	\$0.78	\$0.13	\$0.05	\$0.04	\$0.01	\$0.05	\$0.01	\$3.28	\$0.60	\$0.04	\$0.04	n/a	\$0.10	\$0.78	\$33.00	\$4.06
UDTF Level 3	\$2.02	\$0.18	\$0.78	\$0.13	\$0.05	\$0.04	\$0.01	\$0.05	\$0.01	\$3.27	\$0.56	\$0.04	\$0.04	n/a	\$0.10	\$0.74	\$33.00	\$4.01
UDTF Level 2	\$2.02	\$0.16	\$0.78	\$0.13	\$0.05	\$0.04	\$0.01	\$0.05	\$0.01	\$3.25	\$0.52	\$0.04	\$0.04	n/a	\$0.10	\$0.70	\$33.00	\$3.95
UDTF Level 1	\$2.02	\$0.15	\$0.78	\$0.13	\$0.05	\$0.04	\$0.01	\$0.05	\$0.01	\$3.24	\$0.48	\$0.04	\$0.04	n/a	\$0.10	\$0.66	\$33.00	\$3.90
Pre-Apprentice	\$2.02	n/a	\$0.78	\$0.13	\$0.05	\$0.04	\$0.01	\$0.05	\$0.01	\$3.09	\$0.36	n/a	\$0.04	n/a	\$0.10	\$0.50	\$33.00	\$3.59

SCHEDULE "A4.3"

MINIMUM STRAIGHT TIME HOURLY WAGE RATES AND BREAKDOWN OF MONETARY PACKAGE INDUSTRIAL - "INSIDE" LOWER MAINLAND/FRASER VALLEY

Schedule "A4.3" shall apply to all industrial which are located inside the Lower Mainland/Fraser Valley.

"Inside" Lower Mainland/Fraser Valley

							Emplo	yer Contri	butions				
Employee Classifications:	%	Base Rate	VP/SHP 10%	Benefit Plan	Pension Plan	JTS	CAF	AWCC	CIRP	JA Plan	всвсвти	D&A Society	Total Package
Foreperson	115%	\$57.33	\$5.73	\$2.02	\$3.25	\$0.78	\$0.13	\$0.05	\$0.04	\$0.01	\$0.05	\$0.01	\$69.40
Certified Journeyperson (CJP)	100%	\$49.85	\$4.99	\$2.02	\$3.25	\$0.78	\$0.13	\$0.05	\$0.04	\$0.01	\$0.05	\$0.01	\$61.18
7 th Term Apprentice	90%	\$44.87	\$4.49	\$2.02	\$0.23	\$0.78	\$0.13	\$0.05	\$0.04	\$0.01	\$0.05	\$0.01	\$52.67
6 th Term Apprentice	85%	\$42.37	\$4.24	\$2.02	\$0.21	\$0.78	\$0.13	\$0.05	\$0.04	\$0.01	\$0.05	\$0.01	\$49.92
5 th Term Apprentice	80%	\$39.88	\$3.99	\$2.02	\$0.20	\$0.78	\$0.13	\$0.05	\$0.04	\$0.01	\$0.05	\$0.01	\$47.16
4 th Term Apprentice	75%	\$37.39	\$3.74	\$2.02	\$0.19	\$0.78	\$0.13	\$0.05	\$0.04	\$0.01	\$0.05	\$0.01	\$44.41
3 rd Term Apprentice	70%	\$34.90	\$3.49	\$2.02	\$0.18	\$0.78	\$0.13	\$0.05	\$0.04	\$0.01	\$0.05	\$0.01	\$41.65
2 nd Term Apprentice	65%	\$32.40	\$3.24	\$2.02	\$0.16	\$0.78	\$0.13	\$0.05	\$0.04	\$0.01	\$0.05	\$0.01	\$38.90
1 st Term Apprentice	60%	\$29.91	\$2.99	\$2.02	\$0.15	\$0.78	\$0.13	\$0.05	\$0.04	\$0.01	\$0.05	\$0.01	\$36.14
Uncertified DTF Level 7	90%	\$44.87	\$4.49	\$2.02	\$0.23	\$0.78	\$0.13	\$0.05	\$0.04	\$0.01	\$0.05	\$0.01	\$52.67
Uncertified DTF Level 6	85%	\$42.37	\$4.24	\$2.02	\$0.21	\$0.78	\$0.13	\$0.05	\$0.04	\$0.01	\$0.05	\$0.01	\$49.92
Uncertified DTF Level 5	80%	\$39.88	\$3.99	\$2.02	\$0.20	\$0.78	\$0.13	\$0.05	\$0.04	\$0.01	\$0.05	\$0.01	\$47.16
Uncertified DTF Level 4	75%	\$37.39	\$3.74	\$2.02	\$0.19	\$0.78	\$0.13	\$0.05	\$0.04	\$0.01	\$0.05	\$0.01	\$44.41
Uncertified DTF Level 3	70%	\$34.90	\$3.49	\$2.02	\$0.18	\$0.78	\$0.13	\$0.05	\$0.04	\$0.01	\$0.05	\$0.01	\$41.65
Uncertified DTF Level 2	65%	\$32.40	\$3.24	\$2.02	\$0.16	\$0.78	\$0.13	\$0.05	\$0.04	\$0.01	\$0.05	\$0.01	\$38.90
Uncertified DTF Level 1	60%	\$29.91	\$2.99	\$2.02	\$0.15	\$0.78	\$0.13	\$0.05	\$0.04	\$0.01	\$0.05	\$0.01	\$36.14
Pre-Apprentice	45%	\$22.43	\$2.24	\$2.02	n/a	\$0.78	\$0.13	\$0.05	\$0.04	\$0.01	\$0.05	\$0.01	\$27.76

SCHEDULE "A5.3"

MINIMUM STRAIGHT TIME HOURLY WAGE RATES AND BREAKDOWN OF MONETARY PACKAGE INDUSTRIAL - "OUTSIDE" LOWER MAINLAND/FRASER VALLEY (BC MAINLAND)

Schedule "A5.3" shall apply to all industrial which are located outside the Lower Mainland/Fraser Valley on the BC Mainland.

"Outside" Lower Mainland/Fraser Valley (BC Mainland)

							Employ	er Contri	butions				
Employee Classifications:	%	Base Rate	VP/SHP 10%	Benefit Plan	Pension Plan	JTS	CAF	AWCC	CIRP	JA Plan	всвсвти	D&A Society	Total Package
Foreperson	115%	\$55.72	\$5.57	\$2.02	\$3.25	\$0.78	\$0.13	\$0.05	\$0.04	\$0.01	\$0.05	\$0.01	\$67.63
Certified Journeyperson (CJP)	100%	\$48.45	\$4.85	\$2.02	\$3.25	\$0.78	\$0.13	\$0.05	\$0.04	\$0.01	\$0.05	\$0.01	\$59.64
7 th Term Apprentice	90%	\$43.61	\$4.36	\$2.02	\$0.23	\$0.78	\$0.13	\$0.05	\$0.04	\$0.01	\$0.05	\$0.01	\$51.28
6 th Term Apprentice	85%	\$41.18	\$4.12	\$2.02	\$0.21	\$0.78	\$0.13	\$0.05	\$0.04	\$0.01	\$0.05	\$0.01	\$48.61
5 th Term Apprentice	80%	\$38.76	\$3.88	\$2.02	\$0.20	\$0.78	\$0.13	\$0.05	\$0.04	\$0.01	\$0.05	\$0.01	\$45.93
4 th Term Apprentice	75%	\$36.34	\$3.63	\$2.02	\$0.19	\$0.78	\$0.13	\$0.05	\$0.04	\$0.01	\$0.05	\$0.01	\$43.25
3 rd Term Apprentice	70%	\$33.92	\$3.39	\$2.02	\$0.18	\$0.78	\$0.13	\$0.05	\$0.04	\$0.01	\$0.05	\$0.01	\$40.57
2 nd Term Apprentice	65%	\$31.49	\$3.15	\$2.02	\$0.16	\$0.78	\$0.13	\$0.05	\$0.04	\$0.01	\$0.05	\$0.01	\$37.90
1 st Term Apprentice	60%	\$29.07	\$2.91	\$2.02	\$0.15	\$0.78	\$0.13	\$0.05	\$0.04	\$0.01	\$0.05	\$0.01	\$35.22
Uncertified DTF Level 7	90%	\$43.61	\$4.36	\$2.02	\$0.23	\$0.78	\$0.13	\$0.05	\$0.04	\$0.01	\$0.05	\$0.01	\$51.28
Uncertified DTF Level 6	85%	\$41.18	\$4.12	\$2.02	\$0.21	\$0.78	\$0.13	\$0.05	\$0.04	\$0.01	\$0.05	\$0.01	\$48.61
Uncertified DTF Level 5	80%	\$38.76	\$3.88	\$2.02	\$0.20	\$0.78	\$0.13	\$0.05	\$0.04	\$0.01	\$0.05	\$0.01	\$45.93
Uncertified DTF Level 4	75%	\$36.34	\$3.63	\$2.02	\$0.19	\$0.78	\$0.13	\$0.05	\$0.04	\$0.01	\$0.05	\$0.01	\$43.25
Uncertified DTF Level 3	70%	\$33.92	\$3.39	\$2.02	\$0.18	\$0.78	\$0.13	\$0.05	\$0.04	\$0.01	\$0.05	\$0.01	\$40.57
Uncertified DTF Level 2	65%	\$31.49	\$3.15	\$2.02	\$0.16	\$0.78	\$0.13	\$0.05	\$0.04	\$0.01	\$0.05	\$0.01	\$37.90
Uncertified DTF Level 1	60%	\$29.07	\$2.91	\$2.02	\$0.15	\$0.78	\$0.13	\$0.05	\$0.04	\$0.01	\$0.05	\$0.01	\$35.22
Pre-Apprentice	45%	\$21.80	\$2.18	\$2.02	n/a	\$0.78	\$0.13	\$0.05	\$0.04	\$0.01	\$0.05	\$0.01	\$27.07

SCHEDULE "A6.3"

MINIMUM STRAIGHT TIME HOURLY WAGE RATES AND BREAKDOWN OF MONETARY PACKAGE INDUSTRIAL - "OUTSIDE" LOWER MAINLAND/FRASER VALLEY (VANCOUVER ISLAND)

Schedule "A6.3" shall apply to all industrial which are located outside the Lower Mainland/Fraser Valley on Vancouver Island.

"Outside" Lower Mainland/Fraser Valley (Vancouver Island)

							Emplo	yer Contri	butions				
Employee Classifications:	%	Base Rate	VP/SHP 10%	Benefit Plan	Pension Plan	JTS	CAF	AWCC	CIRP	JA Plan	всвсвти	D&A Society	Total Package
Foreperson	115%	\$57.33	\$5.73	\$2.02	\$1.91	\$0.78	\$0.13	\$0.05	\$0.04	\$0.01	\$0.05	\$0.01	\$68.06
Certified Journeyperson (CJP)	100%	\$49.85	\$4.99	\$2.02	\$1.91	\$0.78	\$0.13	\$0.05	\$0.04	\$0.01	\$0.05	\$0.01	\$59.84
7 th Term Apprentice	90%	\$44.87	\$4.49	\$2.02	\$0.23	\$0.78	\$0.13	\$0.05	\$0.04	\$0.01	\$0.05	\$0.01	\$52.67
6 th Term Apprentice	85%	\$42.37	\$4.24	\$2.02	\$0.21	\$0.78	\$0.13	\$0.05	\$0.04	\$0.01	\$0.05	\$0.01	\$49.92
5 th Term Apprentice	80%	\$39.88	\$3.99	\$2.02	\$0.20	\$0.78	\$0.13	\$0.05	\$0.04	\$0.01	\$0.05	\$0.01	\$47.16
4 th Term Apprentice	75%	\$37.39	\$3.74	\$2.02	\$0.19	\$0.78	\$0.13	\$0.05	\$0.04	\$0.01	\$0.05	\$0.01	\$44.41
3 rd Term Apprentice	70%	\$34.90	\$3.49	\$2.02	\$0.18	\$0.78	\$0.13	\$0.05	\$0.04	\$0.01	\$0.05	\$0.01	\$41.65
2 nd Term Apprentice	65%	\$32.40	\$3.24	\$2.02	\$0.16	\$0.78	\$0.13	\$0.05	\$0.04	\$0.01	\$0.05	\$0.01	\$38.90
1 st Term Apprentice	60%	\$29.91	\$2.99	\$2.02	\$0.15	\$0.78	\$0.13	\$0.05	\$0.04	\$0.01	\$0.05	\$0.01	\$36.14
Uncertified DTF Level 7	90%	\$44.87	\$4.49	\$2.02	\$0.23	\$0.78	\$0.13	\$0.05	\$0.04	\$0.01	\$0.05	\$0.01	\$52.67
Uncertified DTF Level 6	85%	\$42.37	\$4.24	\$2.02	\$0.21	\$0.78	\$0.13	\$0.05	\$0.04	\$0.01	\$0.05	\$0.01	\$49.92
Uncertified DTF Level 5	80%	\$39.88	\$3.99	\$2.02	\$0.20	\$0.78	\$0.13	\$0.05	\$0.04	\$0.01	\$0.05	\$0.01	\$47.16
Uncertified DTF Level 4	75%	\$37.39	\$3.74	\$2.02	\$0.19	\$0.78	\$0.13	\$0.05	\$0.04	\$0.01	\$0.05	\$0.01	\$44.41
Uncertified DTF Level 3	70%	\$34.90	\$3.49	\$2.02	\$0.18	\$0.78	\$0.13	\$0.05	\$0.04	\$0.01	\$0.05	\$0.01	\$41.65
Uncertified DTF Level 2	65%	\$32.40	\$3.24	\$2.02	\$0.16	\$0.78	\$0.13	\$0.05	\$0.04	\$0.01	\$0.05	\$0.01	\$38.90
Uncertified DTF Level 1	60%	\$29.91	\$2.99	\$2.02	\$0.15	\$0.78	\$0.13	\$0.05	\$0.04	\$0.01	\$0.05	\$0.01	\$36.14
Pre-Apprentice	45%	\$22.43	\$2.24	\$2.02	n/a	\$0.78	\$0.13	\$0.05	\$0.04	\$0.01	\$0.05	\$0.01	\$27.76

SCHEDULE "B4.3" INDUSTRIAL - "INSIDE" LOWER MAINLAND/FRASER VALLEY

Schedule "B4.3" shall apply to all industrial which are located inside the Lower Mainland/Fraser Valley.

"Inside" Lower Mainland/Fraser Valley

Effective April 28, 2024

				EMI	PLOYER	CONTR	IBUTIONS	5						MPLOYEE DE	DUCTIONS			ĺ
Employee Classification	Benefit Plan	Pension Plan	JTS	CAF	AWCC	CIRP	JA PLan	ВСВСВТИ	D&A Society	Total Hourly Paid	Admin Dues (2%)	DC 38 Org Fund	CIRP	App Trade School	IUPAT Admin Dues	Total Hourly Deducted	Basic Monthly Dues	Total Hourly Remitted
Foreman	\$2.02	\$3.25	\$0.78	\$0.13	\$0.05	\$0.04	\$0.01	\$0.05	\$0.01	\$6.34	\$1.00	\$0.04	\$0.04	n/a	\$0.10	\$1.18	\$33.00	\$7.52
CJP	\$2.02	\$3.25	\$0.78	\$0.13	\$0.05	\$0.04	\$0.01	\$0.05	\$0.01	\$6.34	\$1.00	\$0.04	\$0.04	n/a	\$0.10	\$1.18	\$33.00	\$7.52
7 th Term App	\$2.02	\$0.23	\$0.78	\$0.13	\$0.05	\$0.04	\$0.01	\$0.05	\$0.01	\$3.32	\$0.90	\$0.04	\$0.04	\$1.00	\$0.10	\$2.08	\$33.00	\$5.40
6 th Term App	\$2.02	\$0.21	\$0.78	\$0.13	\$0.05	\$0.04	\$0.01	\$0.05	\$0.01	\$3.30	\$0.85	\$0.04	\$0.04	\$1.00	\$0.10	\$2.03	\$33.00	\$5.33
5 th Term App	\$2.02	\$0.20	\$0.78	\$0.13	\$0.05	\$0.04	\$0.01	\$0.05	\$0.01	\$3.29	\$0.80	\$0.04	\$0.04	\$1.00	\$0.10	\$1.98	\$33.00	\$5.27
4 th Term App	\$2.02	\$0.19	\$0.78	\$0.13	\$0.05	\$0.04	\$0.01	\$0.05	\$0.01	\$3.28	\$0.75	\$0.04	\$0.04	\$1.00	\$0.10	\$1.93	\$33.00	\$5.21
3 rd Term App	\$2.02	\$0.18	\$0.78	\$0.13	\$0.05	\$0.04	\$0.01	\$0.05	\$0.01	\$3.27	\$0.70	\$0.04	\$0.04	\$1.00	\$0.10	\$1.88	\$33.00	\$5.15
2 nd Term App	\$2.02	\$0.16	\$0.78	\$0.13	\$0.05	\$0.04	\$0.01	\$0.05	\$0.01	\$3.25	\$0.65	\$0.04	\$0.04	\$1.00	\$0.10	\$1.83	\$33.00	\$5.08
1 st Term App	\$2.02	\$0.15	\$0.78	\$0.13	\$0.05	\$0.04	\$0.01	\$0.05	\$0.01	\$3.24	\$0.60	\$0.04	\$0.04	\$1.00	\$0.10	\$1.78	\$33.00	\$5.02
UDTF Level 7	\$2.02	\$0.23	\$0.78	\$0.13	\$0.05	\$0.04	\$0.01	\$0.05	\$0.01	\$3.32	\$0.90	\$0.04	\$0.04	n/a	\$0.10	\$1.08	\$33.00	\$4.40
UDTF Level 6	\$2.02	\$0.21	\$0.78	\$0.13	\$0.05	\$0.04	\$0.01	\$0.05	\$0.01	\$3.30	\$0.85	\$0.04	\$0.04	n/a	\$0.10	\$1.03	\$33.00	\$4.33
UDTF Level 5	\$2.02	\$0.20	\$0.78	\$0.13	\$0.05	\$0.04	\$0.01	\$0.05	\$0.01	\$3.29	\$0.80	\$0.04	\$0.04	n/a	\$0.10	\$0.98	\$33.00	\$4.27
UDTF Level 4	\$2.02	\$0.19	\$0.78	\$0.13	\$0.05	\$0.04	\$0.01	\$0.05	\$0.01	\$3.28	\$0.75	\$0.04	\$0.04	n/a	\$0.10	\$0.93	\$33.00	\$4.21
UDTF Level 3	\$2.02	\$0.18	\$0.78	\$0.13	\$0.05	\$0.04	\$0.01	\$0.05	\$0.01	\$3.27	\$0.70	\$0.04	\$0.04	n/a	\$0.10	\$0.88	\$33.00	\$4.15
UDTF Level 2	\$2.02	\$0.16	\$0.78	\$0.13	\$0.05	\$0.04	\$0.01	\$0.05	\$0.01	\$3.25	\$0.65	\$0.04	\$0.04	n/a	\$0.10	\$0.83	\$33.00	\$4.08
UDTF Level 1	\$2.02	\$0.15	\$0.78	\$0.13	\$0.05	\$0.04	\$0.01	\$0.05	\$0.01	\$3.24	\$0.60	\$0.04	\$0.04	n/a	\$0.10	\$0.78	\$33.00	\$4.02
Pre-Apprentice	\$2.02	n/a	\$0.78	\$0.13	\$0.05	\$0.04	\$0.01	\$0.05	\$0.01	\$3.09	\$0.45	n/a	\$0.04	n/a	\$0.10	\$0.59	\$33.00	\$3.68

SCHEDULE "B5.3"

INDUSTRIAL - "OUTSIDE" LOWER MAINLAND/FRASER VALLEY (BC MAINLAND)

Schedule "B5.3" shall apply to all industrial which are located outside the Lower Mainland/Fraser Valley on the BC Mainland.

"Outside" Lower Mainland/Fraser Valley (BC Mainland)

Effective April 28, 2024

				EMF	PLOYER	CONTRI	IBUTIONS	3						MPLOYEE DE	DUCTIONS			Ī
Employee Classification	Benefit Plan	Pension Plan	JTS	CAF	AWCC	CIRP	JA PLan	всвсвти	D&A Society	Total Hourly Paid	Admin Dues (2%)	DC 38 Org Fund	CIRP	App Trade School	IUPAT Admin Dues	Total Hourly Deducted	Basic Monthly Dues	Total Hourly Remitted
Foreman	\$2.02	\$3.25	\$0.78	\$0.13	\$0.05	\$0.04	\$0.01	\$0.05	\$0.01	\$6.34	\$0.97	\$0.04	\$0.04	n/a	\$0.10	\$1.15	\$33.00	\$7.49
CJP	\$2.02	\$3.25	\$0.78	\$0.13	\$0.05	\$0.04	\$0.01	\$0.05	\$0.01	\$6.34	\$0.97	\$0.04	\$0.04	n/a	\$0.10	\$1.15	\$33.00	\$7.49
7 th Term App	\$2.02	\$0.23	\$0.78	\$0.13	\$0.05	\$0.04	\$0.01	\$0.05	\$0.01	\$3.32	\$0.87	\$0.04	\$0.04	\$1.00	\$0.10	\$2.05	\$33.00	\$5.37
6 th Term App	\$2.02	\$0.21	\$0.78	\$0.13	\$0.05	\$0.04	\$0.01	\$0.05	\$0.01	\$3.30	\$0.82	\$0.04	\$0.04	\$1.00	\$0.10	\$2.00	\$33.00	\$5.30
5 th Term App	\$2.02	\$0.20	\$0.78	\$0.13	\$0.05	\$0.04	\$0.01	\$0.05	\$0.01	\$3.29	\$0.78	\$0.04	\$0.04	\$1.00	\$0.10	\$1.96	\$33.00	\$5.25
4 th Term App	\$2.02	\$0.19	\$0.78	\$0.13	\$0.05	\$0.04	\$0.01	\$0.05	\$0.01	\$3.28	\$0.73	\$0.04	\$0.04	\$1.00	\$0.10	\$1.91	\$33.00	\$5.19
3 rd Term App	\$2.02	\$0.18	\$0.78	\$0.13	\$0.05	\$0.04	\$0.01	\$0.05	\$0.01	\$3.27	\$0.68	\$0.04	\$0.04	\$1.00	\$0.10	\$1.86	\$33.00	\$5.13
2 nd Term App	\$2.02	\$0.16	\$0.78	\$0.13	\$0.05	\$0.04	\$0.01	\$0.05	\$0.01	\$3.25	\$0.63	\$0.04	\$0.04	\$1.00	\$0.10	\$1.81	\$33.00	\$5.06
1 st Term App	\$2.02	\$0.15	\$0.78	\$0.13	\$0.05	\$0.04	\$0.01	\$0.05	\$0.01	\$3.24	\$0.58	\$0.04	\$0.04	\$1.00	\$0.10	\$1.76	\$33.00	\$5.00
UDTF Level 7	\$2.02	\$0.23	\$0.78	\$0.13	\$0.05	\$0.04	\$0.01	\$0.05	\$0.01	\$3.32	\$0.87	\$0.04	\$0.04	n/a	\$0.10	\$1.05	\$33.00	\$4.37
UDTF Level 6	\$2.02	\$0.21	\$0.78	\$0.13	\$0.05	\$0.04	\$0.01	\$0.05	\$0.01	\$3.30	\$0.82	\$0.04	\$0.04	n/a	\$0.10	\$1.00	\$33.00	\$4.30
UDTF Level 5	\$2.02	\$0.20	\$0.78	\$0.13	\$0.05	\$0.04	\$0.01	\$0.05	\$0.01	\$3.29	\$0.78	\$0.04	\$0.04	n/a	\$0.10	\$0.96	\$33.00	\$4.25
UDTF Level 4	\$2.02	\$0.19	\$0.78	\$0.13	\$0.05	\$0.04	\$0.01	\$0.05	\$0.01	\$3.28	\$0.73	\$0.04	\$0.04	n/a	\$0.10	\$0.91	\$33.00	\$4.19
UDTF Level 3	\$2.02	\$0.18	\$0.78	\$0.13	\$0.05	\$0.04	\$0.01	\$0.05	\$0.01	\$3.27	\$0.68	\$0.04	\$0.04	n/a	\$0.10	\$0.86	\$33.00	\$4.13
UDTF Level 2	\$2.02	\$0.16	\$0.78	\$0.13	\$0.05	\$0.04	\$0.01	\$0.05	\$0.01	\$3.25	\$0.63	\$0.04	\$0.04	n/a	\$0.10	\$0.81	\$33.00	\$4.06
UDTF Level 1	\$2.02	\$0.15	\$0.78	\$0.13	\$0.05	\$0.04	\$0.01	\$0.05	\$0.01	\$3.24	\$0.58	\$0.04	\$0.04	n/a	\$0.10	\$0.76	\$33.00	\$4.00
Pre-Apprentice	\$2.02	n/a	\$0.78	\$0.13	\$0.05	\$0.04	\$0.01	\$0.05	\$0.01	\$3.09	\$0.44	n/a	\$0.04	n/a	\$0.10	\$0.58	\$33.00	\$3.67

SCHEDULE "B6.3"

INDUSTRIAL - "OUTSIDE" LOWER MAINLAND/FRASER VALLEY (VANCOUVER ISLAND)

Schedule "B6.3" shall apply to all industrial which are located outside the Lower Mainland/Fraser Valley on Vancouver Island.

"Outside" Lower Mainland/Fraser Valley (Vancouver Island)

Effective April 28, 2024

				EMF	PLOYER	CONTRI	BUTIONS	5						MPLOYEE DE	DUCTIONS			Ī
Employee Classification	Benefit Plan	Pension Plan	JTS	CAF	AWCC	CIRP	JA PLan	всвсвти	D&A Society	Total Hourly Paid	Admin Dues (2%)	DC 38 Org Fund	CIRP	App Trade School	IUPAT Admin Dues	Total Hourly Deducted	Basic Monthly Dues	Total Hourly Remitted
Foreman	\$2.02	\$1.91	\$0.78	\$0.13	\$0.05	\$0.04	\$0.01	\$0.05	\$0.01	\$5.00	\$1.00	\$0.04	\$0.04	n/a	\$0.10	\$1.18	\$33.00	\$6.18
CJP	\$2.02	\$1.91	\$0.78	\$0.13	\$0.05	\$0.04	\$0.01	\$0.05	\$0.01	\$5.00	\$1.00	\$0.04	\$0.04	n/a	\$0.10	\$1.18	\$33.00	\$6.18
7 th Term App	\$2.02	\$0.23	\$0.78	\$0.13	\$0.05	\$0.04	\$0.01	\$0.05	\$0.01	\$3.32	\$0.90	\$0.04	\$0.04	\$1.00	\$0.10	\$2.08	\$33.00	\$5.40
6 th Term App	\$2.02	\$0.21	\$0.78	\$0.13	\$0.05	\$0.04	\$0.01	\$0.05	\$0.01	\$3.30	\$0.85	\$0.04	\$0.04	\$1.00	\$0.10	\$2.03	\$33.00	\$5.33
5 th Term App	\$2.02	\$0.20	\$0.78	\$0.13	\$0.05	\$0.04	\$0.01	\$0.05	\$0.01	\$3.29	\$0.80	\$0.04	\$0.04	\$1.00	\$0.10	\$1.98	\$33.00	\$5.27
4 th Term App	\$2.02	\$0.19	\$0.78	\$0.13	\$0.05	\$0.04	\$0.01	\$0.05	\$0.01	\$3.28	\$0.75	\$0.04	\$0.04	\$1.00	\$0.10	\$1.93	\$33.00	\$5.21
3 rd Term App	\$2.02	\$0.18	\$0.78	\$0.13	\$0.05	\$0.04	\$0.01	\$0.05	\$0.01	\$3.27	\$0.70	\$0.04	\$0.04	\$1.00	\$0.10	\$1.88	\$33.00	\$5.15
2 nd Term App	\$2.02	\$0.16	\$0.78	\$0.13	\$0.05	\$0.04	\$0.01	\$0.05	\$0.01	\$3.25	\$0.65	\$0.04	\$0.04	\$1.00	\$0.10	\$1.83	\$33.00	\$5.08
1 st Term App	\$2.02	\$0.15	\$0.78	\$0.13	\$0.05	\$0.04	\$0.01	\$0.05	\$0.01	\$3.24	\$0.60	\$0.04	\$0.04	\$1.00	\$0.10	\$1.78	\$33.00	\$5.02
UDTF Level 7	\$2.02	\$0.23	\$0.78	\$0.13	\$0.05	\$0.04	\$0.01	\$0.05	\$0.01	\$3.32	\$0.90	\$0.04	\$0.04	n/a	\$0.10	\$1.08	\$33.00	\$4.40
UDTF Level 6	\$2.02	\$0.21	\$0.78	\$0.13	\$0.05	\$0.04	\$0.01	\$0.05	\$0.01	\$3.30	\$0.85	\$0.04	\$0.04	n/a	\$0.10	\$1.03	\$33.00	\$4.33
UDTF Level 5	\$2.02	\$0.20	\$0.78	\$0.13	\$0.05	\$0.04	\$0.01	\$0.05	\$0.01	\$3.29	\$0.80	\$0.04	\$0.04	n/a	\$0.10	\$0.98	\$33.00	\$4.27
UDTF Level 4	\$2.02	\$0.19	\$0.78	\$0.13	\$0.05	\$0.04	\$0.01	\$0.05	\$0.01	\$3.28	\$0.75	\$0.04	\$0.04	n/a	\$0.10	\$0.93	\$33.00	\$4.21
UDTF Level 3	\$2.02	\$0.18	\$0.78	\$0.13	\$0.05	\$0.04	\$0.01	\$0.05	\$0.01	\$3.27	\$0.70	\$0.04	\$0.04	n/a	\$0.10	\$0.88	\$33.00	\$4.15
UDTF Level 2	\$2.02	\$0.16	\$0.78	\$0.13	\$0.05	\$0.04	\$0.01	\$0.05	\$0.01	\$3.25	\$0.65	\$0.04	\$0.04	n/a	\$0.10	\$0.83	\$33.00	\$4.08
UDTF Level 1	\$2.02	\$0.15	\$0.78	\$0.13	\$0.05	\$0.04	\$0.01	\$0.05	\$0.01	\$3.24	\$0.60	\$0.04	\$0.04	n/a	\$0.10	\$0.78	\$33.00	\$4.02
Pre-Apprentice	\$2.02	n/a	\$0.78	\$0.13	\$0.05	\$0.04	\$0.01	\$0.05	\$0.01	\$3.09	\$0.45	n/a	\$0.04	n/a	\$0.10	\$0.59	\$33.00	\$3.68



SCHEDULES "A1.3" - RESIDENTIAL, COMMERCIAL AND INSTITUTIONAL PROJECTS MINIMUM STRAIGHT TIME HOURLY WAGE RATES AND BREAKDOWN OF MONETARY PACKAGE

								Employer (Contribut	ions			
		Base	VP/SHP	Welfare	Pension			Training					Total
Employee Classifications:	%	Rate	8%	Trust	Plan	CAF	SBCFE	Fund	CIRP	JA Plan	BCBCBTU	D&A	Pacakage
Journeyperson													
Foreperson (FP)	115%	44.92	3.59	2.10	4.49	0.13	0.01	n/a	0.04	0.01	0.05	0.01	55.35
Certified (CJP)	100%	39.06	3.12	2.10	4.49	0.13	0.01	n/a	0.04	0.01	0.05	0.01	49.02
Uncertified Floorlayer (UCF)	90%	35.15	2.81	2.10	4.49	0.13	0.01	n/a	0.04	0.01	0.05	0.01	44.80
Apprentice or Semi Skilled Floorlayer	(SSF)												
7th Term or Level 7	90%	35.15	2.81	2.10	2.25	0.13	0.01	n/a	0.04	0.01	0.05	0.01	42.56
6th Term or Level 6	85%	33.20	2.66	2.10	2.25	0.13	0.01	n/a	0.04	0.01	0.05	0.01	40.46
5th Term or Level 5	80%	31.25	2.50	2.10	2.25	0.13	0.01	n/a	0.04	0.01	0.05	0.01	38.35
4th Term or Level 4	70%	27.34	2.19	2.10	2.25	0.13	0.01	n/a	0.04	0.01	0.05	0.01	34.13
3rd Term or Level 3	65%	25.39	2.03	2.10	2.25	0.13	0.01	n/a	0.04	0.01	0.05	0.01	32.02
2nd Term or Level 2	60%	23.44	1.88	2.10	2.25	0.13	0.01	n/a	0.04	0.01	0.05	0.01	29.92
1st Term or Level 1	55%	21.48	1.72	2.10	2.25	0.13	0.01	n/a	0.04	0.01	0.05	0.01	27.80
Material Handler (MH)	50%	19.53	1.56	2.10	n/a	0.13	0.01	n/a	0.04	0.01	0.05	0.01	23.44

SCHEDULES "A2.3" - INDUSTRIAL PROJECTS MINIMUM STRAIGHT TIME HOURLY WAGE RATES AND BREAKDOWN OF MONETARY PACKAGE

								Employer C	Contribut	ions			
		Base	VP/SHP	Welfare	Pension			Training					Total
Employee Classifications:	%	Rate	12%	Trust	Plan	CAF	SBCFE	Fund	CIRP	JA Plan	BCBCBTU	D&A	Pacakage
Journeyperson													
Foreperson (FP)	115%	53.48	6.42	2.10	4.49	0.13	0.01	n/a	0.04	0.01	0.05	0.01	66.74
Certified (CJP)	100%	46.50	5.58	2.10	4.49	0.13	0.01	n/a	0.04	0.01	0.05	0.01	58.92
Uncertified Floorlayer (UCF)	90%	41.85	5.02	2.10	4.49	0.13	0.01	n/a	0.04	0.01	0.05	0.01	53.71
Apprentice or Semi Skilled Floorlayer	(SSF)												
7th Term or Level 7	90%	41.85	5.02	2.10	2.25	0.13	0.01	n/a	0.04	0.01	0.05	0.01	51.47
6th Term or Level 6	85%	39.53	4.74	2.10	2.25	0.13	0.01	n/a	0.04	0.01	0.05	0.01	48.87
5th Term or Level 5	80%	37.20	4.46	2.10	2.25	0.13	0.01	n/a	0.04	0.01	0.05	0.01	46.26
4th Term or Level 4	70%	32.55	3.91	2.10	2.25	0.13	0.01	n/a	0.04	0.01	0.05	0.01	41.06
3rd Term or Level 3	65%	30.23	3.63	2.10	2.25	0.13	0.01	n/a	0.04	0.01	0.05	0.01	38.46
2nd Term or Level 2	55%	25.58	3.07	2.10	2.25	0.13	0.01	n/a	0.04	0.01	0.05	0.01	33.25
1st Term or Level 1	50%	23.25	2.79	2.10	2.25	0.13	0.01	n/a	0.04	0.01	0.05	0.01	30.64
Material Handler (MH)	45%	20.93	2.51	2.10	n/a	0.13	0.01	n/a	0.04	0.01	0.05	0.01	25.79

SCHEDULE "B1.3" - RESIDENTIAL, COMMERCIAL AND INSTITUTIONAL PROJECTS EMPLOYER CONTRIBUTIONS AND EMPLOYEE DEDUCTIONS

					Emplo	yee Classific	ations				
* Employer Contributions (Hourly):	FP	CJP	UCF	7	6	5	4	3	2	1	МН
Floorlayers Industry Welfare Trust	2.10	2.10	2.10	2.10	2.10	2.10	2.10	2.10	2.10	2.10	2.10
Floorlayers Industry Pension Plan	4.49	4.49	4.49	2.25	2.25	2.25	2.25	2.25	2.25	2.25	n/a
CAF (Contract Administration Fund)	0.13	0.13	0.13	0.13	0.13	0.13	0.13	0.13	0.13	0.13	0.13
SBCFE (Society of BC Floorcovering Employers)	0.01	0.01	0.01	0.01	0.01	0.01	0.01	0.01	0.01	0.01	0.01
Training Fund	n/a	n/a	n/a	n/a	n/a	n/a	n/a	n/a	n/a	n/a	n/a
CIRP (Rehabilitation Plan)	0.04	0.04	0.04	0.04	0.04	0.04	0.04	0.04	0.04	0.04	0.04
JA Plan	0.01	0.01	0.01	0.01	0.01	0.01	0.01	0.01	0.01	0.01	0.01
BCBCBTU Fund	0.05	0.05	0.05	0.05	0.05	0.05	0.05	0.05	0.05	0.05	0.05
D&A Policy	0.01	0.01	0.01	0.01	0.01	0.01	0.01	0.01	0.01	0.01	0.01
* <u>Total Employer Contributions</u> (Hourly)	6.84	6.84	6.84	4.60	4.60	4.60	4.60	4.60	4.60	4.60	2.35
* Employee Deductions (Hourly):											
Union Dues and Administration	0.99	0.99	0.99	0.99	0.99	0.99	0.99	0.99	0.99	0.99	0.99
Union Training Fund	0.40	0.40	0.40	0.40	0.40	0.40	0.40	0.40	0.40	0.40	0.40
CIRP (Rehabilitation Plan)	0.04	0.04	0.04	0.04	0.04	0.04	0.04	0.04	0.04	0.04	0.04
* Total Employee Deductions (Hourly)	1.43	1.43	1.43	1.43	1.43	1.43	1.43	1.43	1.43	1.43	1.43
* Total Hourly Remittance	8.27	8.27	8.27	6.03	6.03	6.03	6.03	6.03	6.03	6.03	3.78
† Employee Deductions (Monthly):											
† Monthly Dues (Lump Sum)	25.00	25.00	25.00	20.00	20.00	20.00	20.00	20.00	20.00	20.00	20.00

^{*} All Employer contributions and a employee deductions shall be calculated on the basis of hours worked

[†] The Employer shall deduct the required lump sum monthly dues from the first pay cheque issued to each employee every month.


SCHEDULE "B2.3" - INDUSTRIAL PROJECTS EMPLOYER CONTRIBUTIONS AND EMPLOYEE DEDUCTIONS

Effective April 20, 2024											
					Emplo	yee Classifi	cations				
Employer Contributions (Hourly):	FP	CJP	UCF	7	6	5	4	3	2	1	МН
*Floorlayers Industry Welfare Trust	2.10	2.10	2.10	2.10	2.10	2.10	2.10	2.10	2.10	2.10	2.10
*Floorlayers Industry Pension Plan	4.49	4.49	4.49	2.25	2.25	2.25	2.25	2.25	2.25	2.25	n/a
†CAF (Contract Administration Fund)	0.13	0.13	0.13	0.13	0.13	0.13	0.13	0.13	0.13	0.13	0.13
†SBCFE (Society of BC Floorcovering Employers	0.01	0.01	0.01	0.01	0.01	0.01	0.01	0.01	0.01	0.01	0.01
†Training Fund	n/a	n/a	n/a	n/a	n/a	n/a	n/a	n/a	n/a	n/a	n/a
†CIRP (Rehabilitation Plan)	0.04	0.04	0.04	0.04	0.04	0.04	0.04	0.04	0.04	0.04	0.04
†JA Plan	0.01	0.01	0.01	0.01	0.01	0.01	0.01	0.01	0.01	0.01	0.01
†BCBCBTU Fund	0.05	0.05	0.05	0.05	0.05	0.05	0.05	0.05	0.05	0.05	0.05
†D&A Policy	0.01	0.01	0.01	0.01	0.01	0.01	0.01	0.01	0.01	0.01	0.01
<u>Total Employer Contributions</u> (Hourly)	6.84	6.84	6.84	4.60	4.60	4.60	4.60	4.60	4.60	4.60	2.35
Employee Deductions (Hourly):											
*Union Dues and Administration	0.99	0.99	0.99	0.99	0.99	0.99	0.99	0.99	0.99	0.99	0.99
*Union Training Fund	0.40	0.40	0.40	0.40	0.40	0.40	0.40	0.40	0.40	0.40	0.40
†CIRP (Rehabilitation Plan)	0.04	0.04	0.04	0.04	0.04	0.04	0.04	0.04	0.04	0.04	0.04
Total Employee Deductions (Hourly)	1.43	1.43	1.43	1.43	1.43	1.43	1.43	1.43	1.43	1.43	1.43
Total Hourly Remittance											
Straight Time Hours	8.27	8.27	8.27	6.03	6.03	6.03	6.03	6.03	6.03	6.03	3.78
1.5X OT Hours 2X OT Hours	12.26 16.25	12.26 16.25	12.26 16.25	8.90 11.77	5.53 7.27						
	10.23	10.23	10.23	11.//	11.//	11.//	11.//	11.//	11.//	11.//	1.21
‡ Employee Deductions (Monthly):											
‡ Monthly Dues (Lump Sum)	25.00	25.00	25.00	20.00	20.00	20.00	20.00	20.00	20.00	20.00	20.00

^{*} Employer contributions and employee deductions which are based on hours earned

[†] Employer contributions and employee deductions which are based on hours worked

[‡] The Employer shall deduct the required lump sum monthly dues from the first pay cheque issued to each employee every month.



Glaziers Local 1527 Standard ICI Agreement - Lower Mainland

			October 29	9, 2023			April 28,	2024							
Breakdown of Mone	tary Package	Straight Time Hourly Wage Rate	Vacation & Holiday Pay (10%)	Total Employer Contributions *	Total Monetary Package	Straight Time Hourly Wage Rate	Vacation & Holiday Pay (10%)	Total Employer Contributions *	Total Monetary Package						
"A" Foreperson	117%	\$46.51	\$4.65	\$5.26	\$56.42	\$48.15	\$4.82	\$5.76	\$58.73						
Foreperson	112%	\$44.52	\$4.45	\$5.26	\$54.23	\$46.09	e & Total Employer Total Monetar Rate Holiday Pay Contributions * Package (10%)								
Chargehand	104%	\$41.34	\$4.13	\$5.26	\$50.73	\$42.80	\$4.28	\$5.76	\$52.84						
Pre-Qualified Swing Stage ¹	100% + See Note	\$41.75	\$4.18	\$5.26	\$51.19	\$43.65	\$4.37	\$5.76	\$53.78						
Journeyperson	100%	\$39.75	\$3.98	\$5.26	\$48.99	\$41.15	\$4.12	\$5.76	\$51.03						
Apprentices:															
4 th Year - 2 nd 6 months	80%	\$31.80	\$3.18	\$5.26	\$40.24	\$32.92	\$3.29	\$5.76	\$41.97						
4 th Year - 1 st 6 months	75%	\$29.81	\$2.98	\$5.26	\$38.05	\$30.86	\$3.09	\$5.76	\$39.71						
3 rd Year	70%	\$27.83	\$2.78	\$5.26	\$35.87	\$28.81	\$2.88	\$5.76	\$37.45						
2 nd Year	65%	\$25.84	\$2.58	\$5.26	\$33.68	\$26.75	\$2.68	\$5.76	\$35.19						
1 st Year - 2 nd 6 months	60%	\$23.85	\$2.39	\$5.26	\$31.50	\$24.69	\$2.47	\$5.76	\$32.92						
1 st Year - 1 st 6 months	55%	\$21.86	\$2.19	\$5.26	\$29.31	\$22.63	\$2.26	\$5.76	\$30.65						
Pre-Apprentice ¹	45%	\$17.89	\$1.79	\$1.82	\$21.50	\$18.52	\$2.68 \$5.76 \$35.19 \$4.69 \$2.47 \$5.76 \$32.92 \$2.63 \$2.26 \$5.76 \$30.65 \$3.52 \$1.85 \$1.82 \$22.19 \$9.90 \$4.99 \$5.76 \$60.65 \$7.77 \$4.78 \$5.76 \$58.31 \$4.36 \$4.44 \$5.76 \$54.56 \$5.15 \$4.52 \$5.76 \$55.43 \$2.65 \$4.27 \$5.76 \$52.68								
AGMT Rates															
"A" Foreperson	117%	\$48.85	\$4.89	\$5.26	\$59.00	\$49.90	\$4.99	\$5.76	\$60.65						
Foreperson	112%	\$46.76	\$4.68	\$5.26	\$56.70	\$47.77	\$4.78	\$5.76	\$58.31						
Chargehand	104%	\$43.42	\$4.34	\$5.26	\$53.02	\$44.36	\$4.44	\$5.76	\$54.56						
Pre-Qualified Swing Stage ¹	100% + See Note	\$43.75	\$4.38	\$5.26	\$53.39	\$45.15	\$4.52	\$5.76	\$55.43						
Journeyperson ²	100% + See Note	\$41.75	\$4.18	\$5.26	\$51.19	\$42.65	\$4.27	\$5.76	\$52.68						
4 th Year - 2 nd 6 months	80%	\$34.40	\$3.44	\$5.26	\$43.10	\$34.12	\$3.41	\$5.76	\$43.29						
Employer Contri	ibutions		October 29												
Health & Welfare ³	W		\$2.0				\$2.0								
Pension ³	E		\$1.0				\$1.5								
Group RRSP ³	E		\$1.0				\$1.0								
Contract Administration	W		\$0.1	3			\$0.1	3							
Rehabilitation	W		\$0.0	4			\$0.0	4							
BCBCBTU	W		\$0.0	5			\$0.0	5							
Joint Trade Society Fund	W		\$1.0	1			\$1.0	1							
D&A Policy	W		\$0.0	1			\$0.0	1							
Health & Welfare - Pre-Apprentice Only	y ³ W		\$0.5	-			\$0.5								
			er than Pre-App	Pre-App			r than Pre-App		prentice						
* Total Employer Contributions - Straig			5.26	\$1.			5.76		.82						
Total Employer Contributions - 1.5X Ov	ertime Hours		6.26	\$1.			7.01		.82						
Total Employer Contributions - 2X Over	time Hours	\$	7.26	\$1.	82	\$8	3.26	\$1	.82						

^{1.} Swing Stage Premium Increases to \$2.50 effective May April 28, 2024 and \$3.00 May 4, 2025.

^{2.} AGMT Premium \$1.00 for the Journeyperson Effective May 28, 2023, \$1.50 April 28, 2024, \$2.00 May 4, 2025.

^{3.} Pre-Apprentice - Health & Welfare, Pension and Group RRSP Contributions not required. Contributions in lieu of Health & Welfare in the amount of \$0.58/hour worked

Glaziers Local 1527 Standard ICI Agreement - Lower Mainland

		October 29	9, 2023		April 28, 2024					
Employee Deductions	2% Admin Dues + Org Fund	JTS + Rehabilitation Fund + IUPAT Admin Dues (Int'I)	BC Building Trades	Apprenticeship Trade School	2% Admin Dues + Org Fund	JTS + Rehabilitation Fund + IUPAT Admin Dues (Int'l)	BC Building Trades	Apprenticeship Trade School		
	E	W	W	W	E	W	W	W		
"A" Foreperson	\$0.97	\$0.38	\$0.06	n/a	\$1.00	\$0.38	\$0.06	n/a		
Foreperson	\$0.93	\$0.38	\$0.06	n/a	\$0.96	\$0.38	\$0.06	n/a		
Chargehand	\$0.87	\$0.38	\$0.06	n/a	\$0.90	\$0.38	\$0.06	n/a		
Pre-Qualified Swing Stage	\$0.88	\$0.38	\$0.06	n/a	\$0.91	\$0.38	\$0.06	n/a		
Journeyperson	\$0.84	\$0.38	\$0.06	n/a	\$0.86	\$0.38	\$0.06	n/a		
Apprentices:										
4 th Year - 2 nd 6 months	\$0.68	\$0.38	\$0.06	\$1.00	\$0.70	\$0.38	\$0.06	\$1.00		
4 th Year - 1 st 6 months	\$0.64	\$0.38	\$0.06	\$1.00	\$0.66	\$0.38	\$0.06	\$1.00		
3 rd Year	\$0.60	\$0.38	\$0.06	\$1.00	\$0.62	\$0.38	\$0.06	\$1.00		
2 nd Year	\$0.56	\$0.38	\$0.06	\$1.00	\$0.58	\$0.38	\$0.06	\$2.00		
1 st Year - 2 nd 6 months	\$0.52	\$0.38	\$0.06	\$1.00	\$0.53	\$0.38	\$0.06	\$3.00		
1 st Year - 1 st 6 months	\$0.48	\$0.38	\$0.06	\$1.00	\$0.49	\$0.38	\$0.06	\$4.00		
Pre-Apprentice ¹	\$0.36	\$0.14	n/a	n/a	\$0.37	\$0.14	n/a	n/a		
AGMT Rates										
"A" Foreperson	\$1.02	\$0.38	\$0.06	n/a	\$1.04	\$0.38	\$0.06	n/a		
Foreperson	\$0.98	\$0.38	\$0.06	n/a	\$1.00	\$0.38	\$0.06	n/a		
Chargehand	\$0.91	\$0.38	\$0.06	n/a	\$0.93	\$0.38	\$0.06	n/a		
Pre-Qualified Swing Stage ¹	\$0.92	\$0.38	\$0.06	n/a	\$0.94	\$0.38	\$0.06	n/a		
Journeyperson ²	\$0.88	\$0.38	\$0.06	n/a	\$0.89	\$0.38	\$0.06	n/a		
4 th Year - 2 nd 6 months	\$0.73	\$0.38	\$0.06	\$1.00	\$0.72	\$0.38	\$0.06	\$1.00		

	•	Total Employee Deductio	ns
	Straight Time Hours	1.5X Overtime Hours	2X Overtime Hours
"A" Foreperson	\$1.41	\$1.895	\$2.38
Foreperson	\$1.37	\$1.835	\$2.30
Chargehand			
Pre-Qualified Swing Stage	\$1.32	\$1.760	\$2.20
Journeyperson	\$1.28	\$1.700	\$2.12
Apprentices:			
4 th Year - 2 nd 6 months	\$2.12	\$2.460	\$2.80
4 th Year - 1 st 6 months	\$2.08	\$2.400	\$2.72
3 rd Year	\$2.04	\$2.340	\$2.64
2 nd Year	\$2.00	\$2.280	\$2.56
1 st Year - 2 nd 6 months	\$1.96	\$2.220	\$2.48
1 st Year - 1 st 6 months	\$1.92	\$2.160	\$2.40
Pre-Apprentice ¹	\$0.50	\$0.680	\$0.86
AGMT Rates			
"A" Foreperson	\$1.46	\$1.970	\$2.48
Foreperson	\$1.42	\$1.910	\$2.40
Chargehand	\$1.35	\$1.805	\$2.26
Pre-Qualified Swing Stage ¹	\$1.36	\$1.820	\$2.28
Journeyperson ²	\$1.32	\$1.760	\$2.20
4 th Year - 2 nd 6 months	\$2.17	\$2.535	\$2.90
Monthly Dues - All Classifications Except Pre-Apprentice		\$39.00	
Monthly Dues - Pre-Apprentice Classification		\$33.00	

Т	otal Employee Deductio	ns
Straight Time Hours	1.5X Overtime Hours	2X Overtime Hours
\$1.44	\$1.940	\$2.44
\$1.40	\$1.880	\$2.36
\$1.35	\$1.805	\$2.26
\$1.30	\$1.730	\$2.16
\$2.14	\$2.490	\$2.84
\$2.10	\$2.430	\$2.76
\$2.06	\$2.370	\$2.68
\$3.02	\$3.310	\$3.60
\$3.97	\$4.235	\$4.50
\$4.93	\$5.175	\$5.42
\$0.51	\$0.695	\$0.88
\$1.48	\$2.000	\$2.52
\$1.44	\$1.940	\$2.44
\$1.37	\$1.835	\$2.30
\$1.38	\$1.850	\$2.32
\$1.33	\$1.775	\$2.22
\$2.16	\$2.520	\$2.88
	\$39.00	
	\$33.00	

^{1.} Pre-Apprentice - Only Admin Dues and Rehabilitation Fund Deductions Required

Glaziers Local 1527 Standard ICI Agreement - Vancouver Island

		October 29, 2023				April 28, 2024			
Breakdown of Monetary	Breakdown of Monetary Package		Vacation & Holiday Pay (10%)	Total Employer Contributions *	Total Monetary Package	Straight Time Hourly Wage Rate	Vacation & Holiday Pay (10%)	Total Employer Contributions *	Total Monetary Package
"A" Foreperson	117%	\$45.24	\$4.52	\$5.51	\$55.27	\$46.82	\$4.68	\$6.01	\$57.51
Foreperson	112%	\$43.31	\$4.33	\$5.51	\$53.15	\$44.82	\$4.48	\$6.01	\$55.31
Chargehand	104%	\$40.22	\$4.02	\$5.51	\$49.75	\$41.62	\$4.16	\$6.01	\$51.79
Pre-Qualified Swing Stage ¹	100% + See Note	\$40.67	\$4.07	\$5.51	\$50.25	\$42.52	\$4.25	\$6.01	\$52.78
Journeyperson	100%	\$38.67	\$3.87	\$5.51	\$48.05	\$40.02	\$4.00	\$6.01	\$50.03
Apprentices:									
4 th Year - 2 nd 6 months	80%	\$30.94	\$3.09	\$5.51	\$39.54	\$32.02	\$3.20	\$6.01	\$41.23
4 th Year - 1 st 6 months	75%	\$29.00	\$2.90	\$5.51	\$37.41	\$30.02	\$3.00	\$6.01	\$39.03
3 rd Year	70%	\$27.07	\$2.71	\$5.51	\$35.29	\$28.01	\$2.80	\$6.01	\$36.82
2 nd Year	65%	\$25.14	\$2.51	\$5.51	\$33.16	\$26.01	\$2.60	\$6.01	\$34.62
1 st Year - 2 nd 6 months	60%	\$23.20	\$2.32	\$5.51	\$31.03	\$24.01	\$2.40	\$6.01	\$32.42
1 st Year - 1 st 6 months	55%	\$21.27	\$2.13	\$5.51	\$28.91	\$22.01	\$2.20	\$6.01	\$30.22
Pre-Apprentice ¹	45%	\$17.40	\$1.74	\$1.82	\$20.96	\$18.01	\$1.80	\$1.82	\$21.63
AGMT Rates									
"A" Foreperson	117%	\$46.41	\$4.64	\$5.51	\$56.56	\$48.58	\$4.86	\$6.01	\$59.45
Foreperson	112%	\$44.43	\$4.44	\$5.51	\$54.38	\$46.50	\$4.65	\$6.01	\$57.16
Chargehand	104%	\$41.26	\$4.13	\$5.51	\$50.90	\$43.18	\$4.32	\$6.01	\$53.51
Pre-Qualified Swing Stage ¹	100% + See Note	\$41.67	\$4.17	\$5.51	\$51.35	\$44.02	\$4.40	\$6.01	\$54.43
Journeyperson ²	100% + See Note	\$39.67	\$3.97	\$5.51	\$49.15	\$41.52	\$4.15	\$6.01	\$51.68
4 th Year - 2 nd 6 months	80%	\$31.74	\$3.17	\$5.51	\$40.42	\$33.22	\$3.32	\$6.01	\$42.55
Employer Contributi	ons		October 29	9, 2023			April 28,	2024	
Health & Welfare ³	W		\$2.02	2			\$2.0	2	
Pension ³	E		\$1.75	5			\$2.2	5	
Group RRSP ³	E		\$0.50)			\$0.5	0	
Contract Administration	W		\$0.13	3			\$0.1	3	
Rehabilitation	W	-	\$0.04	1			\$0.0	4	
BCBCBTU	W		\$0.05	5			\$0.0	5	
Joint Trade Society Fund	W		\$1.03				\$1.0		
D&A Policy	W		\$0.03	1			\$0.0	1	
Health & Welfare - Pre-Apprentice Only ³	W		\$0.58	3			\$0.5	8	
		Classes Othe	er than Pre-App	Pre-App	orentice	Classes Othe	er than Pre-App	Pre-App	orentice
* Total Employer Contributions - Straight T	ime Hours	\$	5.51	\$1	82	\$6.01		\$1	.82
Total Employer Contributions - 1.5X Overtin			5.635	\$1		\$7.385 \$1.82			
Total Employer Contributions - 2X Overtime	e Hours	\$	7.76	\$1	82	\$	8.76	\$1	.82

^{1.} Swing Stage Premium Increases to \$2.50 effective May April 28, 2024 and \$3.00 May 4, 2025.

^{2.} AGMT Premium \$1.00 for the Journeyperson Effective May 28, 2023, \$1.50 April 28, 2024, \$2.00 May 4, 2025.

^{3.} Pre-Apprentice - Health & Welfare, Pension and Group RRSP Contributions not required. Contributions in lieu of Health & Welfare in the amount of \$0.58/hour worked

Glaziers Local 1527 Standard ICI Agreement - Vancouver Island

		October 2	9, 2023		April 28, 2024					
Employee Deductions	2% Admin Dues + Org Fund	JTS + Rehabilitation Fund + IUPAT Admin Dues (Int'l)	BC Building Trades	Apprenticeship Trade School	2% Admin Dues + Org Fund	JTS + Rehabilitation Fund + IUPAT Admin Dues (Int'I)	BC Building Trades	Apprenticeship Trade School		
	Е	W	W	W	E	W	W	W		
"A" Foreperson	\$0.94	\$0.38	\$0.06	n/a	\$0.98	\$0.38	\$0.06	n/a		
Foreperson	\$0.91	\$0.38	\$0.06	n/a	\$0.94	\$0.38	\$0.06	n/a		
Chargehand	\$0.84	\$0.38	\$0.06	n/a	\$0.87	\$0.38	\$0.06	n/a		
Pre-Qualified Swing Stage	\$0.85	\$0.38	\$0.06	n/a	\$0.89	\$0.38	\$0.06	n/a		
Journeyperson	\$0.81	\$0.38	\$0.06	n/a	\$0.84	\$0.38	\$0.06	n/a		
Apprentices:										
4 th Year - 2 nd 6 months	\$0.66	\$0.38	\$0.06	\$1.00	\$0.68	\$0.38	\$0.06	\$1.00		
4 th Year - 1 st 6 months	\$0.62	\$0.38	\$0.06	\$1.00	\$0.64	\$0.38	\$0.06	\$1.00		
3 rd Year	\$0.58	\$0.38	\$0.06	\$1.00	\$0.60	\$0.38	\$0.06	\$1.00		
2 nd Year	\$0.54	\$0.38	\$0.06	\$1.00	\$0.56	\$0.38	\$0.06	\$1.00		
1 st Year - 2 nd 6 months	\$0.50	\$0.38	\$0.06	\$1.00	\$0.52	\$0.38	\$0.06	\$1.00		
1 st Year - 1 st 6 months	\$0.47	\$0.38	\$0.06	\$1.00	\$0.48	\$0.38	\$0.06	\$1.00		
Pre-Apprentice ¹	\$0.35	\$0.14	n/a	n/a	\$0.36	\$0.14	n/a	n/a		
AGMT Rates										
"A" Foreperson	\$0.97	\$0.38	\$0.06	n/a	\$1.01	\$0.38	\$0.06	n/a		
Foreperson	\$0.93	\$0.38	\$0.06	n/a	\$0.97	\$0.38	\$0.06	n/a		
Chargehand	\$0.87	\$0.38	\$0.06	n/a	\$0.90	\$0.38	\$0.06	n/a		
Pre-Qualified Swing Stage ¹	\$0.87	\$0.38	\$0.06	n/a	\$0.92	\$0.38	\$0.06	n/a		
Journeyperson ²	\$0.83	\$0.38	\$0.06	n/a	\$0.87	\$0.38	\$0.06	n/a		
4 th Year - 2 nd 6 months	\$0.67	\$0.38	\$0.06	\$1.00	\$0.70	\$0.38	\$0.06	\$1.00		

	•	Total Employee Deductio	ns
	Straight Time Hours	1.5X Overtime Hours	2X Overtime Hours
"A" Foreperson	\$1.38	\$1.850	\$2.32
Foreperson	\$1.35	\$1.805	\$2.26
Chargehand	\$1.28	\$1.700	\$2.12
Pre-Qualified Swing Stage	\$1.29	\$1.715	\$2.14
Journeyperson	\$1.25	\$1.655	\$2.06
Apprentices:			
4 th Year - 2 nd 6 months	\$2.10	\$2.430	\$2.76
4 th Year - 1 st 6 months	\$2.06	\$2.370	\$2.68
3 rd Year	\$2.02	\$2.310	\$2.60
2 nd Year	\$1.98	\$2.250	\$2.52
1 st Year - 2 nd 6 months	\$1.94	\$2.190	\$2.44
1 st Year - 1 st 6 months	\$1.91	\$2.145	\$2.38
Pre-Apprentice ¹	\$0.49	\$0.665	\$0.84
AGMT Rates			
"A" Foreperson	\$1.41	\$1.895	\$2.38
Foreperson	\$1.37	\$1.835	\$2.30
Chargehand	\$1.31	\$1.745	\$2.18
Pre-Qualified Swing Stage ¹	\$1.31	\$1.745	\$2.18
Journeyperson ²	\$1.27	\$1.685	\$2.10
4 th Year - 2 nd 6 months	\$2.11	\$2.445	\$2.78
Monthly Dues - All Classifications Except Pre-Apprentice		\$39.00	
Monthly Dues - Pre-Apprentice Classification		\$33.00	

Т	Total Employee Deductions								
Straight Time Hours	1.5X Overtime Hours	2X Overtime Hours							
\$1.42	\$1.910	\$2.40							
\$1.38	\$1.850	\$2.32							
\$1.31	\$1.745	\$2.18							
\$1.33	\$1.775	\$2.22							
\$1.28	\$1.700	\$2.12							
\$2.12	\$2.460	\$2.80							
\$2.08	\$2.400	\$2.72							
\$2.04	\$2.340	\$2.64							
\$2.00	\$2.280	\$2.56							
\$1.96	\$2.220	\$2.48							
\$1.92	\$2.160	\$2.40							
\$0.50	\$0.680	\$0.86							
\$1.45	\$1.955	\$2.46							
\$1.41	\$1.895	\$2.38							
\$1.34	\$1.790	\$2.24							
\$1.36	\$1.820	\$2.28							
\$1.31	\$1.745	\$2.18							
\$2.14	\$2.490	\$2.84							
	\$39.00								
	\$33.00								

^{1.} Pre-Apprentice - Only Admin Dues and Rehabilitation Fund Deductions Required

Glaziers Local 1527 Standard ICI Agreement - Lower Mainland - Industrial PLA Projects ONLY

			October 2	9, 2023		April 28, 2024			
Breakdown of Mone	etary Package	Straight Time Hourly Wage Rate	Vacation & Holiday Pay (10%)	Total Employer Contributions *	Total Monetary Package	Straight Time Hourly Wage Rate	Vacation & Holiday Pay (10%)	Total Employer Contributions *	Total Monetary Package
"A" Foreperson	117%	\$53.48	\$5.35	\$5.26	\$64.09	\$55.36	\$5.54	\$5.76	\$66.66
Foreperson	112%	\$51.20	\$5.12	\$5.26	\$61.58	\$53.00	\$5.30	\$5.76	\$64.06
Chargehand	104%	\$47.54	\$4.75	\$5.26	\$57.55	\$49.21	\$4.92	\$5.76	\$59.89
Pre-Qualified Swing Stage ¹	100% + See Note	\$47.71	\$4.77	\$5.26	\$57.74	\$49.82	\$4.98	\$5.76	\$60.56
Journeyperson	100%	\$45.71	\$4.57	\$5.26	\$55.54	\$47.32	\$4.73	\$5.76	\$57.81
Apprentices:									
4 th Year - 2 nd 6 months	80%	\$36.57	\$3.66	\$5.26	\$45.49	\$37.86	\$3.79	\$5.76	\$47.41
4 th Year - 1 st 6 months	75%	\$34.28	\$3.43	\$5.26	\$42.97	\$35.49	\$3.55	\$5.76	\$44.80
3 rd Year	70%	\$32.00	\$3.20	\$5.26	\$40.46	\$33.12	\$3.31	\$5.76	\$42.19
2 nd Year	65%	\$29.71	\$2.97	\$5.26	\$37.94	\$30.76	\$3.08	\$5.76	\$39.60
1 st Year - 2 nd 6 months	60%	\$27.43	\$2.74	\$5.26	\$35.43	\$28.39	\$2.84	\$5.76	\$36.99
1 st Year - 1 st 6 months	55%	\$25.14	\$2.51	\$5.26	\$32.91	\$26.03	\$2.60	\$5.76	\$34.39
Pre-Apprentice ¹	45%	\$20.57	\$2.06	\$1.82	\$24.45	\$21.29	\$2.13	\$1.82	\$25.24
AGMT Rates									
"A" Foreperson	117%	\$54.65	\$5.47	\$5.26	\$65.38	\$57.12	\$5.71	\$5.76	\$68.59
Foreperson	112%	\$52.32	\$5.23	\$5.26	\$62.81	\$54.68	\$5.47	\$5.76	\$65.91
Chargehand	104%	\$48.58	\$4.86	\$5.26	\$58.70	\$50.77	\$5.08	\$5.76	\$61.61
Pre-Qualified Swing Stage ¹	100% + See Note	\$48.71	\$4.87	\$5.26	\$58.84	\$51.32	\$5.13	\$5.76	\$62.21
Journeyperson ²	100% + See Note	\$46.71	\$4.67	\$5.26	\$56.64	\$48.82	\$4.88	\$5.76	\$59.46
4 th Year - 2 nd 6 months	80%	\$37.37	\$3.74	\$5.26	\$46.37	\$39.06	\$3.91	\$5.76	\$48.73
Employer Conti	ibutions		October 2				April 28,		
Health & Welfare ³	W		\$2.0				\$2.0		
Pension ³	E		\$1.0				\$1.5		
Group RRSP ³	E		\$1.0				\$1.0		
Contract Administration	W		\$0.1				\$0.1		
Rehabilitation	W		\$0.0	4			\$0.0		
BCBCBTU	W		\$0.0	5			\$0.0	5	
Joint Trade Society Fund	W		\$1.0				\$1.0		
D&A Policy	W		\$0.0	1			\$0.0	1	
Health & Welfare - Pre-Apprentice On	ly ³ W		\$0.5				\$0.5	-	
			er than Pre-App		prentice		r than Pre-App		prentice
* Total Employer Contributions - Strai			5.26	\$1.			5.76		.82
Total Employer Contributions - 1.5X O			6.26		82		7.01		.82
Total Employer Contributions - 2X Ove	rtime Hours	\$	7.26	\$1.82		\$8.26		\$1.82	

^{1.} Swing Stage Premium Increases to \$2.50 effective May April 28, 2024 and \$3.00 May 4, 2025.

^{2.} AGMT Premium \$1.00 for the Journeyperson Effective May 28, 2023, \$1.50 April 28, 2024, \$2.00 May 4, 2025.

^{3.} Pre-Apprentice - Health & Welfare, Pension and Group RRSP Contributions not required. Contributions in lieu of Health & Welfare in the amount of \$0.58/hour worked

Glaziers Local 1527 Standard ICI Agreement - Lower Mainland - Industrial PLA Projects ONLY

		October 29	9, 2023		April 28, 2024				
Employee Deductions	2% Admin Dues + Org Fund	JTS + Rehabilitation Fund + IUPAT Admin Dues (Int'l)	BC Building Trades	Apprenticeship Trade School	2% Admin Dues + Org Fund	JTS + Rehabilitation Fund + IUPAT Admin Dues (Int'I)	BC Building Trades	Apprenticeship Trade School	
	E	W	W	W	E	W	W	W	
"A" Foreperson	\$1.11	\$0.38	\$0.06	n/a	\$1.15	\$0.38	\$0.06	n/a	
Foreperson	\$1.06	\$0.38	\$0.06	n/a	\$1.10	\$0.38	\$0.06	n/a	
Chargehand	\$0.99	\$0.38	\$0.06	n/a	\$1.02	\$0.38	\$0.06	n/a	
Pre-Qualified Swing Stage	\$0.99	\$0.38	\$0.06	n/a	\$1.04	\$0.38	\$0.06	n/a	
Journeyperson	\$0.95	\$0.38	\$0.06	n/a	\$0.99	\$0.38	\$0.06	n/a	
Apprentices:									
4 th Year - 2 nd 6 months	\$0.77	\$0.38	\$0.06	\$1.00	\$0.80	\$0.38	\$0.06	\$1.00	
4 th Year - 1 st 6 months	\$0.73	\$0.38	\$0.06	\$1.00	\$0.75	\$0.38	\$0.06	\$1.00	
3 rd Year	\$0.68	\$0.38	\$0.06	\$1.00	\$0.70	\$0.38	\$0.06	\$1.00	
2 nd Year	\$0.63	\$0.38	\$0.06	\$1.00	\$0.66	\$0.38	\$0.06	\$1.00	
1 st Year - 2 nd 6 months	\$0.59	\$0.38	\$0.06	\$1.00	\$0.61	\$0.38	\$0.06	\$1.00	
1 st Year - 1 st 6 months	\$0.54	\$0.38	\$0.06	\$1.00	\$0.56	\$0.38	\$0.06	\$1.00	
Pre-Apprentice ¹	\$0.41	\$0.14	n/a	n/a	\$0.43	\$0.14	n/a	n/a	
AGMT Rates									
"A" Foreperson	\$1.13	\$0.38	\$0.06	n/a	\$1.18	\$0.38	\$0.06	n/a	
Foreperson	\$1.09	\$0.38	\$0.06	n/a	\$1.13	\$0.38	\$0.06	n/a	
Chargehand	\$1.01	\$0.38	\$0.06	n/a	\$1.06	\$0.38	\$0.06	n/a	
Pre-Qualified Swing Stage ¹	\$1.01	\$0.38	\$0.06	n/a	\$1.07	\$0.38	\$0.06	n/a	
Journeyperson ²	\$0.97	\$0.38	\$0.06	n/a	\$1.02	\$0.38	\$0.06	n/a	
4 th Year - 2 nd 6 months	\$0.79	\$0.38	\$0.06	\$1.00	\$0.82	\$0.38	\$0.06	\$1.00	

		Total Employee Deductions						
	Straight Time Hours	1.5X Overtime Hours	2X Overtime Hours					
"A" Foreperson	\$1.55	\$2.105	\$2.66					
Foreperson	\$1.50	\$2.030	\$2.56					
Chargehand	\$1.43	\$1.925	\$2.42					
Pre-Qualified Swing Stage	\$1.43	\$1.925	\$2.42					
Journeyperson	\$1.39	\$1.865	\$2.34					
Apprentices:								
4 th Year - 2 nd 6 months	\$2.21	\$2.595	\$2.98					
4 th Year - 1 st 6 months	\$2.17	\$2.535	\$2.90					
3 rd Year	\$2.12	\$2.460	\$2.80					
2 nd Year	\$2.07	\$2.385	\$2.70					
1 st Year - 2 nd 6 months	\$2.03	\$2.325	\$2.62					
1 st Year - 1 st 6 months	\$1.98	\$2.250	\$2.52					
Pre-Apprentice ¹	\$0.55	\$0.755	\$0.96					
AGMT Rates								
"A" Foreperson	\$1.57	\$2.135	\$2.70					
Foreperson	\$1.53	\$2.075	\$2.62					
Chargehand	\$1.45	\$1.955	\$2.46					
Pre-Qualified Swing Stage ¹	\$1.45	\$1.955	\$2.46					
Journeyperson ²	\$1.41	\$1.895	\$2.38					
4 th Year - 2 nd 6 months	\$2.23	\$2.625	\$3.02					
Monthly Dues - All Classifications Except Pre-Apprentice		\$39.00						
Monthly Dues - Pre-Apprentice Classification		\$33.00						

		•
Т	otal Employee Deductio	ns
Straight Time Hours	1.5X Overtime Hours	2X Overtime Hours
\$1.59	\$2.165	\$2.74
\$1.54	\$2.090	\$2.64
\$1.46	\$1.970	\$2.48
\$1.48	\$2.000	\$2.52
\$1.43	\$1.925	\$2.42
\$2.24	\$2.640	\$3.04
\$2.19	\$2.565	\$2.94
\$2.14	\$2.490	\$2.84
\$2.10	\$2.430	\$2.76
\$2.05	\$2.355	\$2.66
\$2.00	\$2.280	\$2.56
\$0.57	\$0.785	\$1.00
\$1.62	\$2.210	\$2.80
\$1.57	\$2.135	\$2.70
\$1.50	\$2.030	\$2.56
\$1.51	\$2.045	\$2.58
\$1.46	\$1.970	\$2.48
\$2.26	\$2.670	\$3.08
	\$39.00	
	\$33.00	

^{1.} Pre-Apprentice - Only Admin Dues and Rehabilitation Fund Deductions Required

Glaziers Local 1527 Standard ICI Agreement - Vancouver Island - Industrial PLA Projects ONLY

		October 29, 2023				April 28, 2024				
Breakdown of Mone	tary Package	Straight Time Hourly Wage Rate	Vacation & Holiday Pay (10%)	Total Employer Contributions *	Total Monetary Package	Straight Time Hourly Wage Rate	Vacation & Holiday Pay (10%)	Total Employer Contributions *	Total Monetary Package	
"A" Foreperson	117%	\$52.03	\$5.20	\$5.51	\$62.74	\$53.84	\$5.38	\$6.01	\$65.23	
Foreperson	112%	\$49.81	\$4.98	\$5.51	\$60.30	\$51.54	\$5.15	\$6.01	\$62.70	
Chargehand	104%	\$46.25	\$4.63	\$5.51	\$56.39	\$47.86	\$4.79	\$6.01	\$58.66	
Pre-Qualified Swing Stage ¹	100% + See Note	\$46.47	\$4.65	\$5.51	\$56.63	\$48.52	\$4.85	\$6.01	\$59.38	
Journeyperson	100%	\$44.47	\$4.45	\$5.51	\$54.43	\$46.02	\$4.60	\$6.01	\$56.63	
Apprentices:										
4 th Year - 2 nd 6 months	80%	\$35.58	\$3.56	\$5.51	\$44.65	\$36.82	\$3.68	\$6.01	\$46.51	
4 th Year - 1 st 6 months	75%	\$33.35	\$3.34	\$5.51	\$42.20	\$34.52	\$3.45	\$6.01	\$43.98	
3 rd Year	70%	\$31.13	\$3.11	\$5.51	\$39.75	\$32.21	\$3.22	\$6.01	\$41.44	
2 nd Year	65%	\$28.91	\$2.89	\$5.51	\$37.31	\$29.91	\$2.99	\$6.01	\$38.91	
1 st Year - 2 nd 6 months	60%	\$26.68	\$2.67	\$5.51	\$34.86	\$27.61	\$2.76	\$6.01	\$36.38	
1 st Year - 1 st 6 months	55%	\$24.46	\$2.45	\$5.51	\$32.42	\$25.31	\$2.53	\$6.01	\$33.85	
Pre-Apprentice ¹	45%	\$20.01	\$2.00	\$1.82	\$23.83	\$20.71	\$2.07	\$1.82	\$24.60	
AGMT Rates										
"A" Foreperson	117%	\$53.20	\$5.32	\$5.51	\$64.03	\$55.60	\$5.56	\$6.01	\$67.17	
Foreperson	112%	\$50.93	\$5.09	\$5.51	\$61.53	\$53.22	\$5.32	\$6.01	\$64.55	
Chargehand	104%	\$47.29	\$4.73	\$5.51	\$57.53	\$49.42	\$4.94	\$6.01	\$60.37	
Pre-Qualified Swing Stage ¹	100% + See Note	\$47.47	\$4.75	\$5.51	\$57.73	\$50.02	\$5.00	\$6.01	\$61.03	
Journeyperson ²	100% + See Note	\$45.47	\$4.55	\$5.51	\$55.53	\$47.52	\$4.75	\$6.01	\$58.28	
4 th Year - 2 nd 6 months	80%	\$36.38	\$3.64	\$5.51	\$45.53	\$38.02	\$3.80	\$6.01	\$47.83	
Employer Contr	ibutions		October 29				April 28,	2024		
Health & Welfare ³	W		\$2.0				\$2.0			
Pension ³	E		\$1.7				\$2.2			
Group RRSP ³	E		\$0.5				\$0.5			
Contract Administration	W		\$0.1	3			\$0.1	3		
Rehabilitation	W		\$0.0	4			\$0.0	4		
BCBCBTU	W		\$0.0	5			\$0.0	5		
Joint Trade Society Fund	W		\$1.0	1			\$1.0	1		
D&A Policy	W		\$0.0	1			\$0.0	1		
Health & Welfare - Pre-Apprentice Onl	y ³ W		\$0.5	-			\$0.5			
			er than Pre-App	Pre-App			r than Pre-App		prentice	
* Total Employer Contributions - Straig			\$5.51 \$1.82			\$6.01			.82	
Total Employer Contributions - 1.5X Ov			5.635	\$1.			.385		.82	
Total Employer Contributions - 2X Over	rtime Hours	\$	7.76	\$1.	82	\$8.76		\$1	\$1.82	

^{1.} Swing Stage Premium Increases to \$2.50 effective May April 28, 2024 and \$3.00 May 4, 2025.

^{2.} AGMT Premium \$1.00 for the Journeyperson Effective May 28, 2023, \$1.50 April 28, 2024, \$2.00 May 4, 2025.

^{3.} Pre-Apprentice - Health & Welfare, Pension and Group RRSP Contributions not required. Contributions in lieu of Health & Welfare in the amount of \$0.58/hour worked


Glaziers Local 1527 Standard ICI Agreement - Vancouver Island - Industrial PLA Projects ONLY

		October 29, 2023 April 28, 2024									
Employee Deductions	2% Admin Dues + Org Fund JTS + Rehabilitation Fund + IUPAT Admin Dues (Int'l)		BC Building Trades	Apprenticeship Trade School	2% Admin Dues + Org Fund	JTS + Rehabilitation Fund + IUPAT Admin Dues (Int'I)	BC Building Trades	Apprenticeship Trade School			
	E	W	W	W	E	W	W	W			
"A" Foreperson	\$1.08	\$0.38	\$0.06	n/a	\$1.12	\$0.38	\$0.06	n/a			
Foreperson	\$1.04	\$0.38	\$0.06	n/a	\$1.07	\$0.38	\$0.06	n/a			
Chargehand	\$0.97	\$0.38	\$0.06	n/a	\$1.00	\$0.38	\$0.06	n/a			
Pre-Qualified Swing Stage	\$0.97	\$0.38	\$0.06	n/a	\$1.01	\$0.38	\$0.06	n/a			
Journeyperson	\$0.93	\$0.38	\$0.06	n/a	\$0.96	\$0.38	\$0.06	n/a			
Apprentices:											
4 th Year - 2 nd 6 months	\$0.75	\$0.38	\$0.06	\$1.00	\$0.78	\$0.38	\$0.06	\$1.00			
4 th Year - 1 st 6 months	\$0.71	\$0.38	\$0.06	\$1.00	\$0.73	\$0.38	\$0.06	\$1.00			
3 rd Year	\$0.66	\$0.38	\$0.06	\$1.00	\$0.68	\$0.38	\$0.06	\$1.00			
2 nd Year	\$0.62	\$0.38	\$0.06	\$1.00	\$0.64	\$0.38	\$0.06	\$1.00			
1 st Year - 2 nd 6 months	\$0.57	\$0.38	\$0.06	\$1.00	\$0.59	\$0.38	\$0.06	\$1.00			
1 st Year - 1 st 6 months	\$0.53	\$0.38	\$0.06	\$1.00	\$0.55	\$0.38	\$0.06	\$1.00			
Pre-Apprentice ¹	\$0.40	\$0.14	n/a	n/a	\$0.41	\$0.14	n/a	n/a			
AGMT Rates											
"A" Foreperson	\$1.10	\$0.38	\$0.06	n/a	\$1.15	\$0.38	\$0.06	n/a			
Foreperson	\$1.06	\$0.38	\$0.06	n/a	\$1.10	\$0.38	\$0.06	n/a			
Chargehand	\$0.99	\$0.38	\$0.06	n/a	\$1.03	\$0.38	\$0.06	n/a			
Pre-Qualified Swing Stage ¹	\$0.99	\$0.38	\$0.06	n/a	\$1.04	\$0.38	\$0.06	n/a			
Journeyperson ²	\$0.95	\$0.38	\$0.06	n/a	\$0.99	\$0.38	\$0.06	n/a			
4 th Year - 2 nd 6 months	\$0.77	\$0.38	\$0.06	\$1.00	\$0.80	\$0.38	\$0.06	\$1.00			

	7	Total Employee Deductio	ns
	Straight Time Hours	1.5X Overtime Hours	2X Overtime Hours
"A" Foreperson	\$1.52	\$2.060	\$2.60
Foreperson	\$1.48	\$2.000	\$2.52
Chargehand	\$1.41	\$1.895	\$2.38
Pre-Qualified Swing Stage	\$1.41	\$1.895	\$2.38
Journeyperson	\$1.37	\$1.835	\$2.30
Apprentices:			
4 th Year - 2 nd 6 months	\$2.19	\$2.565	\$2.94
4 th Year - 1 st 6 months	\$2.15	\$2.505	\$2.86
3 rd Year	\$2.10	\$2.430	\$2.76
2 nd Year	\$2.06	\$2.370	\$2.68
1 st Year - 2 nd 6 months	\$2.01	\$2.295	\$2.58
1 st Year - 1 st 6 months	\$1.97	\$2.235	\$2.50
Pre-Apprentice ¹	\$0.54	\$0.740	\$0.94
AGMT Rates			
"A" Foreperson	\$1.54	\$2.090	\$2.64
Foreperson	\$1.50	\$2.030	\$2.56
Chargehand	\$1.43	\$1.925	\$2.42
Pre-Qualified Swing Stage ¹	\$1.43	\$1.925	\$2.42
Journeyperson ²	\$1.39	\$1.865	\$2.34
4 th Year - 2 nd 6 months	\$2.21	\$2.595	\$2.98
Monthly Dues - All Classifications Except Pre-Apprentice		\$39.00	
Monthly Dues - Pre-Apprentice Classification		\$33.00	

I	Total Employee Deductions													
	Straight Time Hours	1.5X Overtime Hours	2X Overtime Hours											
	\$1.56	\$2.120	\$2.68											
	\$1.51	\$2.045	\$2.58											
	\$1.44	\$1.940	\$2.44											
	\$1.45	\$1.955	\$2.46											
	\$1.40	\$1.880	\$2.36											
	\$2.22	\$2.610	\$3.00											
	\$2.17	\$2.535	\$2.90											
	\$2.12	\$2.460	\$2.80											
	\$2.08	\$2.400	\$2.72											
	\$2.03	\$2.325	\$2.62											
	\$1.99	\$2.265	\$2.54											
	\$0.55	\$0.755	\$0.96											
	\$1.59	\$2.165	\$2.74											
	\$1.54	\$2.090	\$2.64											
	\$1.47	\$1.985	\$2.50											
ı	\$1.48	\$2.000	\$2.52											
ı	\$1.43	\$1.925	\$2.42											
	\$2.24	\$2.640	\$3.04											
		\$39.00												
		\$33.00												

^{1.} Pre-Apprentice - Only Admin Dues and Rehabilitation Fund Deductions Required



LETTER OF UNDERSTANDING RE: GREER CONTRACTING LTD

MAY 1, 2023 TO APRIL 30, 2026

LETTER OF UNDERSTANDING RE: GREER CONTRACTING LTD
MINIMUM STRAIGHT TIME HOURLY WAGE RATES AND BREAKDOWN OF MONETARY PACKAGE

SCHEDULE A1.3 RRSP

Schedule "A1.3" shall apply to all projects located inside the Lower Mainland/Fraser Valley

"Inside" Lower Mainland/Fraser Valley - All Projects

													Total
		Base	VP/SHP	Benefit			Adv.			JA		D&A	Monetary
Employee Classifications:	%	Rate	8%	Plan	RRSP	CAF	Fund	AWCC	CIRP	Plan	BCBCBTU	Society	Package
Crew Leader (CL)	115%	\$46.32	\$3.71	\$2.55	\$3.50	\$0.13	\$0.10	\$0.05	\$0.04	\$0.01	\$0.05	\$0.01	\$56.47
*Grandfathered Journeyperson (GJP)	100%	\$40.28	\$3.22	\$2.55	\$3.50	\$0.13	\$0.10	\$0.05	\$0.04	\$0.01	\$0.05	\$0.01	\$49.94
Cementitious Plaster Sprayer (CPS)	100%	\$40.28	\$3.22	\$2.55	\$3.50	\$0.13	\$0.10	\$0.05	\$0.04	\$0.01	\$0.05	\$0.01	\$49.94
Mineral Fibre Sprayer (MFS)	90%	\$36.25	\$2.90	\$2.55	\$3.15	\$0.13	\$0.10	\$0.05	\$0.04	\$0.01	\$0.05	\$0.01	\$45.24
Intumescent Sprayer (IS)	85%	\$34.24	\$2.74	\$2.55	\$2.98	\$0.13	\$0.10	\$0.05	\$0.04	\$0.01	\$0.05	\$0.01	\$42.89
Thermal/Acoustical Sprayer (TAS)	70%	\$28.19	\$2.26	\$2.55	\$2.45	\$0.13	\$0.10	\$0.05	\$0.04	\$0.01	\$0.05	\$0.01	\$35.84
Sprayer In Training (ST)	60%	\$24.17	\$1.93	\$2.55	\$2.10	\$0.13	\$0.10	\$0.05	\$0.04	\$0.01	\$0.05	\$0.01	\$31.14
Crew Helper 3 (CH3)	55%	\$22.15	\$1.77	n/a	n/a	\$0.13	\$0.10	\$0.05	\$0.04	\$0.01	\$0.05	\$0.01	\$24.31
Crew Helper 2 (CH2)	50%	\$20.14	\$1.61	n/a	n/a	\$0.13	\$0.10	\$0.05	\$0.04	\$0.01	\$0.05	\$0.01	\$22.14
Crew Helper 1 (CH1)	45%	\$18.12	\$1.45	n/a	n/a	\$0.13	\$0.10	\$0.05	\$0.04	\$0.01	\$0.05	\$0.01	\$19.96

^{*} The GJP minimum straight time hourly wage rate shall be paid according to the grid above. All other classifications shall be re-calculated at the stated percentage of the GJP minimum straight time hourly wage rate.

LETTER OF UNDERSTANDING RE: GREER CONTRACTING	LTD
---	-----

MAY 1, 2023 TO APRIL 30, 2026

LETTER OF UNDERSTANDING RE: GREER CONTRACTING LTD
MINIMUM STRAIGHT TIME HOURLY WAGE RATES AND BREAKDOWN OF MONETARY PACKAGE

SCHEDULE A2.3 RRSP

Schedule "A2.3" shall apply to commecial/institutional projects located outside the Lower Mainland/Fraser Valley

"Outside" Lower Mainland/Fraser Valley - Commercial/Institutional Projects

		Paga	VD/CUD	Donofit			۸ ما، ،			10		D 0 A	Total
Employee Classifications:	%	Base Rate	VP/SHP 8%	Benefit Plan	RRSP	CAF	Adv. Fund	AWCC	CIRP	JA Plan	всвсвти	D&A Society	Monetary Package
Crew Leader (CL)	115%	\$45.00	\$3.60	\$2.55	\$3.50	\$0.13	\$0.10	\$0.05	\$0.04	\$0.01	\$0.05	\$0.01	\$55.04
*Grandfathered Journeyperson (GJP)	100%	\$39.13	\$3.13	\$2.55	\$3.50	\$0.13	\$0.10	\$0.05	\$0.04	\$0.01	\$0.05	\$0.01	\$48.70
Cementitious Plaster Sprayer (CPS)	100%	\$39.13	\$3.13	\$2.55	\$3.50	\$0.13	\$0.10	\$0.05	\$0.04	\$0.01	\$0.05	\$0.01	\$48.70
Mineral Fibre Sprayer (MFS)	90%	\$35.22	\$2.82	\$2.55	\$3.15	\$0.13	\$0.10	\$0.05	\$0.04	\$0.01	\$0.05	\$0.01	\$44.13
Intumescent Sprayer (IS)	85%	\$33.26	\$2.66	\$2.55	\$2.98	\$0.13	\$0.10	\$0.05	\$0.04	\$0.01	\$0.05	\$0.01	\$41.84
Thermal/Acoustical Sprayer (TAS)	70%	\$27.40	\$2.19	\$2.55	\$2.45	\$0.13	\$0.10	\$0.05	\$0.04	\$0.01	\$0.05	\$0.01	\$34.98
Sprayer In Training (ST)	60%	\$23.48	\$1.88	\$2.55	\$2.10	\$0.13	\$0.10	\$0.05	\$0.04	\$0.01	\$0.05	\$0.01	\$30.40
Crew Helper 3 (CH3)	55%	\$21.52	\$1.72	n/a	n/a	\$0.13	\$0.10	\$0.05	\$0.04	\$0.01	\$0.05	\$0.01	\$23.63
Crew Helper 2 (CH2)	50%	\$19.56	\$1.57	n/a	n/a	\$0.13	\$0.10	\$0.05	\$0.04	\$0.01	\$0.05	\$0.01	\$21.52
Crew Helper 1 (CH1)	45%	\$17.61	\$1.41	n/a	n/a	\$0.13	\$0.10	\$0.05	\$0.04	\$0.01	\$0.05	\$0.01	\$19.41

^{*} The GJP minimum straight time hourly wage rate shall be paid according to the grid above. All other classifications shall be re-calculated at the stated percentage of the GJP minimum straight time hourly wage rate.

LETTER OF UNDERSTANDING RE: GREER CONTRACTING LTD

MAY 1, 2023 TO APRIL 30, 2026

LETTER OF UNDERSTANDING RE: GREER CONTRACTING LTD
MINIMUM STRAIGHT TIME HOURLY WAGE RATES AND BREAKDOWN OF MONETARY PACKAGE

SCHESULE A4.3 PENSION

Schedule "A4.3" shall apply to all projects located inside the Lower Mainland/Fraser Valley

"Inside" Lower Mainland/Fraser Valley - All Projects

														Total
		Pension	Base	VP/SHP	Benefit			Adv.					D&A	Monetary
Employee Classifications:	%	Correction	Rate	8%	Plan	Pension	CAF	Fund	AWCC	CIRP	JA Plan	BCBCBTU	Society	Package
Crew Leader (CL)	115%		\$46.32	\$3.71	\$2.55	\$3.50	\$0.13	\$0.10	\$0.05	\$0.04	\$0.01	\$0.05	\$0.01	\$56.47
*Grandfathered Journeyperson (GJP)	100%		\$40.28	\$3.22	\$2.55	\$3.50	\$0.13	\$0.10	\$0.05	\$0.04	\$0.01	\$0.05	\$0.01	\$49.94
Cementitious Plaster Sprayer (CPS)	100%		\$40.28	\$3.22	\$2.55	\$3.50	\$0.13	\$0.10	\$0.05	\$0.04	\$0.01	\$0.05	\$0.01	\$49.94
Mineral Fibre Sprayer (MFS)	90%	-\$0.32	\$35.93	\$2.87	\$2.55	\$3.50	\$0.13	\$0.10	\$0.05	\$0.04	\$0.01	\$0.05	\$0.01	\$45.24
Intumescent Sprayer (IS)	85%	-\$0.49	\$33.75	\$2.70	\$2.55	\$3.50	\$0.13	\$0.10	\$0.05	\$0.04	\$0.01	\$0.05	\$0.01	\$42.89
Waterproofer (WP)	74%		\$29.81	\$2.39	\$2.55	\$3.50	\$0.13	\$0.10	\$0.05	\$0.04	\$0.01	\$0.05	\$0.01	\$38.64
Thermal/Acoustical Sprayer (TAS)	70%	-\$0.97	\$27.22	\$2.18	\$2.55	\$3.50	\$0.13	\$0.10	\$0.05	\$0.04	\$0.01	\$0.05	\$0.01	\$35.84
Sprayer In Training (ST)	60%	-\$1.30	\$22.87	\$1.83	\$2.55	\$3.50	\$0.13	\$0.10	\$0.05	\$0.04	\$0.01	\$0.05	\$0.01	\$31.14
Crew Helper 3 (CH3)	55%		\$22.15	\$1.77	n/a	n/a	\$0.13	\$0.10	\$0.05	\$0.04	\$0.01	\$0.05	\$0.01	\$24.31
Crew Helper 2 (CH2)	50%		\$20.14	\$1.61	n/a	n/a	\$0.13	\$0.10	\$0.05	\$0.04	\$0.01	\$0.05	\$0.01	\$22.14
Crew Helper 1 (CH1)	45%		\$18.12	\$1.45	n/a	n/a	\$0.13	\$0.10	\$0.05	\$0.04	\$0.01	\$0.05	\$0.01	\$19.96

^{*} The GJP minimum straight time hourly wage rate shall be paid according to the grid above. All other classifications shall be re-calculated at the stated percentage of the GJP minimum straight time hourly wage rate.

LETTER OF UNDERSTANDING RE: GREER CONTRACTING LTD

MAY 1, 2023 TO APRIL 30, 2026

LETTER OF UNDERSTANDING RE: GREER CONTRACTING LTD
MINIMUM STRAIGHT TIME HOURLY WAGE RATES AND BREAKDOWN OF MONETARY PACKAGE

SCHEDULE A3.3 RRSP

Schedule "A3.3" shall apply to industrial projects located outside the Lower Mainland/Fraser Valley

"Outside" Lower Mainland/Fraser Valley - Industrial Projects

Effective April 28, 2024

		_											Total
		Base	VP/SHP	Benefit			Adv.			JA		D&A	Monetary
Employee Classifications:	%	Rate	8%	Plan	RRSP	CAF	Fund	AWCC	CIRP	Plan	BCBCBTU	Society	Package
Crew Leader (CL)	115%	\$53.19	\$4.26	\$2.55	\$3.50	\$0.13	\$0.10	\$0.05	\$0.04	\$0.01	\$0.05	\$0.01	\$63.89
*Grandfathered Journeyperson (GJP)	100%	\$46.25	\$3.70	\$2.55	\$3.50	\$0.13	\$0.10	\$0.05	\$0.04	\$0.01	\$0.05	\$0.01	\$56.39
Cementitious Plaster Sprayer (CPS)	100%	\$46.25	\$3.70	\$2.55	\$3.50	\$0.13	\$0.10	\$0.05	\$0.04	\$0.01	\$0.05	\$0.01	\$56.39
Mineral Fibre Sprayer (MFS)	90%	\$41.62	\$3.33	\$2.55	\$3.15	\$0.13	\$0.10	\$0.05	\$0.04	\$0.01	\$0.05	\$0.01	\$51.04
Intumescent Sprayer (IS)	85%	\$39.31	\$3.15	\$2.55	\$2.98	\$0.13	\$0.10	\$0.05	\$0.04	\$0.01	\$0.05	\$0.01	\$48.37
Thermal/Acoustical Sprayer (TAS)	70%	\$32.37	\$2.59	\$2.55	\$2.45	\$0.13	\$0.10	\$0.05	\$0.04	\$0.01	\$0.05	\$0.01	\$40.35
Sprayer In Training (ST)	60%	\$27.75	\$2.22	\$2.55	\$2.10	\$0.13	\$0.10	\$0.05	\$0.04	\$0.01	\$0.05	\$0.01	\$35.01
Crew Helper 3 (CH3)	55%	\$25.44	\$2.04	n/a	n/a	\$0.13	\$0.10	\$0.05	\$0.04	\$0.01	\$0.05	\$0.01	\$27.87
Crew Helper 2 (CH2)	50%	\$23.12	\$1.85	n/a	n/a	\$0.13	\$0.10	\$0.05	\$0.04	\$0.01	\$0.05	\$0.01	\$25.36
Crew Helper 1 (CH1)	45%	\$20.81	\$1.67	n/a	n/a	\$0.13	\$0.10	\$0.05	\$0.04	\$0.01	\$0.05	\$0.01	\$22.87

^{*} The GJP minimum straight time hourly wage rate shall be paid according to the grid above. All other classifications shall be re-calculated at the stated percentage of the GJP minimum straight time hourly wage rate.

LETTER OF UNDERSTANDING RE: GREER CONTRACTING LTD
MINIMUM STRAIGHT TIME HOURLY WAGE RATES AND BREAKDOWN OF MONETARY PACKAGE

SCHEDULE A5.3 PENSION

Schedule "A5.3" shall apply to commercial/institutional projects located outside the Lower Mainland/Fraser Valley

"Outside" Lower Mainland/Fraser Valley - Commercial/Institutional Projects

Effective April 28, 2024

														Total
		Pension	Base	VP/SHP	Benefit			Adv.					D&A	Monetary
Employee Classifications:	%	Correction	Rate	8%	Plan	Pension	CAF	Fund	AWCC	CIRP	JA Plan	BCBCBTU	Society	Package
Crew Leader (CL)	115%		\$45.00	\$3.60	\$2.55	\$3.50	\$0.13	\$0.10	\$0.05	\$0.04	\$0.01	\$0.05	\$0.01	\$55.04
*Grandfathered Journeyperson (GJP)	100%		\$39.13	\$3.13	\$2.55	\$3.50	\$0.13	\$0.10	\$0.05	\$0.04	\$0.01	\$0.05	\$0.01	\$48.70
Cementitious Plaster Sprayer (CPS)	100%		\$39.13	\$3.13	\$2.55	\$3.50	\$0.13	\$0.10	\$0.05	\$0.04	\$0.01	\$0.05	\$0.01	\$48.70
Mineral Fibre Sprayer (MFS)	90%	-\$0.33	\$34.89	\$2.79	\$2.55	\$3.50	\$0.13	\$0.10	\$0.05	\$0.04	\$0.01	\$0.05	\$0.01	\$44.12
Intumescent Sprayer (IS)	85%	-\$0.49	\$32.77	\$2.62	\$2.55	\$3.50	\$0.13	\$0.10	\$0.05	\$0.04	\$0.01	\$0.05	\$0.01	\$41.83
Waterproofer (WP)	74%		\$28.96	\$2.32	\$2.55	\$3.50	\$0.13	\$0.10	\$0.05	\$0.04	\$0.01	\$0.05	\$0.01	\$37.72
Thermal/Acoustical Sprayer (TAS)	70%	-\$0.97	\$26.42	\$2.11	\$2.55	\$3.50	\$0.13	\$0.10	\$0.05	\$0.04	\$0.01	\$0.05	\$0.01	\$34.97
Sprayer In Training (ST)	60%	-\$1.30	\$22.18	\$1.77	\$2.55	\$3.50	\$0.13	\$0.10	\$0.05	\$0.04	\$0.01	\$0.05	\$0.01	\$30.39
Crew Helper 3 (CH3)	55%		\$21.52	\$1.72	n/a	n/a	\$0.13	\$0.10	\$0.05	\$0.04	\$0.01	\$0.05	\$0.01	\$23.63
Crew Helper 2 (CH2)	50%		\$19.56	\$1.57	n/a	n/a	\$0.13	\$0.10	\$0.05	\$0.04	\$0.01	\$0.05	\$0.01	\$21.52
Crew Helper 1 (CH1)	45%		\$17.61	\$1.41	n/a	n/a	\$0.13	\$0.10	\$0.05	\$0.04	\$0.01	\$0.05	\$0.01	\$19.41

^{*} The GJP minimum straight time hourly wage rate shall be paid according to the grid above. All other classifications shall be re-calculated at the stated percentage of the GJP minimum straight time hourly wage rate.

LETTER OF UNDERSTANDING RE: GREER CONTRACTING LTD

MAY 1, 2023 TO APRIL 30, 2026

LETTER OF UNDERSTANDING RE: GREER CONTRACTING LTD
MINIMUM STRAIGHT TIME HOURLY WAGE RATES AND BREAKDOWN OF MONETARY PACKAGE

SCHEDULE A6.3 PENSION

Schedule "A6.3" shall apply to all industrial projects located outside the Lower Mainland/Fraser Valley

"Outside" Lower Mainland/Fraser Valley - Industrial Projects

Effective April 28, 2024

														Total
		Pension	Base	VP/SHP	Benefit			Adv.					D&A	Monetary
Employee Classifications:	%	Correction	Rate	8%	Plan	Pension	CAF	Fund	AWCC	CIRP	JA Plan	BCBCBTU	Society	Package
Crew Leader (CL)	115%		\$47.52	\$3.80	\$2.55	\$3.50	\$0.13	\$0.10	\$0.05	\$0.04	\$0.01	\$0.05	\$0.01	\$57.76
*Grandfathered Journeyperson (GJP)	100%		\$41.32	\$3.31	\$2.55	\$3.50	\$0.13	\$0.10	\$0.05	\$0.04	\$0.01	\$0.05	\$0.01	\$51.07
Cementitious Plaster Sprayer (CPS)	100%		\$41.32	\$3.31	\$2.55	\$3.50	\$0.13	\$0.10	\$0.05	\$0.04	\$0.01	\$0.05	\$0.01	\$51.07
Mineral Fibre Sprayer (MFS)	90%	-\$0.33	\$36.86	\$2.95	\$2.55	\$3.50	\$0.13	\$0.10	\$0.05	\$0.04	\$0.01	\$0.05	\$0.01	\$46.25
Intumescent Sprayer (IS)	85%	-\$0.48	\$34.64	\$2.77	\$2.55	\$3.50	\$0.13	\$0.10	\$0.05	\$0.04	\$0.01	\$0.05	\$0.01	\$43.85
Waterproofer (WP)	74%		\$30.58	\$2.45	\$2.55	\$3.50	\$0.13	\$0.10	\$0.05	\$0.04	\$0.01	\$0.05	\$0.01	\$39.47
Thermal/Acoustical Sprayer (TAS)	70%	-\$0.97	\$27.95	\$2.24	\$2.55	\$3.50	\$0.13	\$0.10	\$0.05	\$0.04	\$0.01	\$0.05	\$0.01	\$36.63
Sprayer In Training (ST)	60%	-\$1.29	\$23.50	\$1.88	\$2.55	\$3.50	\$0.13	\$0.10	\$0.05	\$0.04	\$0.01	\$0.05	\$0.01	\$31.82
Crew Helper 3 (CH3)	55%		\$22.73	\$1.82	n/a	n/a	\$0.13	\$0.10	\$0.05	\$0.04	\$0.01	\$0.05	\$0.01	\$24.94
Crew Helper 2 (CH2)	50%		\$20.66	\$1.65	n/a	n/a	\$0.13	\$0.10	\$0.05	\$0.04	\$0.01	\$0.05	\$0.01	\$22.70
Crew Helper 1 (CH1)	45%		\$18.59	\$1.49	n/a	n/a	\$0.13	\$0.10	\$0.05	\$0.04	\$0.01	\$0.05	\$0.01	\$20.47

^{*} The GJP minimum straight time hourly wage rate shall be paid according to the grid above. All other classifications shall be re-calculated at the stated percentage of the GJP minimum straight time hourly wage rate.

LETTER OF UNDERSTANDING RE: GREER CONTRACTING LTD

MAY 1, 2023 TO APRIL 30, 2026

LETTER OF UNDERSTANDING RE: GREER CONTRACTING LTD EMPLOYER CONTRIBUTIONS AND EMPLOYEE DEDUCTIONS

SCHEDULE B1.3 RRSP

Schedule "B1.3" shall apply to all projects located inside the Lower Mainland/Fraser Valley

"Inside" Lower Mainland/Fraser Valley - Al	l Projects							Eff	ective Apr	il 28, 2024
Employer Contributions:	CL	GJP	CPS	MFS	IS	TAS	ST	СНЗ	CH2	CH1
Cement Masons' Welfare Trust Fund	\$2.55	\$2.55	\$2.55	\$2.55	\$2.55	\$2.55	\$2.55	n/a	n/a	n/a
Group RRSP	\$3.50	\$3.50	\$3.50	\$3.15	\$2.98	\$2.45	\$2.10	n/a	n/a	n/a
Contract Administration Fund	\$0.13	\$0.13	\$0.13	\$0.13	\$0.13	\$0.13	\$0.13	\$0.13	\$0.13	\$0.13
OPCMIA Plasterers Advancement Fund	\$0.10	\$0.10	\$0.10	\$0.10	\$0.10	\$0.10	\$0.10	\$0.10	\$0.10	\$0.10
AWCC Promotion Fund	\$0.05	\$0.05	\$0.05	\$0.05	\$0.05	\$0.05	\$0.05	\$0.05	\$0.05	\$0.05
Rehabilitation Plan	\$0.04	\$0.04	\$0.04	\$0.04	\$0.04	\$0.04	\$0.04	\$0.04	\$0.04	\$0.04
JA Plan	\$0.01	\$0.01	\$0.01	\$0.01	\$0.01	\$0.01	\$0.01	\$0.01	\$0.01	\$0.01
BCBCBTU	\$0.05	\$0.05	\$0.05	\$0.05	\$0.05	\$0.05	\$0.05	\$0.05	\$0.05	\$0.05
D&A Society	\$0.01	\$0.01	\$0.01	\$0.01	\$0.01	\$0.01	\$0.01	\$0.01	\$0.01	\$0.01
* Total Employer Contributions	\$6.44	\$6.44	\$6.44	\$6.09	\$5.92	\$5.39	\$5.04	\$0.39	\$0.39	\$0.39
Employee Deductions:	CL	GJP	CPS	MFS	IS	TAS	ST	СНЗ	CH2	CH1
Field Dues (Local + International)	\$1.50	\$1.50	\$1.50	\$1.29	\$1.29	\$1.29	\$1.29	\$1.29	\$0.66	\$0.66
BCYT	\$0.10	\$0.10	\$0.10	\$0.10	\$0.10	\$0.10	\$0.10	\$0.10	\$0.10	\$0.10
Canadian Building Trades	\$0.01	\$0.01	\$0.01	\$0.01	\$0.01	\$0.01	\$0.01	\$0.01	\$0.01	\$0.01
Rehabilitation Plan	\$0.04	\$0.04	\$0.04	\$0.04	\$0.04	\$0.04	\$0.04	\$0.04	\$0.04	\$0.04
* Total Employee Deductions	\$1.65	\$1.65	\$1.65	\$1.44	\$1.44	\$1.44	\$1.44	\$1.44	\$0.81	\$0.81
* Total Hourly Remittance	\$8.09	\$8.09	\$8.09	\$7.53	\$7.36	\$6.83	\$6.48	\$1.83	\$1.20	\$1.20

^{*} All Employer contributions and employee deductions shall be calculated on the basis of "hours worked".

LETTER OF UNDERSTANDING RE: GREER CONTRACTING LTD EMPLOYER CONTRIBUTIONS AND EMPLOYEE DEDUCTIONS

SCHEDULE B2.3 RRSP

Schedule "B2.3" shall apply to commercial/institutional projects located outside the Lower Mainland/Fraser Valley

"Outside" Lower Mainland/Fraser Valley -	Commercial,	/Institutior	nal Projects	S				Eff	ective Apr	il 28, 2024
Employer Contributions:	CL	GJP	CPS	MFS	IS	TAS	ST	СНЗ	CH2	CH1
Cement Masons' Welfare Trust Fund	\$2.55	\$2.55	\$2.55	\$2.55	\$2.55	\$2.55	\$2.55	n/a	n/a	n/a
Group RRSP	\$3.50	\$3.50	\$3.50	\$3.15	\$2.98	\$2.45	\$2.10	n/a	n/a	n/a
Contract Administration Fund	\$0.13	\$0.13	\$0.13	\$0.13	\$0.13	\$0.13	\$0.13	\$0.13	\$0.13	\$0.13
OPCMIA Plasterers Advancement Fund	\$0.10	\$0.10	\$0.10	\$0.10	\$0.10	\$0.10	\$0.10	\$0.10	\$0.10	\$0.10
AWCC Promotion Fund	\$0.05	\$0.05	\$0.05	\$0.05	\$0.05	\$0.05	\$0.05	\$0.05	\$0.05	\$0.05
Rehabilitation Plan	\$0.04	\$0.04	\$0.04	\$0.04	\$0.04	\$0.04	\$0.04	\$0.04	\$0.04	\$0.04
JA Plan	\$0.01	\$0.01	\$0.01	\$0.01	\$0.01	\$0.01	\$0.01	\$0.01	\$0.01	\$0.01
BCBCBTU	\$0.05	\$0.05	\$0.05	\$0.05	\$0.05	\$0.05	\$0.05	\$0.05	\$0.05	\$0.05
D&A Society	\$0.01	\$0.01	\$0.01	\$0.01	\$0.01	\$0.01	\$0.01	\$0.01	\$0.01	\$0.01
* Total Employer Contributions	\$6.44	\$6.44	\$6.44	\$6.09	\$5.92	\$5.39	\$5.04	\$0.39	\$0.39	\$0.39
Employee Deductions:	CL	GJP	CPS	MFS	IS	TAS	ST	СНЗ	CH2	CH1
Field Dues (Local + International)	\$1.26	\$1.26	\$1.26	\$0.66	\$0.66	\$0.66	\$0.66	\$0.66	\$0.00	\$0.00
BCYT	\$0.10	\$0.10	\$0.10	\$0.10	\$0.10	\$0.10	\$0.10	\$0.10	\$0.10	\$0.10
Canadian Building Trades	\$0.01	\$0.01	\$0.01	\$0.01	\$0.01	\$0.01	\$0.01	\$0.01	\$0.01	\$0.01
Rehabilitation Plan	\$0.04	\$0.04	\$0.04	\$0.04	\$0.04	\$0.04	\$0.04	\$0.04	\$0.04	\$0.04
* Total Employee Deductions	\$1.41	\$1.41	\$1.41	\$0.81	\$0.81	\$0.81	\$0.81	\$0.81	\$0.15	\$0.15
* Total Hourly Remittance	\$7.85	\$7.85	\$7.85	\$6.90	\$6.73	\$6.20	\$5.85	\$1.20	\$0.54	\$0.54

^{*} All Employer contributions and employee deductions shall be calculated on the basis of "hours worked".

LETTER OF UNDERSTANDING RE: GREER CONTRACTING LTD EMPLOYER CONTRIBUTIONS AND EMPLOYEE DEDUCTIONS

SCHEDULE B3.3 RRSP

Schedule "B3.3" shall apply to Industrial projects located outside the Lower Mainland/Fraser Valley

"Outside" Lower Mainland/Fraser	Valley - In	dustrial Pro	ojects						Eff	ective Apr	il 28, 2024
Employer Contributions:		CL	GJP	CPS	MFS	IS	TAS	ST	СНЗ	CH2	CH1
*Cement Masons' Welfare Trust Fu	ınd	\$2.55	\$2.55	\$2.55	\$2.55	\$2.55	\$2.55	\$2.55	n/a	n/a	n/a
*Group RRSP		\$3.50	\$3.50	\$3.50	\$3.15	\$2.98	\$2.45	\$2.10	n/a	n/a	n/a
†Contract Administration Fund		\$0.13	\$0.13	\$0.13	\$0.13	\$0.13	\$0.13	\$0.13	\$0.13	\$0.13	\$0.13
†OPCMIA Plasterers Advancement	Fund	\$0.10	\$0.10	\$0.10	\$0.10	\$0.10	\$0.10	\$0.10	\$0.10	\$0.10	\$0.10
†AWCC Promotion Fund		\$0.05	\$0.05	\$0.05	\$0.05	\$0.05	\$0.05	\$0.05	\$0.05	\$0.05	\$0.05
†Rehabilitation Plan		\$0.04	\$0.04	\$0.04	\$0.04	\$0.04	\$0.04	\$0.04	\$0.04	\$0.04	\$0.04
†JA Plan		\$0.01	\$0.01	\$0.01	\$0.01	\$0.01	\$0.01	\$0.01	\$0.01	\$0.01	\$0.01
†BCBCBTU		\$0.05	\$0.05	\$0.05	\$0.05	\$0.05	\$0.05	\$0.05	\$0.05	\$0.05	\$0.05
†D&A Society		\$0.01	\$0.01	\$0.01	\$0.01	\$0.01	\$0.01	\$0.01	\$0.01	\$0.01	\$0.01
Total Employer Contributions		\$6.44	\$6.44	\$6.44	\$6.09	\$5.92	\$5.39	\$5.04	\$0.39	\$0.39	\$0.39
Employee Deductions:		CL	GJP	CPS	MFS	IS	TAS	ST	СНЗ	CH2	CH1
*Field Dues (Local + International)		\$1.68	\$1.68	\$1.68	\$1.44	\$1.44	\$1.44	\$1.44	\$0.75	\$0.75	\$0.75
*BCYT		\$0.10	\$0.10	\$0.10	\$0.10	\$0.10	\$0.10	\$0.10	\$0.10	\$0.10	\$0.10
*Canadian Building Trades		\$0.01	\$0.01	\$0.01	\$0.01	\$0.01	\$0.01	\$0.01	\$0.01	\$0.01	\$0.01
†Rehabilitation Plan		\$0.04	\$0.04	\$0.04	\$0.04	\$0.04	\$0.04	\$0.04	\$0.04	\$0.04	\$0.04
Total Employee Deductions		\$1.83	\$1.83	\$1.83	\$1.59	\$1.59	\$1.59	\$1.59	\$0.90	\$0.90	\$0.90
Total Hourly Remittance	ST	\$8.27	\$8.27	\$8.27	\$7.68	\$7.51	\$6.98	\$6.63	\$1.29	\$1.29	\$1.29
	1.5X OT	\$12.190	\$12.190	\$12.190	\$11.305	\$11.043	\$10.255	\$9.730	\$1.720	\$1.720	\$1.720
	2X OT	\$16.110	\$16.110	\$16.110	\$14.930	\$14.580	\$13.530	\$12.830	\$2.150	\$2.150	\$2.150

^{*} All Employer contributions and employee deductions which are calculated on the basis of "hours earned".

[†] All Employer contributions and employee deductions which are calculated on the basis of "hours worked"

MAY 1, 2023 TO APRIL 30, 2026

LETTER OF UNDERSTANDING RE: GREER CONTRACTING LTD EMPLOYER CONTRIBUTIONS AND EMPLOYEE DEDUCTIONS

SCHEDULE B4.3 PENSION

Schedule "B4.3" shall apply to all projects located inside the Lower Mainland/Fraser Valley

"Inside" Lower Mainland/Fraser Valley - All	Projects								Effec	tive April	28, 2024
Employer Contributions:	CL	GJP	CPS	MFS	IS	WP	TAS	ST	СНЗ	CH2	CH1
Cement Masons' Welfare Trust Fund	\$2.55	\$2.55	\$2.55	\$2.55	\$2.55	\$2.55	\$2.55	\$2.55	n/a	n/a	n/a
Pension	\$3.50	\$3.50	\$3.50	\$3.50	\$3.50	\$3.50	\$3.50	\$3.50	n/a	n/a	n/a
Contract Administration Fund	\$0.13	\$0.13	\$0.13	\$0.13	\$0.13	\$0.13	\$0.13	\$0.13	\$0.13	\$0.13	\$0.13
OPCMIA Plasterers Advancement Fund	\$0.10	\$0.10	\$0.10	\$0.10	\$0.10	\$0.10	\$0.10	\$0.10	\$0.10	\$0.10	\$0.10
AWCC Promotion Fund	\$0.05	\$0.05	\$0.05	\$0.05	\$0.05	\$0.05	\$0.05	\$0.05	\$0.05	\$0.05	\$0.05
Rehabilitation Plan	\$0.04	\$0.04	\$0.04	\$0.04	\$0.04	\$0.04	\$0.04	\$0.04	\$0.04	\$0.04	\$0.04
JA Plan	\$0.01	\$0.01	\$0.01	\$0.01	\$0.01	\$0.01	\$0.01	\$0.01	\$0.01	\$0.01	\$0.01
BCBCBTU	\$0.05	\$0.05	\$0.05	\$0.05	\$0.05	\$0.05	\$0.05	\$0.05	\$0.05	\$0.05	\$0.05
D&A Society	\$0.01	\$0.01	\$0.01	\$0.01	\$0.01	\$0.01	\$0.01	\$0.01	\$0.01	\$0.01	\$0.01
* Total Employer Contributions	\$6.44	\$6.44	\$6.44	\$6.44	\$6.44	\$6.44	\$6.44	\$6.44	\$0.39	\$0.39	\$0.39
Employee Deductions:	CL	GJP	CPS	MFS	IS	WP	TAS	ST	СНЗ	CH2	CH1
Field Dues (Local + International)	\$1.50	\$1.50	\$1.50	\$1.29	\$1.29	\$1.29	\$1.29	\$1.29	\$0.66	\$0.66	\$0.66
BCYT	\$0.10	\$0.10	\$0.10	\$0.10	\$0.10	\$0.10	\$0.10	\$0.10	\$0.10	\$0.10	\$0.10
Canadian Building Trades	\$0.01	\$0.01	\$0.01	\$0.01	\$0.01	\$0.01	\$0.01	\$0.01	\$0.01	\$0.01	\$0.01
Rehabilitation Plan	\$0.04	\$0.04	\$0.04	\$0.04	\$0.04	\$0.04	\$0.04	\$0.04	\$0.04	\$0.04	\$0.04
* Total Employee Deductions	\$1.65	\$1.65	\$1.65	\$1.44	\$1.44	\$1.44	\$1.44	\$1.44	\$0.81	\$0.81	\$0.81
* Total Hourly Remittance	\$8.09	\$8.09	\$8.09	\$7.88	\$7.88	\$7.88	\$7.88	\$7.88	\$1.20	\$1.20	\$1.20

^{*} All Employer contributions and employee deductions shall be calculated on the basis of "hours worked".

LETTER OF UNDERSTANDING RE: GREER CONTRACTING LTD EMPLOYER CONTRIBUTIONS AND EMPLOYEE DEDUCTIONS

SCHEDULE B5.3 PENSION

Schedule "B5.3" shall apply to commercial/institutional projects located outside the Lower Mainland/Fraser Valley

"Outside" Lower Mainland/Fraser Valley -	Commercia	l/Instituti	ional Proj	ects					Effec	tive April	28, 2024
Employer Contributions:	CL	GJP	CPS	MFS	IS	WP	TAS	ST	СНЗ	CH2	CH1
Cement Masons' Welfare Trust Fund	\$2.55	\$2.55	\$2.55	\$2.55	\$2.55	\$2.55	\$2.55	\$2.55	n/a	n/a	n/a
Pension	\$3.50	\$3.50	\$3.50	\$3.50	\$3.50	\$3.50	\$3.50	\$3.50	n/a	n/a	n/a
Contract Administration Fund	\$0.13	\$0.13	\$0.13	\$0.13	\$0.13	\$0.13	\$0.13	\$0.13	\$0.13	\$0.13	\$0.13
OPCMIA Plasterers Advancement Fund	\$0.10	\$0.10	\$0.10	\$0.10	\$0.10	\$0.10	\$0.10	\$0.10	\$0.10	\$0.10	\$0.10
AWCC Promotion Fund	\$0.05	\$0.05	\$0.05	\$0.05	\$0.05	\$0.05	\$0.05	\$0.05	\$0.05	\$0.05	\$0.05
Rehabilitation Plan	\$0.04	\$0.04	\$0.04	\$0.04	\$0.04	\$0.04	\$0.04	\$0.04	\$0.04	\$0.04	\$0.04
JA Plan	\$0.01	\$0.01	\$0.01	\$0.01	\$0.01	\$0.01	\$0.01	\$0.01	\$0.01	\$0.01	\$0.01
BCBCBTU	\$0.05	\$0.05	\$0.05	\$0.05	\$0.05	\$0.05	\$0.05	\$0.05	\$0.05	\$0.05	\$0.05
D&A Society	\$0.01	\$0.01	\$0.01	\$0.01	\$0.01	\$0.01	\$0.01	\$0.01	\$0.01	\$0.01	\$0.01
* Total Employer Contributions	\$6.44	\$6.44	\$6.44	\$6.44	\$6.44	\$6.44	\$6.44	\$6.44	\$0.39	\$0.39	\$0.39
Employee Deductions:	CL	GJP	CPS	MFS	IS	WP	TAS	ST	СНЗ	CH2	CH1
Field Dues (Local + International)	\$1.47	\$1.47	\$1.47	\$1.26	\$1.26	\$1.26	\$1.26	\$1.26	\$0.66	\$0.66	\$0.66
BCYT	\$0.10	\$0.10	\$0.10	\$0.10	\$0.10	\$0.10	\$0.10	\$0.10	\$0.10	\$0.10	\$0.10
Canadian Building Trades	\$0.01	\$0.01	\$0.01	\$0.01	\$0.01	\$0.01	\$0.01	\$0.01	\$0.01	\$0.01	\$0.01
Rehabilitation Plan	\$0.04	\$0.04	\$0.04	\$0.04	\$0.04	\$0.04	\$0.04	\$0.04	\$0.04	\$0.04	\$0.04
* Total Employee Deductions	\$1.62	\$1.62	\$1.62	\$1.41	\$1.41	\$1.41	\$1.41	\$1.41	\$0.81	\$0.81	\$0.81
* Total Hourly Remittance	\$8.06	\$8.06	\$8.06	\$7.85	\$7.85	\$7.85	\$7.85	\$7.85	\$1.20	\$1.20	\$1.20

^{*} All Employer contributions and employee deductions shall be calculated on the basis of "hours worked".

LETTER OF UNDERSTANDING RE: GREER CONTRACTING LTD EMPLOYER CONTRIBUTIONS AND EMPLOYEE DEDUCTIONS

SCHEDULE B6.3 PENSION

Schedule "B6.3" shall apply to industrial projects located outside the Lower Mainland/Fraser Valley

"Outside" Lower Mainland/Fraser Val	ley - In	dustrial P	rojects							Effec	tive April	28, 2024
Employer Contributions:		CL	GJP	CPS	MFS	IS	WP	TAS	ST	СНЗ	CH2	CH1
*Cement Masons' Welfare Trust Fund		\$2.55	\$2.55	\$2.55	\$2.55	\$2.55	\$2.55	\$2.55	\$2.55	n/a	n/a	n/a
*Pension		\$3.50	\$3.50	\$3.50	\$3.50	\$3.50	\$3.50	\$3.50	\$3.50	n/a	n/a	n/a
†Contract Administration Fund		\$0.13	\$0.13	\$0.13	\$0.13	\$0.13	\$0.13	\$0.13	\$0.13	\$0.13	\$0.13	\$0.13
†OPCMIA Plasterers Advancement Fun	ıd	\$0.10	\$0.10	\$0.10	\$0.10	\$0.10	\$0.10	\$0.10	\$0.10	\$0.10	\$0.10	\$0.10
†AWCC Promotion Fund		\$0.05	\$0.05	\$0.05	\$0.05	\$0.05	\$0.05	\$0.05	\$0.05	\$0.05	\$0.05	\$0.05
†Rehabilitation Plan		\$0.04	\$0.04	\$0.04	\$0.04	\$0.04	\$0.04	\$0.04	\$0.04	\$0.04	\$0.04	\$0.04
†JA Plan		\$0.01	\$0.01	\$0.01	\$0.01	\$0.01	\$0.01	\$0.01	\$0.01	\$0.01	\$0.01	\$0.01
†BCBCBTU		\$0.05	\$0.05	\$0.05	\$0.05	\$0.05	\$0.05	\$0.05	\$0.05	\$0.05	\$0.05	\$0.05
†D&A Society		\$0.01	\$0.01	\$0.01	\$0.01	\$0.01	\$0.01	\$0.01	\$0.01	\$0.01	\$0.01	\$0.01
Total Employer Contributions		\$6.44	\$6.44	\$6.44	\$6.44	\$6.44	\$6.44	\$6.44	\$6.44	\$0.39	\$0.39	\$0.39
Employee Deductions:		CL	GJP	CPS	MFS	IS	WP	TAS	ST	СНЗ	CH2	CH1
*Field Dues (Local + International)		\$1.53	\$1.53	\$1.53	\$1.32	\$1.32	\$1.32	\$1.32	\$1.32	\$0.69	\$0.69	\$0.69
*BCYT		\$0.10	\$0.10	\$0.10	\$0.10	\$0.10	\$0.10	\$0.10	\$0.10	\$0.10	\$0.10	\$0.10
*Canadian Building Trades		\$0.01	\$0.01	\$0.01	\$0.01	\$0.01	\$0.01	\$0.01	\$0.01	\$0.01	\$0.01	\$0.01
†Rehabilitation Plan		\$0.04	\$0.04	\$0.04	\$0.04	\$0.04	\$0.04	\$0.04	\$0.04	\$0.04	\$0.04	\$0.04
Total Employee Deductions		\$1.68	\$1.68	\$1.68	\$1.47	\$1.47	\$1.47	\$1.47	\$1.47	\$0.84	\$0.84	\$0.84
Total Hourly Remittance ST	•	\$8.12	\$8.12	\$8.12	\$7.91	\$7.91	\$7.91	\$7.91	\$7.91	\$1.23	\$1.23	\$1.23
1.5	5X OT	\$11.965	\$11.965	\$11.965	\$11.650	\$11.650	\$11.650	\$11.650	\$11.650	\$1.630	\$1.630	\$1.630
2X	OT	\$15.810	\$15.810	\$15.810	\$15.390	\$15.390	\$15.390	\$15.390	\$15.390	\$2.030	\$2.030	\$2.030

^{*} Employer contributions and employee deductions which are calculated on the basis of "hours earned".

[†] Employer contributions and employee deductions which are calculated on the basis of "hours worked".



Heat & Frost Insulators, Local 118 Standard Agreement - Industrial Projects - LNG Canada ONLY

		Apr	il 28, 2024 - St	andard Agreen	nent	April 28, 2024 - LNG Canada				
Breakdown of Monetary Package		Straight Time Hourly Wage Rate	Vacation & Holiday Pay (12%)	Total Employer Contributions *	Total Monetary Package *	Straight Time Hourly Wage Rate	Vacation & Holiday Pay (12%)	Total Employer Contributions *	Total Monetary Package *	
General Foreman 120	%	\$55.85	\$6.70	\$10.87	\$73.42	\$62.54	\$7.50	\$11.85	\$81.89	
Foreman 115	%	\$53.52	\$6.42	\$10.87	\$70.81	\$59.94	\$7.19	\$11.85	\$78.98	
Journeyman 100	%	\$46.54	\$5.58	\$10.87	\$62.99	\$52.12	\$6.25	\$11.85	\$70.22	
Apprentices:										
8 th 6 months 90	%	\$41.89	\$5.03	\$10.87	\$57.79	\$46.91	\$5.63	\$11.85	\$64.39	
7 th 6 months 85	%	\$39.56	\$4.75	\$10.87	\$55.18	\$44.30	\$5.32	\$11.85	\$61.47	
6 th 6 months 80	%	\$37.23	\$4.47	\$10.87	\$52.57	\$41.70	\$5.00	\$11.85	\$58.55	
5 th 6 months 75	%	\$34.91	\$4.19	\$10.87	\$49.97	\$39.09	\$4.69	\$11.85	\$55.63	
4 th 6 months 70	%	\$32.58	\$3.91	\$10.87	\$47.36	\$36.48	\$4.38	\$11.85	\$52.71	
3 rd 6 months 65	%	\$30.25	\$3.63	\$10.87	\$44.75	\$33.88	\$4.07	\$11.85	\$49.80	
2 nd 6 Months 60	%	\$27.92	\$3.35	\$10.87	\$42.14	\$31.27	\$3.75	\$11.85	\$46.87	
2 nd 3 Months 55	%	\$25.60	\$3.07	\$10.87	\$39.54	\$28.67	\$3.44	\$11.85	\$43.96	
1 st 3 Months 50	%	\$23.27	\$2.79	\$10.87	\$36.93	\$26.06	\$3.13	\$11.85	\$41.04	
Employer Contributions	SA LNG	Apr	il 28, 2024 - St	andard Agreen	nent		April 28, 2024	- LNG Canada		
Health & Welfare	E W		\$3.	360			\$3.3	360		
Pension**	E E		\$5	.60			\$5.	60		
Contract Administration	W W		\$0	.13			\$0.	13		
Rehabilitation	W W		\$0	.04			\$0.	04		
JAPlan	W W		\$0	.01			\$0.	01		
BCBCBTU	W W		\$0	.05			\$0.	05		
Apprenticeship	W W		\$0	.60			\$0.	60		
BCICA	W W		\$0	.24			\$0.	24		
Education	W W		\$0	.56			\$0.	56		
Health Hazard	W W		\$0	.13			\$0.	13		
Scholarship	W W		\$0.	005			\$0.0	005		
LMCT Fund	W W		\$0	.05			\$0.			
D&A Society	W W			.01			\$0.			
Promotional Fund		\$0	.08			\$0.	08			
* Total Employer Contributions - Straight Time Hours			\$10	.865			\$11.	845		
* Total Employer Contributions - 1.5X (SA); 1.75X (LNG) Over		\$15	.345		\$15.065					
* Total Employer Contributions - 2X Overtime Hours						465				

^{**}LNG Canada - All contributions are Hours Worked except Pension at Hours Earned; First 10 hours worked are paid at the 1.175X blended rate including Pension contributions

Heat & Frost Insulators, Local 118 Standard Agreement - Industrial Projects - LNG Canada ONLY

April 28.	2024 -	 Standard 	Agreement
-----------	--------	------------------------------	-----------

Employee Deductions		Hourly Dues (6%)	BCYT Fund	Rehabilitation	
		Е	E	W	
General Foreman		\$3.35	\$0.10	\$0.04	
Foreman		\$3.21	\$0.10	\$0.04	
Journeyman		\$2.79	\$0.10	\$0.04	
Apprentices:					
8 th 6 months		\$2.51	\$0.10	\$0.04	
7 th 6 months		\$2.37	\$0.10	\$0.04	
6 th 6 months		\$2.23	\$0.10	\$0.04	
5 th 6 months		\$2.09	\$0.10	\$0.04	
4 th 6 months		\$1.95	\$0.10	\$0.04	
3 rd 6 months		\$1.82	\$0.10	\$0.04	
2 nd 6 Months		\$1.68	\$0.10	\$0.04	
2 nd 3 Months		\$1.54	\$0.10	\$0.04	
1 st 3 Months	-	\$1.40	\$0.10	\$0.04	

	Total Employee Deductions			
	Straight Time Hours	1.5X Overtime Hours	2X Overtime Hours	
General Foreman	\$3.490	\$5.215	\$6.940	
Foreman	\$3.350	\$5.005	\$6.660	
Journeyman	\$2.930	\$4.375	\$5.820	
Apprentices:				
8 th 6 months	\$2.650	\$3.955	\$5.260	
7 th 6 months	\$2.510	\$3.745	\$4.980	
6 th 6 months	\$2.370	\$3.535	\$4.700	
5 th 6 months	\$2.230	\$3.325	\$4.420	
4 th 6 months	\$2.090	\$3.115	\$4.140	
3 rd 6 months	\$1.960	\$2.920	\$3.880	
2 nd 6 Months	\$1.820	\$2.710	\$3.600	
2 nd 3 Months	\$1.680	\$2.500	\$3.320	
1 st 3 Months	\$1.540	\$2.290	\$3.040	

Employer Contributions and Employee Deductions Marked "E" paid based on "Hours Earned", those marked "W" paid based on "Hours Worked"
Standard Agreement - Benefits & Pension are Hours Earned; all other contributions are Hours Worked

^{**}LNG Canada - All contributions are Hours Worked <u>except</u> Pension at Hours Earned

April 28, 2024 - LNG Canada						
Hourly Dues (6%)	BCYT Fund	Rehabilitation				
Е	E	W				
\$3.75	\$0.10	\$0.04				
\$3.60	\$0.10	\$0.04				
\$3.13	\$0.10	\$0.04				
\$2.81	\$0.10	\$0.04				
\$2.66	\$0.10	\$0.04				
\$2.50	\$0.10	\$0.04				
\$2.35	\$0.10	\$0.04				
\$2.19	\$0.10	\$0.04				
\$2.03	\$0.10	\$0.04				
\$1.88	\$0.10	\$0.04				
\$1.72	\$0.10	\$0.04				
\$1.56	\$0.10	\$0.04				

Total Employee Deductions						
Straight Time	1.75X Overtime	2X Overtime				
Hours	Hours	Hours				
\$4.564	\$6.778	\$7.740				
\$4.388	\$6.515	\$7.440				
\$3.835	\$5.693	\$6.500				
\$3.459	\$5.133	\$5.860				
\$3.283	\$4.870	\$5.560				
\$3.095	\$4.590	\$5.240				
\$2.919	\$4.328	\$4.940				
\$2.731	\$4.048	\$4.620				
\$2.543	\$3.768	\$4.300				
\$2.367	\$3.505	\$4.000				
\$2.179	\$3.225 \$3.680					
\$1.991	\$2.945	\$3.360				

Heat & Frost Insulators - LNG Canada ONLY

Classification		Standard Agreement Base Rate	LNG Base Rate	1.175X Blended Rate	1.75X OT Rate	2X OT Rate
General Foreperson	120%	\$55.85	\$62.54	\$73.49	\$109.45	\$125.09
Foreperson	115%	\$53.52	\$59.94	\$70.43	\$104.89	\$119.88
Journeyman	100%	\$46.54	\$52.12	\$61.24	\$91.21	\$104.24
Apprentices:						
8 th 6 months	90%	\$41.89	\$46.91	\$55.12	\$82.09	\$93.82
7 th 6 months	85%	\$39.56	\$44.30	\$52.05	\$77.53	\$88.60
6 th 6 months	80%	\$37.23	\$41.70	\$48.99	\$72.97	\$83.39
5 th 6 months	75%	\$34.91	\$39.09	\$45.93	\$68.41	\$78.18
4 th 6 months	70%	\$32.58	\$36.48	\$42.87	\$63.85	\$72.97
3 rd 6 months	65%	\$30.25	\$33.88	\$39.81	\$59.29	\$67.76
2 nd 6 Months	60%	\$27.92	\$31.27	\$36.74	\$54.73	\$62.54
2 nd 3 Months	55%	\$25.60	\$28.67	\$33.68	\$50.17	\$57.33
1 st 3 Months	50%	\$23.27	\$26.06	\$30.62	\$45.61	\$52.12

^{*} LNG Base Rate is equal to the Standard Agreement rate plus 12%



Heat & Frost Insulators, Local 118 Standard Agreement - Industrial Projects

			October 29, 2023			April 2	28, 2024		
Breakdown of Mo	onetary Package	Straight Time Hourly Wage Rate	Vacation & Holiday Pay (12%)	Total Employer Contributions *	Total Monetary Package *	Straight Time Hourly Wage Rate	Vacation & Holiday Pay (12%)	Total Employer Contributions *	Total Monetary Package *
General Foreperson	120%	\$53.80	\$6.46	\$10.77	\$71.03	\$55.85	\$6.70	\$10.87	\$73.42
Foreperson	115%	\$51.55	\$6.19	\$10.77	\$68.51	\$53.52	\$6.42	\$10.87	\$70.81
Journeyman	100%	\$44.83	\$5.38	\$10.77	\$60.98	\$46.54	\$5.58	\$10.87	\$62.99
Apprentices:									
8 th 6 months	90%	\$40.35	\$4.84	\$10.77	\$55.96	\$41.89	\$5.03	\$10.87	\$57.79
7 th 6 months	85%	\$38.11	\$4.57	\$10.77	\$53.45	\$39.56	\$4.75	\$10.87	\$55.18
6 th 6 months	80%	\$35.86	\$4.30	\$10.77	\$50.93	\$37.23	\$4.47	\$10.87	\$52.57
5 th 6 months	75%	\$33.62	\$4.03	\$10.77	\$48.42	\$34.91	\$4.19	\$10.87	\$49.97
4 th 6 months	70%	\$31.38	\$3.77	\$10.77	\$45.92	\$32.58	\$3.91	\$10.87	\$47.36
3 rd 6 months	65%	\$29.14	\$3.50	\$10.77	\$43.41	\$30.25	\$3.63	\$10.87	\$44.75
2 nd 6 Months	60%	\$26.90	\$3.23	\$10.77	\$40.90	\$27.92	\$3.35	\$10.87	\$42.14
2 nd 3 Months	55%	\$24.66	\$2.96	\$10.77	\$38.39	\$25.60	\$3.07	\$10.87	\$39.54
1 st 3 Months	50%	\$22.42	\$2.69	\$10.77	\$35.88	\$23.27	\$2.79	\$10.87	\$36.93
Employer Co		<u> </u>		· 29, 2023				28, 2024	
Health & Welfare	E			.260				.360	
Pension	E			5.60				5.60	
Contract Administration	W	H		0.13				0.13	
Rehabilitation	W	H		0.04				0.04	
JAPlan	W		<u>-</u>	0.01				0.01	
BCBCBTU	W		-).05).60				0.05	
Apprenticeship BCICA	W W		<u>_</u>).24).60).24	
Education	W).56	
Health Hazard	W		\$0.56 \$0.13).13	
Scholarship	W		\$0.005					.005	
LMCT Fund	W		\$0.05					0.05	
D&A Society	W	1	\$0.01					0.01	
Promotional Fund	W		\$0.080					.080	
* Total Employer Contributio	ons - Straight Time Hours	i	\$10.765				\$10).865	
* Total Employer Contributio				5.195				5.345	
* Total Employer Contributio			·	9.625				9.825	
p /		\$13.023				7			

Heat & Frost Insulators, Local 118 Standard Agreement - Industrial Projects

		October 29, 2023			
Employee Deductions		Hourly Dues (6%)	BCYT Fund	Rehabilitation	
		E	E	W	
General Foreman		\$3.23	\$0.10	\$0.04	
Foreman		\$3.09	\$0.10	\$0.04	
Journeyman		\$2.69	\$0.10	\$0.04	
Apprentices:					
8 th 6 months		\$2.42	\$0.10	\$0.04	
7 th 6 months		\$2.29	\$0.10	\$0.04	
6 th 6 months		\$2.15	\$0.10	\$0.04	
5 th 6 months		\$2.02	\$0.10	\$0.04	
4 th 6 months		\$1.88	\$0.10	\$0.04	
3 rd 6 months		\$1.75	\$0.10	\$0.04	
2 nd 6 Months		\$1.61	\$0.10	\$0.04	
2 nd 3 Months		\$1.48	\$0.10	\$0.04	
1 st 3 Months		\$1.35	\$0.10	\$0.04	

	Total Employee Deductions				
	Straight Time	1.5X Overtime	2X Overtime		
	Hours	Hours	Hours		
General Foreperson	\$3.370	\$5.035	\$6.700		
Foreperson	\$3.230	\$4.825	\$6.420		
Journeyman	\$2.830	\$4.225	\$5.620		
Apprentices:					
8 th 6 months	\$2.560	\$3.820	\$5.080		
7 th 6 months	\$2.430	\$3.625	\$4.820		
6 th 6 months	\$2.290	\$3.415	\$4.540		
5 th 6 months	\$2.160	\$3.220	\$4.280		
4 th 6 months	\$2.020	\$3.010	\$4.000		
3 rd 6 months	\$1.890	\$2.815	\$3.740		
2 nd 6 Months	\$1.750	\$2.605	\$3.460		
2 nd 3 Months	\$1.620	\$2.410	\$3.200		
1 st 3 Months	\$1.490	\$2.215	\$2.940		

Employer Contributions and Employee Deductions marked "E" paid/deducted based on hours Earned Employer Contributions and Employee Deductions marked "W" paid/deducted based on hours Worked

April 28, 2024						
Hourly Dues (6%)	BCYT Fund	Rehabilitation				
E	E	W				
\$3.35	\$0.10	\$0.04				
\$3.21	\$0.10	\$0.04				
\$2.79	\$0.10	\$0.04				
\$2.51	\$0.10	\$0.04				
\$2.37	\$0.10	\$0.04				
\$2.23	\$0.10	\$0.04				
\$2.09	\$0.10	\$0.04				
\$1.95	\$0.10	\$0.04				
\$1.82	\$0.10	\$0.04				
\$1.68	\$0.10	\$0.04				
\$1.54	\$0.10	\$0.04				
\$1.40	\$0.10	\$0.04				

Total Employee Deductions							
Straight Time	1.5X Overtime	2X Overtime					
Hours	Hours	Hours					
\$3.490	\$5.215	\$6.940					
\$3.350	\$5.005	\$6.660					
\$2.930	\$4.375	\$5.820					
\$2.650	\$3.955	\$5.260					
\$2.510	\$3.745	\$4.980					
\$2.370	\$3.535	\$4.700					
\$2.230	\$3.325	\$4.420					
\$2.090	\$3.115	\$4.140					
\$1.960	\$2.920	\$3.880					
\$1.820	\$2.710	\$3.600					
\$1.680	\$2.500	\$3.320					
\$1.540	\$2.290	\$3.040					

Heat & Frost Insulators, Local 118 Standard Agreement - C/I Projects

			Octob	er 29, 2023					April	28, 2024			
Breakdown of Monetary Package	Straight Time Hourly Wage Rate	Vacation & Holiday Pay ¹	Health & Welfare	Pension	Total Employer Contributions *	Total Monetary Package *	Straight Time Hourly Wage Rate	Vacation & Holiday Pay ¹	Health & Welfare	Pension	Total Employer Contributions *	Total Monetary Package *	
Foreperson 110%	\$42.31	\$5.08	\$3.58	\$3.66	\$1.21	\$55.841	\$43.93	\$5.27	\$3.98	\$3.66	\$1.21	\$58.045	
Journeyperson 100%	\$38.46	\$3.85	\$3.26	\$3.21	\$1.21	\$49.985	\$39.94	\$3.99	\$3.36	\$3.21	\$1.21	\$51.705	
Apprentices:													
8 th 6 months 90%	\$34.61	\$3.46	\$3.26	\$3.21	\$1.21	\$45.745	\$35.95	\$3.60	\$3.36	\$3.21	\$1.21	\$47.325	
7 th 6 months 85%	\$32.69	\$3.27	\$3.26	\$3.21	\$1.21	\$43.635	\$33.95	\$3.40	\$3.36	\$3.21	\$1.21	\$45.125	
6 th 6 months 80%	\$30.77	\$3.08	\$3.26	\$3.21	\$1.21	\$41.525	\$31.95	\$3.20	\$3.36	\$3.21	\$1.21	\$42.925	
5 th 6 months 75%	\$28.85	\$2.89	\$3.26	\$3.21	\$1.21	\$39.415	\$29.96	\$3.00	\$3.36	\$3.21	\$1.21	\$40.735	
4 th 6 months 70%	\$26.92	\$2.69	\$3.26	\$3.21	\$1.21	\$37.285	\$27.96	\$2.80	\$3.36	\$3.21	\$1.21	\$38.535	
3 rd 6 months 65%	\$25.00	\$2.50	\$3.26	\$3.21	\$1.21	\$35.175	\$25.96	\$2.60	\$3.36	\$3.21	\$1.21	\$36.335	
2 nd 6 Months 60%	\$23.08	\$2.31	\$3.26	\$3.21	\$1.21	\$33.065	\$23.96	\$2.40	\$3.36	\$3.21	\$1.21	\$34.135	
2 nd 3 Months 55%	\$21.15	\$2.12	\$3.26	\$3.21	\$1.21	\$30.945	\$21.97	\$2.20	\$3.36	\$3.21	\$1.21	\$31.945	
1 st 3 Months 50%	\$19.23	\$1.92	\$3.26	\$3.21	\$1.21	\$28.825	\$19.97	\$2.00	\$3.36	\$3.21	\$1.21	\$29.745	
Employer Contributions		October 29, 2023						April 28, 2024					
Contract Administration	v			\$0.13				\$0.13					
Rehabilitation	V			\$0.04				\$0.04					
JA Plan	V			\$0.01						\$0.01			
BCBCBTU	V			\$0.05						\$0.05			
Apprenticeship	v			\$0.60						\$0.60			
BCICA	V			\$0.24						\$0.24			
LMCT Fund	V			\$0.05						\$0.05			
D&A Society	v			\$0.01						\$0.01			
Promotional Fund	v		, 1	\$0.080					Ç	0.080			
* Total Employer Contributions - Straight Time Hours				\$1.21						\$1.21			
* Total Employer Contributions - 1.5X Overtime Hours				\$1.21						\$1.21			
* Total Employer Contributions - 2X Overtime Hours				\$1.21						\$1.21			

^{1.} Vacation and Holiday Pay is 10% for Journeymen and Apprentices, 12% for Forepersons

Heat & Frost Insulators, Local 118 Standard Agreement - C/I Projects

	0	ctober 29, 202	23
Employee Deductions	Hourly Dues (5%)	BCYT Fund	Rehabilitation
	E	Е	W
Foreperson	\$2.12	\$0.10	\$0.04
Journeyman	\$1.92	\$0.10	\$0.04
Apprentices:			
8 th 6 months	\$1.73	\$0.10	\$0.04
7 th 6 months	\$1.63	\$0.10	\$0.04
6 th 6 months	\$1.54	\$0.10	\$0.04
5 th 6 months	\$1.44	\$0.10	\$0.04
4 th 6 months	\$1.35	\$0.10	\$0.04
3 rd 6 months	\$1.25	\$0.10	\$0.04
2 nd 6 Months	\$1.15	\$0.10	\$0.04
2 nd 3 Months	\$1.06	\$0.10	\$0.04
1 st 3 Months	\$0.96	\$0.10	\$0.04
	Total E	mployee Ded	uctions
	Straight Time	1.5X Overtime	2X Overtime
	Hours	Hours	Hours

	Total Employee Beaderions				
	Straight Time	1.5X Overtime	2X Overtime		
	Hours	Hours	Hours		
Foreperson	\$2.26	\$3.37	\$4.48		
Journeyman	\$2.06	\$3.07	\$4.08		
Apprentices:					
8 th 6 months	\$1.87	\$2.785	\$3.70		
7 th 6 months	\$1.77	\$2.635	\$3.50		
6 th 6 months	\$1.68	\$2.50	\$3.32		
5 th 6 months	\$1.58	\$2.35	\$3.12		
4 th 6 months	\$1.49	\$2.215	\$2.94		
3 rd 6 months	\$1.39	\$2.065	\$2.74		
2 nd 6 Months	\$1.29	\$1.915	\$2.54		
2 nd 3 Months	\$1.20	\$1.78	\$2.36		
1 st 3 Months	\$1.10	\$1.63	\$2.16		

Employer Contributions and Employee Deductions marked "E" paid/deducted based on hours Earned Employer Contributions and Employee Deductions marked "W" paid/deducted based on hours Worked

	April 28, 2024	
Hourly Dues (5%)	BCYT Fund	Rehabilitation
E	E	W
\$2.20	\$0.10	\$0.04
\$2.00	\$0.10	\$0.04
\$1.80	\$0.10	\$0.04
\$1.70	\$0.10	\$0.04
\$1.60	\$0.10	\$0.04
\$1.50	\$0.10	\$0.04
\$1.40	\$0.10	\$0.04
\$1.30	\$0.10	\$0.04
\$1.20	\$0.10	\$0.04
\$1.10	\$0.10	\$0.04
\$1.00	\$0.10	\$0.04
Takale	mandarraa Dadi	

Total E	mployee Ded၊	uctions
Straight Time	1.5X Overtime	2X Overtime
Hours	Hours	Hours
\$2.34	\$3.49	\$4.64
\$2.14	\$3.19	\$4.24
\$1.94	\$2.89	\$3.84
\$1.84	\$2.74	\$3.64
\$1.74	\$2.59	\$3.44
\$1.64	\$2.44	\$3.24
\$1.54	\$2.29	\$3.04
\$1.44	\$2.14	\$2.84
\$1.34	\$1.99	\$2.64
\$1.24	\$1.84	\$2.44
\$1.14	\$1.69	\$2.24



Inside Electrical Workers Agreement - Local 213 - Commercial, Institutional, Industrial Projects

				October 29, 2	2023		April 28, 2024				
Breakdown of Monetary Package		Straight Time Hourly Wage Rate	Vacation & Holiday Pay (12%)	Pension	Total Employer Contributions *	Total Monetary Package	Straight Time Hourly Wage Rate	Vacation & Holiday Pay (12%)	Pension	Total Employer Contributions *	Total Monetary Package
General Chargehand	133%	\$61.34	\$7.36	\$6.05	\$3.59	\$78.34	\$63.80	\$7.66	\$6.05	\$3.59	\$81.10
"A" Chargehand	123%	\$56.73	\$6.81	\$6.05	\$3.59	\$73.18	\$59.00	\$7.08	\$6.05	\$3.59	\$75.72
"B" Chargehand	112%	\$51.65	\$6.20	\$6.05	\$3.59	\$67.49	\$53.73	\$6.45	\$6.05	\$3.59	\$69.82
Cable Splicer Chargehand	120%	\$55.34	\$6.64	\$6.05	\$3.59	\$71.62	\$57.56	\$6.91	\$6.05	\$3.59	\$74.11
Cable Splicer	112%	\$51.65	\$6.20	\$6.05	\$3.59	\$67.49	\$53.73	\$6.45	\$6.05	\$3.59	\$69.82
Service Electrician	112%	\$51.65	\$6.20	\$6.05	\$3.59	\$67.49	\$53.73	\$6.45	\$6.05	\$3.59	\$69.82
Instrument Technician	100%	\$46.12	\$5.53	\$6.05	\$3.59	\$61.29	\$47.97	\$5.76	\$6.05	\$3.59	\$63.37
Journey Electrician	100%	\$46.12	\$5.53	\$6.05	\$3.59	\$61.29	\$47.97	\$5.76	\$6.05	\$3.59	\$63.37
Journey Winder	100%	\$46.12	\$5.53	\$6.05	\$3.59	\$61.29	\$47.97	\$5.76	\$6.05	\$3.59	\$63.37
Journey Welder	100%	\$46.12	\$5.53	\$6.05	\$3.59	\$61.29	\$47.97	\$5.76	\$6.05	\$3.59	\$63.37
8 th Term Apprentice	90%	\$41.51	\$4.98	\$4.54	\$3.59	\$54.62	\$43.17	\$5.18	\$4.54	\$3.59	\$56.48
7 th Term Apprentice	85%	\$39.20	\$4.70	\$4.54	\$3.59	\$52.03	\$40.77	\$4.89	\$4.54	\$3.59	\$53.79
6 th Term Apprentice	80%	\$36.90	\$4.43	\$3.03	\$3.59	\$47.95	\$38.38	\$4.61	\$3.03	\$3.59	\$49.61
5 th Term Apprentice	75%	\$34.59	\$4.15	\$3.03	\$3.59	\$45.36	\$35.98	\$4.32	\$3.03	\$3.59	\$46.92
4 th Term Apprentice	70%	\$32.28	\$3.87	\$1.51	\$3.59	\$41.25	\$33.58	\$4.03	\$1.51	\$3.59	\$42.71
3 rd Term Apprentice	65%	\$29.98	\$3.60	\$1.51	\$3.59	\$38.68	\$31.18	\$3.74	\$1.51	\$3.59	\$40.02
2 nd Term Apprentice	60%	\$27.67	\$3.32	\$0.00	\$3.59	\$34.58	\$28.78	\$3.45	\$0.00	\$3.59	\$35.82
1 st Term Apprentice	55%	\$25.37	\$3.04	\$0.00	\$3.59	\$32.00	\$26.38	\$3.17	\$0.00	\$3.59	\$33.14
Pre-Apprentice	50%	\$23.06	\$2.77	\$0.00	\$3.59	\$29.42	\$23.99	\$2.88	\$0.00	\$3.59	\$30.46
Pre-Apprentice	45%	\$20.75	\$2.49	\$0.00	\$3.59	\$26.83	\$21.59	\$2.59	\$0.00	\$3.59	\$27.77

Employer Contributions ¹		October 29, 2023	April 28, 2024
Health & Welfare	E	\$2.30	\$2.30
Industry Training Fund	W	\$0.61	\$0.61
Electrical Industry Bursary Fund	W	\$0.07	\$0.07
Job Ready Dispatch	W	\$0.15	\$0.15
Industry Drug & Alcohol Rehabilitation Fund	W	\$0.04	\$0.04
Jurisdictional Assignment Plan	W	\$0.01	\$0.01
Joint Industry Promotion Fund	W	\$0.05	\$0.05
Electrical Contractors Association	W	\$0.17	\$0.17
Contract Administration	W	\$0.13	\$0.13
BCBCBTU	W	\$0.05	\$0.05
D&A Policy	W	\$0.01	\$0.01
* Total Employer Contributions - Straight Time Hours		\$3.59	\$3.59
Total Employer Contributions - 1.5X Overtime Hours		\$4.74	\$4.74
Total Employer Contributions - 2X Overtime Hours		\$5.89	\$5.89

^{1.} Employer Contributions marked "W" paid based on "Hours Worked", those marked "E" paid based on Hours Earned.

Inside Electrical Workers Agreement - Local 213 - Residential Projects

				October 29, 2	023		April 28, 2024				
Breakdown of Monetary Package		Straight Time Hourly Wage Rate	Vacation & Holiday Pay (10%)	Pension	Total Employer Contributions *	Total Monetary Package	Straight Time Hourly Wage Rate	Vacation & Holiday Pay (10%)	Pension	Total Employer Contributions *	Total Monetary Package
Chargehand	112%	\$40.95	\$4.10	\$6.05	\$3.59	\$54.69	\$42.63	\$4.26	\$6.05	\$3.59	\$56.53
Journey Electrician	100%	\$36.56	\$3.66	\$6.05	\$3.59	\$49.86	\$38.06	\$3.81	\$6.05	\$3.59	\$51.51
8 th Term Apprentice	90%	\$32.90	\$3.29	\$4.54	\$3.59	\$44.32	\$34.25	\$3.43	\$4.54	\$3.59	\$45.81
7 th Term Apprentice	80%	\$29.25	\$2.93	\$4.54	\$3.59	\$40.31	\$30.45	\$3.05	\$4.54	\$3.59	\$41.63
6 th Term Apprentice	75%	\$27.42	\$2.74	\$3.03	\$3.59	\$36.78	\$28.55	\$2.86	\$3.03	\$3.59	\$38.03
5 th Term Apprentice	70%	\$25.59	\$2.56	\$3.03	\$3.59	\$34.77	\$26.64	\$2.66	\$3.03	\$3.59	\$35.92
4 th Term Apprentice	65%	\$23.76	\$2.38	\$1.51	\$3.59	\$31.24	\$24.74	\$2.47	\$1.51	\$3.59	\$32.31
3 rd Term Apprentice	60%	\$21.94	\$2.19	\$1.51	\$3.59	\$29.23	\$22.84	\$2.28	\$1.51	\$3.59	\$30.22
2 nd Term Apprentice	55%	\$20.11	\$2.01	\$0.00	\$3.59	\$25.71	\$20.93	\$2.09	\$0.00	\$3.59	\$26.61
1 st Term Apprentice	50%	\$18.28	\$1.83	\$0.00	\$3.59	\$23.70	\$19.03	\$1.90	\$0.00	\$3.59	\$24.52
Pre-Apprentice ²	50%	\$18.28	\$1.83	\$0.00	\$3.59	\$23.70	\$19.03	\$1.90	\$0.00	\$3.59	\$24.52
Pre-Apprentice ²	45%	\$16.75	\$1.68	\$0.00	\$3.59	\$22.02	\$17.40	\$1.74	\$0.00	\$3.59	\$22.73

Employer Contributions ¹		October 29, 2023	April 28, 2024
Health & Welfare	Е	\$2.30	\$2.30
Industry Training Fund	W	\$0.61	\$0.61
Electrical Industry Bursary Fund	W	\$0.07	\$0.07
Job Ready Dispatch	W	\$0.15	\$0.15
Industry Drug & Alcohol Rehabilitation Fund	W	\$0.04	\$0.04
Jurisdictional Assignment Plan	W	\$0.01	\$0.01
Joint Industry Promotion Fund	W	\$0.05	\$0.05
Electrical Contractors Association	W	\$0.17	\$0.17
Contract Administration	W	\$0.13	\$0.13
BCBCBTU	W	\$0.05	\$0.05
D&A Policy	W	\$0.01	\$0.01
* Total Employer Contributions - Straight Time Hours		\$3.59	\$3.59
Total Employer Contributions - 1.5X Overtime Hours		\$4.74	\$4.74
Total Employer Contributions - 2X Overtime Hours		\$5.89	\$5.89

^{1.} Employer Contributions marked "W" paid based on "Hours Worked", those marked "E" paid based on Hours Earned.

^{2.} Pre-Apprentice Rate Amended as required to ensure compliance with BC Minimum Wage.

Inside Electrical Workers Agreement - Local 213 - Enabled Industrial Projects

				October 29, 2	2023		April 28, 2024					
Breakdown of Monetary Package		Straight Time Hourly Wage Rate	Vacation & Holiday Pay (12%)	Pension	Total Employer Contributions *	Total Monetary Package	Straight Time Hourly Wage Rate	Vacation & Holiday Pay (12%)	Pension	Total Employer Contributions *	Total Monetary Package	
General Chargehand	133%	\$66.14	\$7.94	\$6.05	\$3.59	\$83.72	\$68.80	\$8.26	\$6.05	\$3.59	\$86.70	
"A" Chargehand	123%	\$61.17	\$7.34	\$6.05	\$3.59	\$78.15	\$63.63	\$7.64	\$6.05	\$3.59	\$80.91	
"B" Chargehand	112%	\$55.70	\$6.68	\$6.05	\$3.59	\$72.02	\$57.94	\$6.95	\$6.05	\$3.59	\$74.53	
Cable Splicer Chargehand	120%	\$59.68	\$7.16	\$6.05	\$3.59	\$76.48	\$62.08	\$7.45	\$6.05	\$3.59	\$79.17	
Cable Splicer	112%	\$55.70	\$6.68	\$6.05	\$3.59	\$72.02	\$57.94	\$6.95	\$6.05	\$3.59	\$74.53	
Service Electrician	112%	\$55.70	\$6.68	\$6.05	\$3.59	\$72.02	\$57.94	\$6.95	\$6.05	\$3.59	\$74.53	
Instrument Technician	100%	\$49.73	\$5.97	\$6.05	\$3.59	\$65.34	\$51.73	\$6.21	\$6.05	\$3.59	\$67.58	
Journey Electrician	100%	\$49.73	\$5.97	\$6.05	\$3.59	\$65.34	\$51.73	\$6.21	\$6.05	\$3.59	\$67.58	
Journey Winder	100%	\$49.73	\$5.97	\$6.05	\$3.59	\$65.34	\$51.73	\$6.21	\$6.05	\$3.59	\$67.58	
Journey Welder	100%	\$49.73	\$5.97	\$6.05	\$3.59	\$65.34	\$51.73	\$6.21	\$6.05	\$3.59	\$67.58	
8 th Term Apprentice	90%	\$44.76	\$5.37	\$4.54	\$3.59	\$58.26	\$46.56	\$5.59	\$4.54	\$3.59	\$60.28	
7 th Term Apprentice	85%	\$42.27	\$5.07	\$4.54	\$3.59	\$55.47	\$43.97	\$5.28	\$4.54	\$3.59	\$57.38	
6 th Term Apprentice	80%	\$39.78	\$4.77	\$3.03	\$3.59	\$51.17	\$41.38	\$4.97	\$3.03	\$3.59	\$52.97	
5 th Term Apprentice	75%	\$37.30	\$4.48	\$3.03	\$3.59	\$48.40	\$38.80	\$4.66	\$3.03	\$3.59	\$50.08	
4 th Term Apprentice	70%	\$34.81	\$4.18	\$1.51	\$3.59	\$44.09	\$36.21	\$4.35	\$1.51	\$3.59	\$45.66	
3 rd Term Apprentice	65%	\$32.32	\$3.88	\$1.51	\$3.59	\$41.30	\$33.62	\$4.03	\$1.51	\$3.59	\$42.75	
2 nd Term Apprentice	60%	\$29.84	\$3.58	\$0.00	\$3.59	\$37.01	\$31.04	\$3.72	\$0.00	\$3.59	\$38.35	
1 st Term Apprentice	55%	\$27.35	\$3.28	\$0.00	\$3.59	\$34.22	\$28.45	\$3.41	\$0.00	\$3.59	\$35.45	
Pre-Apprentice	50%	\$24.87	\$2.98	\$0.00	\$3.59	\$31.44	\$25.87	\$3.10	\$0.00	\$3.59	\$32.56	
Pre-Apprentice	45%	\$22.38	\$2.69	\$0.00	\$3.59	\$28.66	\$23.28	\$2.79	\$0.00	\$3.59	\$29.66	

Employer Contributions ¹	October 29, 2023	April 28, 2024
Health & Welfare	\$2.30	\$2.30
Industry Training Fund	\$0.61	\$0.61
Electrical Industry Bursary Fund	\$0.07	\$0.07
Job Ready Dispatch	\$0.15	\$0.15
Industry Drug & Alcohol Rehabilitation Fund	\$0.04	\$0.04
Jurisdictional Assignment Plan	\$0.01	\$0.01
Joint Industry Promotion Fund	\$0.05	\$0.05
Electrical Contractors Association	\$0.17	\$0.17
Contract Administration	\$0.13	\$0.13
BCBCBTU	\$0.05	\$0.05
D&A Policy	\$0.01	\$0.01
* Total Employer Contributions - Straight Time Hours	\$3.59	\$3.59
Total Employer Contributions - 1.5X Overtime Hours	\$4.74	\$4.74
Total Employer Contributions - 2X Overtime Hours	\$5.89	\$5.89

^{1.} Employer Contributions marked "W" paid based on "Hours Worked", those marked "E" paid based on Hours Earned.



Inside Electrical Workers Agreement - Local 993 - Commercial, Institutional, Industrial Projects <u>Employees With Group RRSP Only</u>

				October 29, 2	023				April 28, 20	24	
Breakdown of Monetary Package		Straight Time Hourly Wage Rate	Vacation & Holiday Pay (12%)	Group RRSP	Total Employer Contributions *	Total Monetary Package	Straight Time Hourly Wage Rate	Vacation & Holiday Pay (12%)	Group RRSP	Total Employer Contributions *	Total Monetary Package
General Chargehand	133%	\$61.35	\$7.36	\$5.70	\$3.58	\$77.99	\$63.81	\$7.66	\$5.70	\$3.58	\$80.75
"A" Chargehand	123%	\$56.74	\$6.81	\$5.70	\$3.58	\$72.83	\$59.02	\$7.08	\$5.70	\$3.58	\$75.38
"B" Chargehand	112%	\$51.67	\$6.20	\$5.70	\$3.58	\$67.15	\$53.74	\$6.45	\$5.70	\$3.58	\$69.47
Cable Splicer Chargehand	120%	\$55.36	\$6.64	\$5.70	\$3.58	\$71.28	\$57.58	\$6.91	\$5.70	\$3.58	\$73.77
Cable Splicer	112%	\$51.67	\$6.20	\$5.70	\$3.58	\$67.15	\$53.74	\$6.45	\$5.70	\$3.58	\$69.47
Service Electrician	112%	\$51.67	\$6.20	\$5.70	\$3.58	\$67.15	\$53.74	\$6.45	\$5.70	\$3.58	\$69.47
Instrument Technician	100%	\$46.13	\$5.54	\$5.70	\$3.58	\$60.95	\$47.98	\$5.76	\$5.70	\$3.58	\$63.02
Journey Electrician	100%	\$46.13	\$5.54	\$5.70	\$3.58	\$60.95	\$47.98	\$5.76	\$5.70	\$3.58	\$63.02
Journey Winder	100%	\$46.13	\$5.54	\$5.70	\$3.58	\$60.95	\$47.98	\$5.76	\$5.70	\$3.58	\$63.02
Journey Welder	100%	\$46.13	\$5.54	\$5.70	\$3.58	\$60.95	\$47.98	\$5.76	\$5.70	\$3.58	\$63.02
8 th Term Apprentice	90%	\$41.52	\$4.98	\$4.28	\$3.58	\$54.36	\$43.18	\$5.18	\$4.28	\$3.58	\$56.22
7 th Term Apprentice	85%	\$39.21	\$4.71	\$4.28	\$3.58	\$51.78	\$40.78	\$4.89	\$4.28	\$3.58	\$53.53
6 th Term Apprentice	80%	\$36.90	\$4.43	\$2.85	\$3.58	\$47.76	\$38.38	\$4.61	\$2.85	\$3.58	\$49.42
5 th Term Apprentice	75%	\$34.60	\$4.15	\$2.85	\$3.58	\$45.18	\$35.99	\$4.32	\$2.85	\$3.58	\$46.74
4 th Term Apprentice	70%	\$32.29	\$3.87	\$1.43	\$3.58	\$41.17	\$33.59	\$4.03	\$1.43	\$3.58	\$42.63
3 rd Term Apprentice	65%	\$29.98	\$3.60	\$1.43	\$3.58	\$38.59	\$31.19	\$3.74	\$1.43	\$3.58	\$39.94
2 nd Term Apprentice	60%	\$27.68	\$3.32	\$0.00	\$3.58	\$34.58	\$28.79	\$3.45	\$0.00	\$3.58	\$35.82
1 st Term Apprentice	55%	\$25.37	\$3.04	\$0.00	\$3.58	\$31.99	\$26.39	\$3.17	\$0.00	\$3.58	\$33.14
Pre-Apprentice	50%	\$23.07	\$2.77	\$0.00	\$3.58	\$29.42	\$23.99	\$2.88	\$0.00	\$3.58	\$30.45
Pre-Apprentice	45%	\$20.76	\$2.49	\$0.00	\$3.58	\$26.83	\$21.59	\$2.59	\$0.00	\$3.58	\$27.76

Employer Contributions ¹		October 29, 2023	April 28, 2024			
Health & Welfare	Е	\$2.50	\$2.50			
Industry Training Fund	W	\$0.31	\$0.31			
Electrical Industry Bursary Fund	W	\$0.07	\$0.07			
Job Ready Dispatch	W	\$0.15	\$0.15			
Industry Drug & Alcohol Rehabilitation Fund	W	\$0.04	\$0.04			
Jurisdictional Assignment Plan	W	\$0.01	\$0.01			
Joint Industry Promotion Fund	W	\$0.10	\$0.10			
Electrical Contractors Association	W	\$0.17	\$0.17			
Contract Administration	W	\$0.13	\$0.13			
BCBCBTU	W	\$0.05	\$0.05			
D&A Policy	W	\$0.01	\$0.01			
Library Fund	W	\$0.04	\$0.04			
* Total Employer Contributions - Straight Time Hours		\$3.58	\$3.58			
Total Employer Contributions - 1.5X Overtime Hours		\$4.83	\$4.83			
Total Employer Contributions - 2X Overtime Hours		\$6.08	\$6.08			

^{1.} Employer Contributions marked "W" paid based on "Hours Worked", those marked "E" paid based on Hours Earned.

Inside Electrical Workers Agreement - Local 993 - Commercial, Institutional, Industrial Projects <u>Employees With Retirement Split - RRSP and Pension</u>

				Octo	ber 29, 2023	3		April 28, 2024					
Breakdown of Monetar	Breakdown of Monetary Package		Vacation & Holiday Pay (12%)	Group RRSP	Pension	Total Employer Contributions *	Total Monetary Package	Straight Time Hourly Wage Rate	Vacation & Holiday Pay (12%)	Group RRSP	Pension	Total Employer Contributions *	Total Monetary Package
General Chargehand	133%	\$61.35	\$7.36	\$2.40	\$3.30	\$3.58	\$77.99	\$63.81	\$7.66	\$2.40	\$3.30	\$3.58	\$80.75
"A" Chargehand	123%	\$56.74	\$6.81	\$2.40	\$3.30	\$3.58	\$72.83	\$59.02	\$7.08	\$2.40	\$3.30	\$3.58	\$75.38
"B" Chargehand	112%	\$51.67	\$6.20	\$2.40	\$3.30	\$3.58	\$67.15	\$53.74	\$6.45	\$2.40	\$3.30	\$3.58	\$69.47
Cable Splicer Chargehand	120%	\$55.36	\$6.64	\$2.40	\$3.30	\$3.58	\$71.28	\$57.58	\$6.91	\$2.40	\$3.30	\$3.58	\$73.77
Cable Splicer	112%	\$51.67	\$6.20	\$2.40	\$3.30	\$3.58	\$67.15	\$53.74	\$6.45	\$2.40	\$3.30	\$3.58	\$69.47
Service Electrician	112%	\$51.67	\$6.20	\$2.40	\$3.30	\$3.58	\$67.15	\$53.74	\$6.45	\$2.40	\$3.30	\$3.58	\$69.47
Instrument Technician	100%	\$46.13	\$5.54	\$2.40	\$3.30	\$3.58	\$60.95	\$47.98	\$5.76	\$2.40	\$3.30	\$3.58	\$63.02
Journey Electrician	100%	\$46.13	\$5.54	\$2.40	\$3.30	\$3.58	\$60.95	\$47.98	\$5.76	\$2.40	\$3.30	\$3.58	\$63.02
Journey Winder	100%	\$46.13	\$5.54	\$2.40	\$3.30	\$3.58	\$60.95	\$47.98	\$5.76	\$2.40	\$3.30	\$3.58	\$63.02
Journey Welder	100%	\$46.13	\$5.54	\$2.40	\$3.30	\$3.58	\$60.95	\$47.98	\$5.76	\$2.40	\$3.30	\$3.58	\$63.02
8 th Term Apprentice	90%	\$41.52	\$4.98	\$1.80	\$2.48	\$3.58	\$54.36	\$43.18	\$5.18	\$1.80	\$2.48	\$3.58	\$56.22
7 th Term Apprentice	85%	\$39.21	\$4.71	\$1.80	\$2.48	\$3.58	\$51.78	\$40.78	\$4.89	\$1.80	\$2.48	\$3.58	\$53.53
6 th Term Apprentice	80%	\$36.90	\$4.43	\$1.70	\$1.15	\$3.58	\$47.76	\$38.38	\$4.61	\$1.70	\$1.15	\$3.58	\$49.42
5 th Term Apprentice	75%	\$34.60	\$4.15	\$1.70	\$1.15	\$3.58	\$45.18	\$35.99	\$4.32	\$1.70	\$1.15	\$3.58	\$46.74
4 th Term Apprentice	70%	\$32.29	\$3.87	\$0.35	\$1.08	\$3.58	\$41.17	\$33.59	\$4.03	\$0.35	\$1.08	\$3.58	\$42.63
3 rd Term Apprentice	65%	\$29.98	\$3.60	\$0.35	\$1.08	\$3.58	\$38.59	\$31.19	\$3.74	\$0.35	\$1.08	\$3.58	\$39.94
2 nd Term Apprentice	60%	\$27.68	\$3.32	\$0.00	\$0.00	\$3.58	\$34.58	\$28.79	\$3.45	\$0.00	\$0.00	\$3.58	\$35.82
1 st Term Apprentice	55%	\$25.37	\$3.04	\$0.00	\$0.00	\$3.58	\$31.99	\$26.39	\$3.17	\$0.00	\$0.00	\$3.58	\$33.14
Pre-Apprentice	50%	\$23.07	\$2.77	\$0.00	\$0.00	\$3.58	\$29.42	\$23.99	\$2.88	\$0.00	\$0.00	\$3.58	\$30.45
Pre-Apprentice	45%	\$20.76	\$2.49	\$0.00	\$0.00	\$3.58	\$26.83	\$21.59	\$2.59	\$0.00	\$0.00	\$3.58	\$27.76

Employer Contributions ¹		October 29, 2023	April 28, 2024		
Health & Welfare	Е	\$2.50	\$2.50		
Industry Training Fund	W	\$0.31	\$0.31		
Electrical Industry Bursary Fund	W	\$0.07	\$0.07		
Job Ready Dispatch	W	\$0.15	\$0.15		
Industry Drug & Alcohol Rehabilitation Fund	W	\$0.04	\$0.04		
Jurisdictional Assignment Plan	W	\$0.01	\$0.01		
Joint Industry Promotion Fund	W	\$0.10	\$0.10		
Electrical Contractors Association	W	\$0.17	\$0.17		
Contract Administration	W	\$0.13	\$0.13		
BCBCBTU	W	\$0.05	\$0.05		
D&A Policy	W	\$0.01	\$0.01		
Library Fund	W	\$0.04	\$0.04		
* Total Employer Contributions - Straight Time Hours		\$3.58	\$3.58		
Total Employer Contributions - 1.5X Overtime Hours		\$4.83	\$4.83		
Total Employer Contributions - 2X Overtime Hours		\$6.08	\$6.08		

^{1.} Employer Contributions marked "W" paid based on "Hours Worked", those marked "E" paid based on Hours Earned.

Inside Electrical Workers Agreement - Local 993 - Residential Projects <u>Employees With Group RRSP Only</u>

				October 29, 2	023		April 28, 2024					
Breakdown of Monetary Pack	kage	Straight Time Hourly Wage Rate	Vacation & Holiday Pay (10%)	Group RRSP	Total Employer Contributions *	Total Monetary Package	Straight Time Hourly Wage Rate	Vacation & Holiday Pay (10%)	Group RRSP	Total Employer Contributions *	Total Monetary Package	
Chargehand	112%	\$41.10	\$4.11	\$5.40	\$3.58	\$54.19	\$42.78	\$4.28	\$5.40	\$3.57	\$56.03	
Journey Electrician	100%	\$36.70	\$3.67	\$5.40	\$3.58	\$49.35	\$38.20	\$3.82	\$5.40	\$3.57	\$50.99	
8 th Term Apprentice	90%	\$33.03	\$3.30	\$4.05	\$3.58	\$43.96	\$34.38	\$3.44	\$4.05	\$3.57	\$45.44	
7 th Term Apprentice	80%	\$29.36	\$2.94	\$4.05	\$3.58	\$39.93	\$30.56	\$3.06	\$4.05	\$3.57	\$41.24	
6 th Term Apprentice	75%	\$27.53	\$2.75	\$2.70	\$3.58	\$36.56	\$28.65	\$2.87	\$2.70	\$3.57	\$37.79	
5 th Term Apprentice	70%	\$25.69	\$2.57	\$2.70	\$3.58	\$34.54	\$26.74	\$2.67	\$2.70	\$3.57	\$35.68	
4 th Term Apprentice	65%	\$23.86	\$2.39	\$1.35	\$3.58	\$31.18	\$24.83	\$2.48	\$1.35	\$3.57	\$32.23	
3 rd Term Apprentice	60%	\$22.02	\$2.20	\$1.35	\$3.58	\$29.15	\$22.92	\$2.29	\$1.35	\$3.57	\$30.13	
2 nd Term Apprentice	55%	\$20.19	\$2.02	\$0.00	\$3.58	\$25.79	\$21.01	\$2.10	\$0.00	\$3.57	\$26.68	
1 st Term Apprentice	50%	\$18.35	\$1.84	\$0.00	\$3.58	\$23.77	\$19.10	\$1.91	\$0.00	\$3.57	\$24.58	
Pre-Apprentice ²	50%	\$18.35	\$1.84	\$0.00	\$3.58	\$23.77	\$19.10	\$1.91	\$0.00	\$3.57	\$24.58	
Pre-Apprentice ²	45%	\$16.75	\$1.68	\$0.00	\$3.58	\$22.01	\$17.40	\$1.74	\$0.00	\$3.57	\$22.71	

Employer Contributions ¹	October 29, 2023	April 28, 2024
Health & Welfare E	\$2.50	\$2.50
Industry Training Fund W	\$0.31	\$0.31
Electrical Industry Bursary Fund W	\$0.07	\$0.07
Job Ready Dispatch W	\$0.15	\$0.15
Industry Drug & Alcohol Rehabilitation Fund W	\$0.04	\$0.04
Jurisdictional Assignment Plan W	\$0.01	n/a¹
Joint Industry Promotion Fund W	\$0.10	\$0.10
Electrical Contractors Association W	\$0.17	\$0.17
Contract Administration W	\$0.13	\$0.13
BCBCBTU W	\$0.05	\$0.05
D&A Policy W	\$0.01	\$0.01
Library Fund W	\$0.04	\$0.04
* Total Employer Contributions - Straight Time Hours	\$3.58	\$3.57
Total Employer Contributions - 1.5X Overtime Hours	\$4.83	\$4.82
Total Employer Contributions - 2X Overtime Hours	\$6.08	\$6.07

^{1.} Employer Contributions marked "W" paid based on "Hours Worked", those marked "E" paid based on Hours Earned.

^{2.} Pre-Apprentice Rate Amended as required to ensure compliance with BC Minimum Wage.

Inside Electrical Workers Agreement - Local 993 - Residential Projects Employees With Retirement Split - RRSP and Pension

				Octo	ber 29, 2023		April 28, 2024						
Breakdown of Monetary Package		Straight Time Hourly Wage Rate	Vacation & Holiday Pay (10%)	Group RRSP	Pension	Total Employer Contributions *	Total Monetary Package	Straight Time Hourly Wage Rate	Vacation & Holiday Pay (10%)	Group RRSP	Pension	Total Employer Contributions *	Total Monetary Package
Chargehand 1129	%	\$41.10	\$4.11	\$2.10	\$3.30	\$3.58	\$54.19	\$42.78	\$4.28	\$2.10	\$3.30	\$3.57	\$56.03
Journey Electrician 1009	%	\$36.70	\$3.67	\$2.10	\$3.30	\$3.58	\$49.35	\$38.20	\$3.82	\$2.10	\$3.30	\$3.57	\$50.99
8 th Term Apprentice 90%	%	\$33.03	\$3.30	\$1.57	\$2.48	\$3.58	\$43.96	\$34.38	\$3.44	\$1.57	\$2.48	\$3.57	\$45.44
7 th Term Apprentice 809	%	\$29.36	\$2.94	\$1.57	\$2.48	\$3.58	\$39.93	\$30.56	\$3.06	\$1.57	\$2.48	\$3.57	\$41.24
6 th Term Apprentice 759	%	\$27.53	\$2.75	\$1.05	\$1.65	\$3.58	\$36.56	\$28.65	\$2.87	\$1.05	\$1.65	\$3.57	\$37.79
5 th Term Apprentice 709	%	\$25.69	\$2.57	\$1.05	\$1.65	\$3.58	\$34.54	\$26.74	\$2.67	\$1.05	\$1.65	\$3.57	\$35.68
4 th Term Apprentice 659	%	\$23.86	\$2.39	\$0.52	\$0.83	\$3.58	\$31.18	\$24.83	\$2.48	\$0.52	\$0.83	\$3.57	\$32.23
3 rd Term Apprentice 609	%	\$22.02	\$2.20	\$0.52	\$0.83	\$3.58	\$29.15	\$22.92	\$2.29	\$0.52	\$0.83	\$3.57	\$30.13
2 nd Term Apprentice 559	%	\$20.19	\$2.02	\$0.00	\$0.00	\$3.58	\$25.79	\$21.01	\$2.10	\$0.00	\$0.00	\$3.57	\$26.68
1 st Term Apprentice 509	%	\$18.35	\$1.84	\$0.00	\$0.00	\$3.58	\$23.77	\$19.10	\$1.91	\$0.00	\$0.00	\$3.57	\$24.58
Pre-Apprentice ² 509	%	\$18.35	\$1.84	\$0.00	\$0.00	\$3.58	\$23.77	\$19.10	\$1.91	\$0.00	\$0.00	\$3.57	\$24.58
Pre-Apprentice ² 459	<u>%</u>	\$16.75	\$1.68	\$0.00	\$0.00	\$3.58	\$22.01	\$17.40	\$1.74	\$0.00	\$0.00	\$3.57	\$22.71
Employer Contributions ¹				Octo	ber 29, 2023	1				Арі	ril 28, 2024		
Health & Welfare	Е				\$2.50						\$2.50		
Industry Training Fund	W				\$0.31						\$0.31		
Electrical Industry Bursary Fund	W				\$0.07						\$0.07		
Job Ready Dispatch	W				\$0.15						\$0.15		
Industry Drug & Alcohol Rehabilitation Fund	W				\$0.04						\$0.04		
Jurisdictional Assignment Plan	W				\$0.01						n/a ¹		
Joint Industry Promotion Fund	W				\$0.10						\$0.10		
Electrical Contractors Association	W				\$0.17						\$0.17		
Contract Administration	W				\$0.13						\$0.13		
BCBCBTU	W	\$0.05						\$0.05					
D&A Policy	W	\$0.01						\$0.01					
Library Fund	W	\$0.04						\$0.04					
* Total Employer Contributions - Straight Time Hours					\$3.58			\$3.57					
Total Employer Contributions - 1.5X Overtime Hours					\$4.83	_					\$4.82	_	

\$6.07

\$6.08

Total Employer Contributions - 2X Overtime Hours

^{1.} Employer Contributions marked "W" paid based on "Hours Worked", those marked "E" paid based on Hours Earned.

^{2.} Pre-Apprentice Rate Amended as required to ensure compliance with BC Minimum Wage.

Inside Electrical Workers Agreement - Local 993 - Enabled Industrial Projects <u>Employees With Group RRSP Only</u>

				October 29, 2	023				April 28, 20	24	
Breakdown of Monetary Packa	ge	Straight Time Hourly Wage Rate	Vacation & Holiday Pay (12%)	Group RRSP	Total Employer Contributions *	Total Monetary Package	Straight Time Hourly Wage Rate	Vacation & Holiday Pay (12%)	Group RRSP	Total Employer Contributions *	Total Monetary Package
General Chargehand	133%	\$66.15	\$7.94	\$5.70	\$3.58	\$83.37	\$68.81	\$8.26	\$5.70	\$3.58	\$86.35
"A" Chargehand	123%	\$61.18	\$7.34	\$5.70	\$3.58	\$77.80	\$63.64	\$7.64	\$5.70	\$3.58	\$80.56
"B" Chargehand	112%	\$55.71	\$6.69	\$5.70	\$3.58	\$71.68	\$57.95	\$6.95	\$5.70	\$3.58	\$74.18
Cable Splicer Chargehand	120%	\$59.69	\$7.16	\$5.70	\$3.58	\$76.13	\$62.09	\$7.45	\$5.70	\$3.58	\$78.82
Cable Splicer	112%	\$55.71	\$6.69	\$5.70	\$3.58	\$71.68	\$57.95	\$6.95	\$5.70	\$3.58	\$74.18
Service Electrician	112%	\$55.71	\$6.69	\$5.70	\$3.58	\$71.68	\$57.95	\$6.95	\$5.70	\$3.58	\$74.18
Instrument Technician	100%	\$49.74	\$5.97	\$5.70	\$3.58	\$64.99	\$51.74	\$6.21	\$5.70	\$3.58	\$67.23
Journey Electrician	100%	\$49.74	\$5.97	\$5.70	\$3.58	\$64.99	\$51.74	\$6.21	\$5.70	\$3.58	\$67.23
Journey Winder	100%	\$49.74	\$5.97	\$5.70	\$3.58	\$64.99	\$51.74	\$6.21	\$5.70	\$3.58	\$67.23
Journey Welder	100%	\$49.74	\$5.97	\$5.70	\$3.58	\$64.99	\$51.74	\$6.21	\$5.70	\$3.58	\$67.23
8 th Term Apprentice	90%	\$44.77	\$5.37	\$4.28	\$3.58	\$58.00	\$46.57	\$5.59	\$4.28	\$3.58	\$60.02
7 th Term Apprentice	85%	\$42.28	\$5.07	\$4.28	\$3.58	\$55.21	\$43.98	\$5.28	\$4.28	\$3.58	\$57.12
6 th Term Apprentice	80%	\$39.79	\$4.78	\$2.85	\$3.58	\$51.00	\$41.39	\$4.97	\$2.85	\$3.58	\$52.79
5 th Term Apprentice	75%	\$37.31	\$4.48	\$2.85	\$3.58	\$48.22	\$38.81	\$4.66	\$2.85	\$3.58	\$49.90
4 th Term Apprentice	70%	\$34.82	\$4.18	\$1.43	\$3.58	\$44.01	\$36.22	\$4.35	\$1.43	\$3.58	\$45.58
3 rd Term Apprentice	65%	\$32.33	\$3.88	\$1.43	\$3.58	\$41.22	\$33.63	\$4.04	\$1.43	\$3.58	\$42.68
2 nd Term Apprentice	60%	\$29.84	\$3.58	\$0.00	\$3.58	\$37.00	\$31.04	\$3.73	\$0.00	\$3.58	\$38.35
1 st Term Apprentice	55%	\$27.36	\$3.28	\$0.00	\$3.58	\$34.22	\$28.46	\$3.42	\$0.00	\$3.58	\$35.46
Pre-Apprentice	50%	\$24.87	\$2.98	\$0.00	\$3.58	\$31.43	\$25.87	\$3.10	\$0.00	\$3.58	\$32.55
Pre-Apprentice	45%	\$22.38	\$2.69	\$0.00	\$3.58	\$28.65	\$23.28	\$2.79	\$0.00	\$3.58	\$29.65

Employer Contributions ¹		October 29, 2023	April 28, 2024			
Health & Welfare	Е	\$2.50	\$2.50			
Industry Training Fund	W	\$0.31	\$0.31			
Electrical Industry Bursary Fund	W	\$0.07	\$0.07			
Job Ready Dispatch	W	\$0.15	\$0.15			
Industry Drug & Alcohol Rehabilitation Fund	W	\$0.04	\$0.04			
Jurisdictional Assignment Plan	W	\$0.01	\$0.01			
Joint Industry Promotion Fund	W	\$0.10	\$0.10			
Electrical Contractors Association	W	\$0.17	\$0.17			
Contract Administration	W	\$0.13	\$0.13			
BCBCBTU	W	\$0.05	\$0.05			
D&A Policy	W	\$0.01	\$0.01			
Library Fund	W	\$0.04	\$0.04			
* Total Employer Contributions - Straight Time Hours		\$3.58	\$3.58			
Total Employer Contributions - 1.5X Overtime Hours		\$4.83	\$4.83			
Total Employer Contributions - 2X Overtime Hours		\$6.08	\$6.08			

^{1.} Employer Contributions marked "W" paid based on "Hours Worked", those marked "E" paid based on Hours Earned.

Inside Electrical Workers Agreement - Local 993 - Enabled Industrial Projects <u>Employees With Retirement Split - RRSP and Pension</u>

				Octo	ber 29, 202	3		April 28, 2024					
Breakdown of Moneta	Breakdown of Monetary Package		Vacation & Holiday Pay (12%)	Group RRSP	Pension	Total Employer Contributions *	Total Monetary Package	Straight Time Hourly Wage Rate	Vacation & Holiday Pay (12%)	Group RRSP	Pension	Total Employer Contributions *	Total Monetar Package
General Chargehand	133%	\$66.15	\$7.94	\$2.40	\$3.30	\$3.58	\$83.37	\$68.81	\$8.26	\$2.40	\$3.30	\$3.58	\$86.35
"A" Chargehand	123%	\$61.18	\$7.34	\$2.40	\$3.30	\$3.58	\$77.80	\$63.64	\$7.64	\$2.40	\$3.30	\$3.58	\$80.56
"B" Chargehand	112%	\$55.71	\$6.69	\$2.40	\$3.30	\$3.58	\$71.68	\$57.95	\$6.95	\$2.40	\$3.30	\$3.58	\$74.18
Cable Splicer Chargehand	120%	\$59.69	\$7.16	\$2.40	\$3.30	\$3.58	\$76.13	\$62.09	\$7.45	\$2.40	\$3.30	\$3.58	\$78.82
Cable Splicer	112%	\$55.71	\$6.69	\$2.40	\$3.30	\$3.58	\$71.68	\$57.95	\$6.95	\$2.40	\$3.30	\$3.58	\$74.18
Service Electrician	112%	\$55.71	\$6.69	\$2.40	\$3.30	\$3.58	\$71.68	\$57.95	\$6.95	\$2.40	\$3.30	\$3.58	\$74.18
Instrument Technician	100%	\$49.74	\$5.97	\$2.40	\$3.30	\$3.58	\$64.99	\$51.74	\$6.21	\$2.40	\$3.30	\$3.58	\$67.23
Journey Electrician	100%	\$49.74	\$5.97	\$2.40	\$3.30	\$3.58	\$64.99	\$51.74	\$6.21	\$2.40	\$3.30	\$3.58	\$67.23
Journey Winder	100%	\$49.74	\$5.97	\$2.40	\$3.30	\$3.58	\$64.99	\$51.74	\$6.21	\$2.40	\$3.30	\$3.58	\$67.23
Journey Welder	100%	\$49.74	\$5.97	\$2.40	\$3.30	\$3.58	\$64.99	\$51.74	\$6.21	\$2.40	\$3.30	\$3.58	\$67.23
8 th Term Apprentice	90%	\$44.77	\$5.37	\$1.80	\$2.48	\$3.58	\$58.00	\$46.57	\$5.59	\$1.80	\$2.48	\$3.58	\$60.02
7 th Term Apprentice	85%	\$42.28	\$5.07	\$1.80	\$2.48	\$3.58	\$55.21	\$43.98	\$5.28	\$1.80	\$2.48	\$3.58	\$57.12
6 th Term Apprentice	80%	\$39.79	\$4.77	\$1.70	\$1.15	\$3.58	\$50.99	\$41.39	\$4.97	\$1.70	\$1.15	\$3.58	\$52.79
5 th Term Apprentice	75%	\$37.31	\$4.48	\$1.70	\$1.15	\$3.58	\$48.22	\$38.81	\$4.66	\$1.70	\$1.15	\$3.58	\$49.90
4 th Term Apprentice	70%	\$34.82	\$4.18	\$0.35	\$1.08	\$3.58	\$44.01	\$36.22	\$4.35	\$0.35	\$1.08	\$3.58	\$45.58
3 rd Term Apprentice	65%	\$32.33	\$3.88	\$0.35	\$1.08	\$3.58	\$41.22	\$33.63	\$4.04	\$0.35	\$1.08	\$3.58	\$42.68
2 nd Term Apprentice	60%	\$29.84	\$3.58	\$0.00	\$0.00	\$3.58	\$37.00	\$31.04	\$3.73	\$0.00	\$0.00	\$3.58	\$38.35
1 st Term Apprentice	55%	\$27.36	\$3.28	\$0.00	\$0.00	\$3.58	\$34.22	\$28.46	\$3.42	\$0.00	\$0.00	\$3.58	\$35.46
Pre-Apprentice	50%	\$24.87	\$2.98	\$0.00	\$0.00	\$3.58	\$31.43	\$25.87	\$3.10	\$0.00	\$0.00	\$3.58	\$32.55
Pre-Apprentice	45%	\$22.38	\$2.69	\$0.00	\$0.00	\$3.58	\$28.65	\$23.28	\$2.79	\$0.00	\$0.00	\$3.58	\$29.65

Employer Contributions ¹		October 29, 2023	April 28, 2024			
Health & Welfare	Е	\$2.50	\$2.50			
Industry Training Fund	W	\$0.31	\$0.31			
Electrical Industry Bursary Fund	W	\$0.07	\$0.07			
Job Ready Dispatch	W	\$0.15	\$0.15			
Industry Drug & Alcohol Rehabilitation Fund	W	\$0.04	\$0.04			
Jurisdictional Assignment Plan	W	\$0.01	\$0.01			
Joint Industry Promotion Fund	W	\$0.10	\$0.10			
Electrical Contractors Association	W	\$0.17	\$0.17			
Contract Administration	W	\$0.13	\$0.13			
BCBCBTU	W	\$0.05	\$0.05			
D&A Policy	W	\$0.01	\$0.01			
Library Fund	W	\$0.04	\$0.04			
* Total Employer Contributions - Straight Time Hours		\$3.58	\$3.58			
Total Employer Contributions - 1.5X Overtime Hours		\$4.83	\$4.83			
Total Employer Contributions - 2X Overtime Hours		\$6.08	\$6.08			

^{1.} Employer Contributions marked "W" paid based on "Hours Worked", those marked "E" paid based on Hours Earned.

Inside Electrical Workers Agreement - Local 993 - Enabled Industrial Projects <u>Employees with Group RRSP Only</u> - *LNG Canada Project Only*

				October 29, 2	023		April 28, 2024					
Breakdown of Monetary Packa	age	Straight Time Hourly Wage Rate	Vacation & Holiday Pay (12%)	Group RRSP	Total Employer Contributions *	Total Monetary Package	Straight Time Hourly Wage Rate	Vacation & Holiday Pay (12%)	Group RRSP	Total Employer Contributions *	Total Monetary Package	
General Chargehand	133%	\$74.09	\$8.89	\$5.70	\$3.58	\$92.26	\$77.07	\$9.25	\$5.70	\$3.58	\$95.60	
"A" Chargehand	123%	\$68.52	\$8.22	\$5.70	\$3.58	\$86.02	\$71.28	\$8.55	\$5.70	\$3.58	\$89.11	
"B" Chargehand	112%	\$62.40	\$7.49	\$5.70	\$3.58	\$79.17	\$64.90	\$7.79	\$5.70	\$3.58	\$81.97	
Cable Splicer Chargehand	120%	\$66.85	\$8.02	\$5.70	\$3.58	\$84.15	\$69.54	\$8.34	\$5.70	\$3.58	\$87.16	
Cable Splicer	112%	\$62.40	\$7.49	\$5.70	\$3.58	\$79.17	\$64.90	\$7.79	\$5.70	\$3.58	\$81.97	
Service Electrician	112%	\$62.40	\$7.49	\$5.70	\$3.58	\$79.17	\$64.90	\$7.79	\$5.70	\$3.58	\$81.97	
Instrument Technician	100%	\$55.71	\$6.69	\$5.70	\$3.58	\$71.68	\$57.95	\$6.95	\$5.70	\$3.58	\$74.18	
Journey Electrician	100%	\$55.71	\$6.69	\$5.70	\$3.58	\$71.68	\$57.95	\$6.95	\$5.70	\$3.58	\$74.18	
Journey Winder	100%	\$55.71	\$6.69	\$5.70	\$3.58	\$71.68	\$57.95	\$6.95	\$5.70	\$3.58	\$74.18	
Journey Welder	100%	\$55.71	\$6.69	\$5.70	\$3.58	\$71.68	\$57.95	\$6.95	\$5.70	\$3.58	\$74.18	
8 th Term Apprentice	90%	\$50.14	\$6.02	\$4.28	\$3.58	\$64.02	\$52.16	\$6.26	\$4.28	\$3.58	\$66.28	
7 th Term Apprentice	85%	\$47.35	\$5.68	\$4.28	\$3.58	\$60.89	\$49.26	\$5.91	\$4.28	\$3.58	\$63.03	
6 th Term Apprentice	80%	\$44.57	\$5.35	\$2.85	\$3.58	\$56.35	\$46.36	\$5.56	\$2.85	\$3.58	\$58.35	
5 th Term Apprentice	75%	\$41.78	\$5.01	\$2.85	\$3.58	\$53.22	\$43.46	\$5.22	\$2.85	\$3.58	\$55.11	
4 th Term Apprentice	70%	\$39.00	\$4.68	\$1.43	\$3.58	\$48.69	\$40.57	\$4.87	\$1.43	\$3.58	\$50.45	
3 rd Term Apprentice	65%	\$36.21	\$4.35	\$1.43	\$3.58	\$45.57	\$37.67	\$4.52	\$1.43	\$3.58	\$47.20	
2 nd Term Apprentice	60%	\$33.43	\$4.01	\$0.00	\$3.58	\$41.02	\$34.77	\$4.17	\$0.00	\$3.58	\$42.52	
1 st Term Apprentice	55%	\$30.64	\$3.68	\$0.00	\$3.58	\$37.90	\$31.87	\$3.82	\$0.00	\$3.58	\$39.27	
Pre-Apprentice	50%	\$27.86	\$3.34	\$0.00	\$3.58	\$34.78	\$28.98	\$3.48	\$0.00	\$3.58	\$36.04	
Pre-Apprentice	45%	\$25.07	\$3.01	\$0.00	\$3.58	\$31.66	\$26.08	\$3.13	\$0.00	\$3.58	\$32.79	

Employer Contributions ¹		October 29, 2023	April 28, 2024
Health & Welfare	W	\$2.50	\$2.50
Industry Training Fund	W	\$0.31	\$0.31
Electrical Industry Bursary Fund	W	\$0.07	\$0.07
Job Ready Dispatch	W	\$0.15	\$0.15
Industry Drug & Alcohol Rehabilitation Fund	W	\$0.04	\$0.04
Jurisdictional Assignment Plan	W	\$0.01	\$0.01
Joint Industry Promotion Fund	W	\$0.10	\$0.10
Electrical Contractors Association	W	\$0.17	\$0.17
Contract Administration	W	\$0.13	\$0.13
BCBCBTU	W	\$0.05	\$0.05
D&A Policy	W	\$0.01	\$0.01
Library Fund	W	\$0.04	\$0.04
* Total Employer Contributions - Straight Time Hours		\$3.58	\$3.58
Total Employer Contributions - 1.5X Overtime Hours		\$3.58	\$3.58
Total Employer Contributions - 2X Overtime Hours		\$3.58	\$3.58

^{1.} Employer Contributions marked "W" paid based on "Hours Worked", those marked "E" paid based on Hours Earned.

Inside Electrical Workers Agreement - Local 993 - Enabled Industrial Projects <u>Employees With Retirement Split - RRSP and Pension</u> - *LNG Canada Project Only*

				Octo	ber 29, 2023	3		April 28, 2024						
Breakdown of Monet	tary Package	Straight Time Hourly Wage Rate	Vacation & Holiday Pay (12%)	Group RRSP	Pension	Total Employer Contributions *	Total Monetary Package	Straight Time Hourly Wage Rate	Vacation & Holiday Pay (12%)	Group RRSP	Pension	Total Employer Contributions *	Total Monetary Package	
General Chargehand	133%	\$74.09	\$8.89	\$2.40	\$3.30	\$3.58	\$92.26	\$77.07	\$9.25	\$2.40	\$3.30	\$3.58	\$95.60	
"A" Chargehand	123%	\$68.52	\$8.22	\$2.40	\$3.30	\$3.58	\$86.02	\$71.28	\$8.55	\$2.40	\$3.30	\$3.58	\$89.11	
"B" Chargehand	112%	\$62.40	\$7.49	\$2.40	\$3.30	\$3.58	\$79.17	\$64.90	\$7.79	\$2.40	\$3.30	\$3.58	\$81.97	
Cable Splicer Chargehand	120%	\$66.85	\$8.02	\$2.40	\$3.30	\$3.58	\$84.15	\$69.54	\$8.34	\$2.40	\$3.30	\$3.58	\$87.16	
Cable Splicer	112%	\$62.40	\$7.49	\$2.40	\$3.30	\$3.58	\$79.17	\$64.90	\$7.79	\$2.40	\$3.30	\$3.58	\$81.97	
Service Electrician	112%	\$62.40	\$7.49	\$2.40	\$3.30	\$3.58	\$79.17	\$64.90	\$7.79	\$2.40	\$3.30	\$3.58	\$81.97	
Instrument Technician	100%	\$55.71	\$6.69	\$2.40	\$3.30	\$3.58	\$71.68	\$57.95	\$6.95	\$2.40	\$3.30	\$3.58	\$74.18	
Journey Electrician	100%	\$55.71	\$6.69	\$2.40	\$3.30	\$3.58	\$71.68	\$57.95	\$6.95	\$2.40	\$3.30	\$3.58	\$74.18	
Journey Winder	100%	\$55.71	\$6.69	\$2.40	\$3.30	\$3.58	\$71.68	\$57.95	\$6.95	\$2.40	\$3.30	\$3.58	\$74.18	
Journey Welder	100%	\$55.71	\$6.69	\$2.40	\$3.30	\$3.58	\$71.68	\$57.95	\$6.95	\$2.40	\$3.30	\$3.58	\$74.18	
8 th Term Apprentice	90%	\$50.14	\$6.02	\$1.80	\$2.48	\$3.58	\$64.02	\$52.16	\$6.26	\$1.80	\$2.48	\$3.58	\$66.28	
7 th Term Apprentice	85%	\$47.35	\$5.68	\$1.80	\$2.48	\$3.58	\$60.89	\$49.26	\$5.91	\$1.80	\$2.48	\$3.58	\$63.03	
6 th Term Apprentice	80%	\$44.57	\$5.35	\$1.70	\$1.15	\$3.58	\$56.35	\$46.36	\$5.56	\$1.70	\$1.15	\$3.58	\$58.35	
5 th Term Apprentice	75%	\$41.78	\$5.01	\$1.70	\$1.15	\$3.58	\$53.22	\$43.46	\$5.22	\$1.70	\$1.15	\$3.58	\$55.11	
4 th Term Apprentice	70%	\$39.00	\$4.68	\$0.35	\$1.08	\$3.58	\$48.69	\$40.57	\$4.87	\$0.35	\$1.08	\$3.58	\$50.45	
3 rd Term Apprentice	65%	\$36.21	\$4.35	\$0.35	\$1.08	\$3.58	\$45.57	\$37.67	\$4.52	\$0.35	\$1.08	\$3.58	\$47.20	
2 nd Term Apprentice	60%	\$33.43	\$4.01	\$0.00	\$0.00	\$3.58	\$41.02	\$34.77	\$4.17	\$0.00	\$0.00	\$3.58	\$42.52	
1 st Term Apprentice	55%	\$30.64	\$3.68	\$0.00	\$0.00	\$3.58	\$37.90	\$31.87	\$3.82	\$0.00	\$0.00	\$3.58	\$39.27	
Pre-Apprentice	50%	\$27.86	\$3.34	\$0.00	\$0.00	\$3.58	\$34.78	\$28.98	\$3.48	\$0.00	\$0.00	\$3.58	\$36.04	
Pre-Apprentice	45%	\$25.07	\$3.01	\$0.00	\$0.00	\$3.58	\$31.66	\$26.08	\$3.13	\$0.00	\$0.00	\$3.58	\$32.79	
Employer Contrit	outions ¹			Octo	ber 29, 2023	3				Apr	il 28, 2024			
Health & Welfare	V	<i>y</i>			\$2.50			\$2.50						
Industry Training Fund	٧	/	\$0.31								\$0.31			
Electrical Industry Bursary Fund	٧	/	\$0.07								\$0.07			
Job Ready Dispatch	٧	/	\$0.15						\$0.15					
Industry Drug & Alcohol Rehabilitation	on Fund V	/	\$0.04								\$0.04			
Jurisdictional Assignment Plan	٧	V			\$0.01			\$0.01						
Joint Industry Promotion Fund	٧	V			\$0.10			\$0.10						
Electrical Contractors Association	٧	/			\$0.17			\$0.17						
Contract Administration	٧	/	\$0.17							\$0.13				

\$0.05

\$0.01

\$0.04

\$3.58

\$3.58

\$3.58

\$0.05

\$0.01

\$0.04

\$3.58

\$3.58

\$3.58

W

W

W

BCBCBTU

D&A Policy

Library Fund

* Total Employer Contributions - Straight Time Hours Total Employer Contributions - 1.5X Overtime Hours

Total Employer Contributions - 2X Overtime Hours

^{1.} Employer Contributions marked "W" paid based on "Hours Worked", those marked "E" paid based on Hours Earned.



Inside Electrical Workers Agreement - Local 1003 - Commercial, Institutional, Industrial Projects <u>Employees With Group RRSP Only</u>

				October 29, 2	023		April 28, 2024					
Breakdown of Monetary P	ackage	Straight Time Hourly Wage Rate	Vacation & Holiday Pay (12%)	Group RRSP	Total Employer Contributions *	Total Monetary Package	Straight Time Hourly Wage Rate	Vacation & Holiday Pay (12%)	Group RRSP	Total Employer Contributions *	Total Monetary Package	
General Chargehand	133%	\$62.03	\$7.44	\$5.25	\$3.54	\$78.26	\$64.52	\$7.74	\$5.25	\$3.54	\$81.05	
"A" Chargehand	123%	\$57.37	\$6.88	\$5.25	\$3.54	\$73.04	\$59.67	\$7.16	\$5.25	\$3.54	\$75.62	
"B" Chargehand	112%	\$52.24	\$6.27	\$5.25	\$3.54	\$67.30	\$54.33	\$6.52	\$5.25	\$3.54	\$69.64	
Cable Splicer Chargehand	120%	\$55.97	\$6.72	\$5.25	\$3.54	\$71.48	\$58.21	\$6.99	\$5.25	\$3.54	\$73.99	
Cable Splicer	112%	\$52.24	\$6.27	\$5.25	\$3.54	\$67.30	\$54.33	\$6.52	\$5.25	\$3.54	\$69.64	
Service Electrician	112%	\$52.24	\$6.27	\$5.25	\$3.54	\$67.30	\$54.33	\$6.52	\$5.25	\$3.54	\$69.64	
Instrument Technician	100%	\$46.64	\$5.60	\$5.25	\$3.54	\$61.03	\$48.51	\$5.82	\$5.25	\$3.54	\$63.12	
Journey Electrician	100%	\$46.64	\$5.60	\$5.25	\$3.54	\$61.03	\$48.51	\$5.82	\$5.25	\$3.54	\$63.12	
Journey Winder	100%	\$46.64	\$5.60	\$5.25	\$3.54	\$61.03	\$48.51	\$5.82	\$5.25	\$3.54	\$63.12	
Journey Welder	100%	\$46.64	\$5.60	\$5.25	\$3.54	\$61.03	\$48.51	\$5.82	\$5.25	\$3.54	\$63.12	
8 th Term Apprentice	90%	\$41.98	\$5.04	\$3.94	\$3.54	\$54.50	\$43.66	\$5.24	\$3.94	\$3.54	\$56.38	
7 th Term Apprentice	85%	\$39.64	\$4.76	\$3.94	\$3.54	\$51.88	\$41.23	\$4.95	\$3.94	\$3.54	\$53.66	
6 th Term Apprentice	80%	\$37.31	\$4.48	\$2.63	\$3.54	\$47.96	\$38.81	\$4.66	\$2.63	\$3.54	\$49.64	
5 th Term Apprentice	75%	\$34.98	\$4.20	\$2.63	\$3.54	\$45.35	\$36.38	\$4.37	\$2.63	\$3.54	\$46.92	
4 th Term Apprentice	70%	\$32.65	\$3.92	\$1.31	\$3.54	\$41.42	\$33.96	\$4.08	\$1.31	\$3.54	\$42.89	
3 rd Term Apprentice	65%	\$30.32	\$3.64	\$1.31	\$3.54	\$38.81	\$31.53	\$3.78	\$1.31	\$3.54	\$40.16	
2 nd Term Apprentice	60%	\$27.98	\$3.36	\$0.00	\$3.54	\$34.88	\$29.11	\$3.49	\$0.00	\$3.54	\$36.14	
1 st Term Apprentice	55%	\$25.65	\$3.08	\$0.00	\$3.54	\$32.27	\$26.68	\$3.20	\$0.00	\$3.54	\$33.42	
Pre-Apprentice	50%	\$23.32	\$2.80	\$0.00	\$3.54	\$29.66	\$24.26	\$2.91	\$0.00	\$3.54	\$30.71	
Pre-Apprentice	45%	\$20.99	\$2.52	\$0.00	\$3.54	\$27.05	\$21.83	\$2.62	\$0.00	\$3.54	\$27.99	

Employer Contributions ¹		October 29, 2023	April 28, 2024
Health & Welfare	Е	\$2.50	\$2.50
Industry Training Fund	W	\$0.31	\$0.31
Electrical Industry Bursary Fund	W	\$0.07	\$0.07
Job Ready Dispatch	W	\$0.15	\$0.15
Industry Drug & Alcohol Rehabilitation Fund	W	\$0.04	\$0.04
Jurisdictional Assignment Plan	W	\$0.01	\$0.01
Joint Industry Promotion Fund	W	\$0.10	\$0.10
Electrical Contractors Association	W	\$0.17	\$0.17
Contract Administration	W	\$0.13	\$0.13
BCBCBTU	W	\$0.05	\$0.05
D&A Policy	W	\$0.01	\$0.01
* Total Employer Contributions - Straight Time Hours		\$3.54	\$3.54
Total Employer Contributions - 1.5X Overtime Hours		\$4.79	\$4.79
Total Employer Contributions - 2X Overtime Hours		\$6.04	\$6.04

^{1.} Employer Contributions marked "W" paid based on "Hours Worked", those marked "E" paid based on Hours Earned.

Inside Electrical Workers Agreement - Local 1003 - Commercial, Institutional, Industrial Projects <u>Employees With Retirement Split - RRSP and Pension</u>

				Octo	ber 29, 2023	3		April 28, 2024					
Breakdown of Monetary Packa	ge	Straight Time Hourly Wage Rate	Vacation & Holiday Pay (12%)	Group RRSP	Pension	Total Employer Contributions *	Total Monetary Package	Straight Time Hourly Wage Rate	Vacation & Holiday Pay (12%)	Group RRSP	Pension	Total Employer Contributions *	Total Monetary Package
General Chargehand	133%	\$62.03	\$7.44	\$2.25	\$3.00	\$3.54	\$78.26	\$64.52	\$7.74	\$2.25	\$3.00	\$3.54	\$81.05
"A" Chargehand	123%	\$57.37	\$6.88	\$2.25	\$3.00	\$3.54	\$73.04	\$59.67	\$7.16	\$2.25	\$3.00	\$3.54	\$75.62
"B" Chargehand	112%	\$52.24	\$6.27	\$2.25	\$3.00	\$3.54	\$67.30	\$54.33	\$6.52	\$2.25	\$3.00	\$3.54	\$69.64
Cable Splicer Chargehand	120%	\$55.97	\$6.72	\$2.25	\$3.00	\$3.54	\$71.48	\$58.21	\$6.99	\$2.25	\$3.00	\$3.54	\$73.99
Cable Splicer	112%	\$52.24	\$6.27	\$2.25	\$3.00	\$3.54	\$67.30	\$54.33	\$6.52	\$2.25	\$3.00	\$3.54	\$69.64
Service Electrician	112%	\$52.24	\$6.27	\$2.25	\$3.00	\$3.54	\$67.30	\$54.33	\$6.52	\$2.25	\$3.00	\$3.54	\$69.64
Instrument Technician	100%	\$46.64	\$5.60	\$2.25	\$3.00	\$3.54	\$61.03	\$48.51	\$5.82	\$2.25	\$3.00	\$3.54	\$63.12
Journey Electrician	100%	\$46.64	\$5.60	\$2.25	\$3.00	\$3.54	\$61.03	\$48.51	\$5.82	\$2.25	\$3.00	\$3.54	\$63.12
Journey Winder	100%	\$46.64	\$5.60	\$2.25	\$3.00	\$3.54	\$61.03	\$48.51	\$5.82	\$2.25	\$3.00	\$3.54	\$63.12
Journey Welder	100%	\$46.64	\$5.60	\$2.25	\$3.00	\$3.54	\$61.03	\$48.51	\$5.82	\$2.25	\$3.00	\$3.54	\$63.12
8 th Term Apprentice	90%	\$41.98	\$5.04	\$1.69	\$2.25	\$3.54	\$54.50	\$43.66	\$5.24	\$1.69	\$2.25	\$3.54	\$56.38
7 th Term Apprentice	85%	\$39.64	\$4.76	\$1.69	\$2.25	\$3.54	\$51.88	\$41.23	\$4.95	\$1.69	\$2.25	\$3.54	\$53.66
6 th Term Apprentice	80%	\$37.31	\$4.48	\$1.13	\$1.50	\$3.54	\$47.96	\$38.81	\$4.66	\$1.13	\$1.50	\$3.54	\$49.64
5 th Term Apprentice	75%	\$34.98	\$4.20	\$1.13	\$1.50	\$3.54	\$45.35	\$36.38	\$4.37	\$1.13	\$1.50	\$3.54	\$46.92
4 th Term Apprentice	70%	\$32.65	\$3.92	\$0.56	\$0.75	\$3.54	\$41.42	\$33.96	\$4.08	\$0.56	\$0.75	\$3.54	\$42.89
3 rd Term Apprentice	65%	\$30.32	\$3.64	\$0.56	\$0.75	\$3.54	\$38.81	\$31.53	\$3.78	\$0.56	\$0.75	\$3.54	\$40.16
2 nd Term Apprentice	60%	\$27.98	\$3.36	\$0.00	\$0.00	\$3.54	\$34.88	\$29.11	\$3.49	\$0.00	\$0.00	\$3.54	\$36.14
1 st Term Apprentice	55%	\$25.65	\$3.08	\$0.00	\$0.00	\$3.54	\$32.27	\$26.68	\$3.20	\$0.00	\$0.00	\$3.54	\$33.42
Pre-Apprentice	50%	\$23.32	\$2.80	\$0.00	\$0.00	\$3.54	\$29.66	\$24.26	\$2.91	\$0.00	\$0.00	\$3.54	\$30.71
Pre-Apprentice	45%	\$20.99	\$2.52	\$0.00	\$0.00	\$3.54	\$27.05	\$21.83	\$2.62	\$0.00	\$0.00	\$3.54	\$27.99

Employer Contributions ¹	October 29, 2023	April 28, 2024
Health & Welfare E	\$2.50	\$2.50
Industry Training Fund W	\$0.31	\$0.31
Electrical Industry Bursary Fund W	\$0.07	\$0.07
Job Ready Dispatch W	\$0.15	\$0.15
Industry Drug & Alcohol Rehabilitation Fund W	\$0.04	\$0.04
Jurisdictional Assignment Plan W	\$0.01	\$0.01
Joint Industry Promotion Fund W	\$0.10	\$0.10
Electrical Contractors Association W	\$0.17	\$0.17
Contract Administration W	\$0.13	\$0.13
BCBCBTU W	\$0.05	\$0.05
D&A Policy W	\$0.01	\$0.01
* Total Employer Contributions - Straight Time Hours	\$3.54	\$3.54
Total Employer Contributions - 1.5X Overtime Hours	\$4.79	\$4.79
Total Employer Contributions - 2X Overtime Hours	\$6.04	\$6.04

^{1.} Employer Contributions marked "W" paid based on "Hours Worked", those marked "E" paid based on Hours Earned.

Inside Electrical Workers Agreement - Local 1003 - Residential Projects **Employees With Group RRSP Only**

				October 29, 2	023		April 28, 2024					
Breakdown of Monetary Package		Straight Time Hourly Wage Rate	Vacation & Holiday Pay (10%)	Group RRSP	Total Employer Contributions *	Total Monetary Package	Straight Time Hourly Wage Rate	Vacation & Holiday Pay (10%)	Group RRSP	Total Employer Contributions *	Total Monetary Package	
Chargehand	112%	\$41.29	\$4.13	\$5.25	\$3.54	\$54.21	\$42.99	\$4.30	\$5.25	\$3.53	\$56.07	
Journey Electrician	100%	\$36.87	\$3.69	\$5.25	\$3.54	\$49.35	\$38.38	\$3.84	\$5.25	\$3.53	\$51.00	
8 th Term Apprentice	90%	\$33.18	\$3.32	\$3.94	\$3.54	\$43.98	\$34.54	\$3.45	\$3.94	\$3.53	\$45.46	
7 th Term Apprentice	80%	\$29.50	\$2.95	\$3.94	\$3.54	\$39.93	\$30.70	\$3.07	\$3.94	\$3.53	\$41.24	
6 th Term Apprentice	75%	\$27.65	\$2.77	\$2.63	\$3.54	\$36.59	\$28.79	\$2.88	\$2.63	\$3.53	\$37.83	
5 th Term Apprentice	70%	\$25.81	\$2.58	\$2.63	\$3.54	\$34.56	\$26.87	\$2.69	\$2.63	\$3.53	\$35.72	
4 th Term Apprentice	65%	\$23.97	\$2.40	\$1.31	\$3.54	\$31.22	\$24.95	\$2.50	\$1.31	\$3.53	\$32.29	
3 rd Term Apprentice	60%	\$22.12	\$2.21	\$1.31	\$3.54	\$29.18	\$23.03	\$2.30	\$1.31	\$3.53	\$30.17	
2 nd Term Apprentice	55%	\$20.28	\$2.03	\$0.00	\$3.54	\$25.85	\$21.11	\$2.11	\$0.00	\$3.53	\$26.75	
1 st Term Apprentice	50%	\$18.44	\$1.84	\$0.00	\$3.54	\$23.82	\$19.19	\$1.92	\$0.00	\$3.53	\$24.64	
Pre-Apprentice ²	50%	\$18.44	\$1.84	\$0.00	\$3.54	\$23.82	\$19.19	\$1.92	\$0.00	\$3.53	\$24.64	
Pre-Apprentice ²	45%	\$16.75	\$1.68	\$0.00	\$3.54	\$21.97	\$17.40	\$1.74	\$0.00	\$3.53	\$22.67	

Employer Contributions ¹	October 29, 2023	April 28, 2024
Health & Welfare E	\$2.50	\$2.50
Industry Training Fund W	\$0.31	\$0.31
Electrical Industry Bursary Fund W	\$0.07	\$0.07
Job Ready Dispatch W	\$0.15	\$0.15
Industry Drug & Alcohol Rehabilitation Fund W	\$0.04	\$0.04
Jurisdictional Assignment Plan W	\$0.01	n/a ¹
Joint Industry Promotion Fund W	\$0.10	\$0.10
Electrical Contractors Association W	\$0.17	\$0.17
Contract Administration W	\$0.13	\$0.13
BCBCBTU W	\$0.05	\$0.05
D&A Policy W	\$0.01	\$0.01
* Total Employer Contributions - Straight Time Hours	\$3.54	\$3.53
Total Employer Contributions - 1.5X Overtime Hours	\$4.79	\$4.78
Total Employer Contributions - 2X Overtime Hours	\$6.04	\$6.03

Employer Contributions marked "W" paid based on "Hours Worked", those marked "E" paid based on Hours Earned.
 Pre-Apprentice Rate Amended as required to ensure compliance with BC Minimum Wage.

Inside Electrical Workers Agreement - Local 1003 - Residential Projects Employees With Retirement Split - RRSP and Pension

				Octo	ber 29, 202	3	April 28, 2024						
Breakdown of Monetary Package		Straight Time Hourly Wage Rate	Vacation & Holiday Pay (10%)	Group RRSP	Pension	Total Employer Contributions *	Total Monetary Package	Straight Time Hourly Wage Rate	Vacation & Holiday Pay (10%)	Group RRSP	Pension	Total Employer Contributions *	Total Monetary Package
Chargehand	112%	\$41.29	\$4.13	\$2.25	\$3.00	\$3.54	\$54.21	\$42.99	\$4.30	\$2.25	\$3.00	\$3.53	\$56.07
ourney Electrician	100%	\$36.87	\$3.69	\$2.25	\$3.00	\$3.54	\$49.35	\$38.38	\$3.84	\$2.25	\$3.00	\$3.53	\$51.00
s th Term Apprentice	90%	\$33.18	\$3.32	\$1.69	\$2.25	\$3.54	\$43.98	\$34.54	\$3.45	\$1.69	\$2.25	\$3.53	\$45.46
th Term Apprentice	80%	\$29.50	\$2.95	\$1.69	\$2.25	\$3.54	\$39.93	\$30.70	\$3.07	\$1.69	\$2.25	\$3.53	\$41.24
th Term Apprentice	75%	\$27.65	\$2.77	\$1.13	\$1.50	\$3.54	\$36.59	\$28.79	\$2.88	\$1.13	\$1.50	\$3.53	\$37.83
th Term Apprentice	70%	\$25.81	\$2.58	\$1.13	\$1.50	\$3.54	\$34.56	\$26.87	\$2.69	\$1.13	\$1.50	\$3.53	\$35.72
th Term Apprentice	65%	\$23.97	\$2.40	\$0.56	\$0.75	\$3.54	\$31.22	\$24.95	\$2.50	\$0.56	\$0.75	\$3.53	\$32.29
rd Term Apprentice	60%	\$22.12	\$2.21	\$0.56	\$0.75	\$3.54	\$29.18	\$23.03	\$2.30	\$0.56	\$0.75	\$3.53	\$30.17
nd Term Apprentice	55%	\$20.28	\$2.03	\$0.00	\$0.00	\$3.54	\$25.85	\$21.11	\$2.11	\$0.00	\$0.00	\$3.53	\$26.75
st Term Apprentice	50%	\$18.44	\$1.84	\$0.00	\$0.00	\$3.54	\$23.82	\$19.19	\$1.92	\$0.00	\$0.00	\$3.53	\$24.64
re-Apprentice ²	50%	\$18.44	\$1.84	\$0.00	\$0.00	\$3.54	\$23.82	\$19.19	\$1.92	\$0.00	\$0.00	\$3.53	\$24.64
re-Apprentice ²	45%	\$16.75	\$1.68	\$0.00	\$0.00	\$3.54	\$21.97	\$17.40	\$1.74	\$0.00	\$0.00	\$3.53	\$22.67
Employer Contributions October 29, 2023								Ар	ril 28, 2024				
lealth & Welfare	E				\$2.50			\$2.50					
ndustry Training Fund	W		\$0.31								\$0.31		
lectrical Industry Bursary Fund	W		\$0.07								\$0.07		
ob Ready Dispatch	W		\$0.15					\$0.15					
ndustry Drug & Alcohol Rehabilitation Fund	d W				\$0.04			\$0.04					
urisdictional Assignment Plan	W				\$0.01			n/a ¹					

\$0.10

\$0.17

\$0.13

\$0.05

\$0.01

\$3.53

\$4.78

\$6.03

\$0.10

\$0.17

\$0.13

\$0.05

\$0.01

\$3.54

\$4.79

\$6.04

W

W

W

Joint Industry Promotion Fund

Contract Administration

BCBCBTU

D&A Policy

Electrical Contractors Association

* Total Employer Contributions - Straight Time Hours

Total Employer Contributions - 1.5X Overtime Hours

Total Employer Contributions - 2X Overtime Hours

^{1.} Employer Contributions marked "W" paid based on "Hours Worked", those marked "E" paid based on Hours Earned.

^{2.} Pre-Apprentice Rate Amended as required to ensure compliance with BC Minimum Wage.

Inside Electrical Workers Agreement - Local 1003 - Enabled Industrial Projects <u>Employees with Group RRSP Only</u>

				October 29, 2	023		April 28, 2024					
Breakdown of Monetary Pack	age	Straight Time Hourly Wage Rate	Vacation & Holiday Pay (12%)	Group RRSP	Total Employer Contributions *	Total Monetary Package	Straight Time Hourly Wage Rate	Vacation & Holiday Pay (12%)	Group RRSP	Total Employer Contributions *	Total Monetary Package	
General Chargehand	133%	\$66.86	\$8.02	\$5.25	\$3.54	\$83.67	\$69.55	\$8.35	\$5.25	\$3.54	\$86.69	
"A" Chargehand	123%	\$61.83	\$7.42	\$5.25	\$3.54	\$78.04	\$64.32	\$7.72	\$5.25	\$3.54	\$80.83	
"B" Chargehand	112%	\$56.30	\$6.76	\$5.25	\$3.54	\$71.85	\$58.56	\$7.03	\$5.25	\$3.54	\$74.38	
Cable Splicer Chargehand	120%	\$60.32	\$7.24	\$5.25	\$3.54	\$76.35	\$62.75	\$7.53	\$5.25	\$3.54	\$79.07	
Cable Splicer	112%	\$56.30	\$6.76	\$5.25	\$3.54	\$71.85	\$58.56	\$7.03	\$5.25	\$3.54	\$74.38	
Service Electrician	112%	\$56.30	\$6.76	\$5.25	\$3.54	\$71.85	\$58.56	\$7.03	\$5.25	\$3.54	\$74.38	
Instrument Technician	100%	\$50.27	\$6.03	\$5.25	\$3.54	\$65.09	\$52.29	\$6.27	\$5.25	\$3.54	\$67.35	
Journey Electrician	100%	\$50.27	\$6.03	\$5.25	\$3.54	\$65.09	\$52.29	\$6.27	\$5.25	\$3.54	\$67.35	
Journey Winder	100%	\$50.27	\$6.03	\$5.25	\$3.54	\$65.09	\$52.29	\$6.27	\$5.25	\$3.54	\$67.35	
Journey Welder	100%	\$50.27	\$6.03	\$5.25	\$3.54	\$65.09	\$52.29	\$6.27	\$5.25	\$3.54	\$67.35	
8 th Term Apprentice	90%	\$45.24	\$5.43	\$3.94	\$3.54	\$58.15	\$47.06	\$5.65	\$3.94	\$3.54	\$60.19	
7 th Term Apprentice	85%	\$42.73	\$5.13	\$3.94	\$3.54	\$55.34	\$44.45	\$5.33	\$3.94	\$3.54	\$57.26	
6 th Term Apprentice	80%	\$40.22	\$4.83	\$2.63	\$3.54	\$51.22	\$41.83	\$5.02	\$2.63	\$3.54	\$53.02	
5 th Term Apprentice	75%	\$37.70	\$4.52	\$2.63	\$3.54	\$48.39	\$39.22	\$4.71	\$2.63	\$3.54	\$50.10	
4 th Term Apprentice	70%	\$35.19	\$4.22	\$1.31	\$3.54	\$44.26	\$36.60	\$4.39	\$1.31	\$3.54	\$45.84	
3 rd Term Apprentice	65%	\$32.68	\$3.92	\$1.31	\$3.54	\$41.45	\$33.99	\$4.08	\$1.31	\$3.54	\$42.92	
2 nd Term Apprentice	60%	\$30.16	\$3.62	\$0.00	\$3.54	\$37.32	\$31.37	\$3.76	\$0.00	\$3.54	\$38.67	
1 st Term Apprentice	55%	\$27.65	\$3.32	\$0.00	\$3.54	\$34.51	\$28.76	\$3.45	\$0.00	\$3.54	\$35.75	
Pre-Apprentice	50%	\$25.14	\$3.02	\$0.00	\$3.54	\$31.70	\$26.15	\$3.14	\$0.00	\$3.54	\$32.83	
Pre-Apprentice	45%	\$22.62	\$2.71	\$0.00	\$3.54	\$28.87	\$23.53	\$2.82	\$0.00	\$3.54	\$29.89	

Employer Contributions ¹		October 29, 2023	April 28, 2024
Health & Welfare	Е	\$2.50	\$2.50
Industry Training Fund	W	\$0.31	\$0.31
Electrical Industry Bursary Fund	W	\$0.07	\$0.07
Job Ready Dispatch	W	\$0.15	\$0.15
Industry Drug & Alcohol Rehabilitation Fund	W	\$0.04	\$0.04
Jurisdictional Assignment Plan ²	W	\$0.01	\$0.01
Joint Industry Promotion Fund	W	\$0.10	\$0.10
Electrical Contractors Association	W	\$0.17	\$0.17
Contract Administration	W	\$0.13	\$0.13
BCBCBTU	W	\$0.05	\$0.05
D&A Policy	W	\$0.01	\$0.01
* Total Employer Contributions - Straight Time Hours		\$3.54	\$3.54
Total Employer Contributions - 1.5X Overtime Hours		\$4.79	\$4.79
Total Employer Contributions - 2X Overtime Hours		\$6.04	\$6.04

^{1.} Employer Contributions marked "W" paid based on "Hours Worked", those marked "E" paid based on Hours Earned.

Inside Electrical Workers Agreement - Local 1003 - Enabled Industrial Projects <u>Employees With Retirement Split - RRSP and Pension</u>

				Octob	er 29, 2023					Apri	l 28, 2024		
Breakdown of Monetary F	Package	Straight Time Hourly Wage Rate	Vacation & Holiday Pay (12%)	Group RRSP	Pension	Total Employer Contributions *	Total Monetary Package	Straight Time Hourly Wage Rate	Vacation & Holiday Pay (12%)	Group RRSP	Pension	Total Employer Contributions *	Total Monetary Package
General Chargehand	133%	\$66.86	\$8.02	\$2.25	\$3.00	\$3.54	\$83.67	\$69.55	\$8.35	\$2.25	\$3.00	\$3.54	\$86.69
"A" Chargehand	123%	\$61.83	\$7.42	\$2.25	\$3.00	\$3.54	\$78.04	\$64.32	\$7.72	\$2.25	\$3.00	\$3.54	\$80.83
'B" Chargehand	112%	\$56.30	\$6.76	\$2.25	\$3.00	\$3.54	\$71.85	\$58.56	\$7.03	\$2.25	\$3.00	\$3.54	\$74.38
Cable Splicer Chargehand	120%	\$60.32	\$7.24	\$2.25	\$3.00	\$3.54	\$76.35	\$62.75	\$7.53	\$2.25	\$3.00	\$3.54	\$79.07
Cable Splicer	112%	\$56.30	\$6.76	\$2.25	\$3.00	\$3.54	\$71.85	\$58.56	\$7.03	\$2.25	\$3.00	\$3.54	\$74.38
Service Electrician	112%	\$56.30	\$6.76	\$2.25	\$3.00	\$3.54	\$71.85	\$58.56	\$7.03	\$2.25	\$3.00	\$3.54	\$74.38
nstrument Technician	100%	\$50.27	\$6.03	\$2.25	\$3.00	\$3.54	\$65.09	\$52.29	\$6.27	\$2.25	\$3.00	\$3.54	\$67.35
Journey Electrician	100%	\$50.27	\$6.03	\$2.25	\$3.00	\$3.54	\$65.09	\$52.29	\$6.27	\$2.25	\$3.00	\$3.54	\$67.35
Journey Winder	100%	\$50.27	\$6.03	\$2.25	\$3.00	\$3.54	\$65.09	\$52.29	\$6.27	\$2.25	\$3.00	\$3.54	\$67.35
Journey Welder	100%	\$50.27	\$6.03	\$2.25	\$3.00	\$3.54	\$65.09	\$52.29	\$6.27	\$2.25	\$3.00	\$3.54	\$67.35
8 th Term Apprentice	90%	\$45.24	\$5.43	\$1.69	\$2.25	\$3.54	\$58.15	\$47.06	\$5.65	\$1.69	\$2.25	\$3.54	\$60.19
7 th Term Apprentice	85%	\$42.73	\$5.13	\$1.69	\$2.25	\$3.54	\$55.34	\$44.45	\$5.33	\$1.69	\$2.25	\$3.54	\$57.26
6 th Term Apprentice	80%	\$40.22	\$4.83	\$1.13	\$1.50	\$3.54	\$51.22	\$41.83	\$5.02	\$1.13	\$1.50	\$3.54	\$53.02
5 th Term Apprentice	75%	\$37.70	\$4.52	\$1.13	\$1.50	\$3.54	\$48.39	\$39.22	\$4.71	\$1.13	\$1.50	\$3.54	\$50.10
4 th Term Apprentice	70%	\$35.19	\$4.22	\$0.56	\$0.75	\$3.54	\$44.26	\$36.60	\$4.39	\$0.56	\$0.75	\$3.54	\$45.84
3 rd Term Apprentice	65%	\$32.68	\$3.92	\$0.56	\$0.75	\$3.54	\$41.45	\$33.99	\$4.08	\$0.56	\$0.75	\$3.54	\$42.92
2 nd Term Apprentice	60%	\$30.16	\$3.62	\$0.00	\$0.00	\$3.54	\$37.32	\$31.37	\$3.76	\$0.00	\$0.00	\$3.54	\$38.67
1 st Term Apprentice	55%	\$27.65	\$3.32	\$0.00	\$0.00	\$3.54	\$34.51	\$28.76	\$3.45	\$0.00	\$0.00	\$3.54	\$35.75
Pre-Apprentice	50%	\$25.14	\$3.02	\$0.00	\$0.00	\$3.54	\$31.70	\$26.15	\$3.14	\$0.00	\$0.00	\$3.54	\$32.83
Pre-Apprentice	45%	\$22.62	\$2.71	\$0.00	\$0.00	\$3.54	\$28.87	\$23.53	\$2.82	\$0.00	\$0.00	\$3.54	\$29.89
Employer Contributio	ns ¹			Octob	per 29, 2023					Apri	l 28, 2024		
Health & Welfare	E				\$2.50						\$2.50		
Industry Training Fund	W	,	\$0.31					_			\$0.31		<u> </u>
Electrical Industry Bursary Fund	W	,	\$0.07					\$0.07					
lob Ready Dispatch	W		\$0.15					\$0.15					
Industry Drug & Alcohol Rehabilitation Fu	nd W		\$0.04								\$0.04		
Iurisdictional Assignment Plan ²	W		\$0.01								\$0.01		
oint Industry Promotion Fund	W	\$0.10				_	\$0.10						
Electrical Contractors Association	W		\$0.17					\$0.17					

\$0.13

\$0.05

\$0.01

\$3.54

\$4.79

\$6.04

\$0.13

\$0.05

\$0.01

\$3.54

\$4.79

\$6.04

Contract Administration

* Total Employer Contributions - Straight Time Hours

Total Employer Contributions - 1.5X Overtime Hours

Total Employer Contributions - 2X Overtime Hours

BCBCBTU

D&A Policy

^{1.} Employer Contributions marked "W" paid based on "Hours Worked", those marked "E" paid based on Hours Earned.



IRONWORKERS UNION LOCAL 97 STANDARD AGREEMENT COMMERCIAL/INSTITUTIONAL RATES

	CONT	RACTOR COSTS - J	OLIDNIEVDEDS	ON			DEDUCTIONS						
	CONT	KACTOR COSTS - J	OURNETPERS	ON			@ E	arned	۵۱ @	Norked			
	Wage	Vacation/ Holiday Pay (12%)	H&W @ Earned Hours	Pension @ Earned Hours	Funds @ Worked hours	Total Cost	Field Dues	Market Recovery	Rehab Fund	BCYT Fund			
October 29, 2023	\$42.94	\$5.15	\$3.01	\$5.45	\$1.29	\$57.84	\$1.52	\$1.00	\$0.04	\$0.03			
April 28, 2024	\$45.03	\$5.40	\$3.11	\$5.55	\$1.29	\$60.38	\$1.59	\$1.00	\$0.04	\$0.03			

	CONT	RACTOR COSTS - F	ODEMAN (11	E%\				DEDUCTIONS		
	CONT	RACION COSTS - P	OREIVIAN (11	J/0J			@ E	arned	@ Worked	
	Wage	Vacation/ Holiday Pay (12%)	H&W @ Earned Hours	Pension @ Earned Hours	Funds @ Worked hours	Total Cost	Field Dues	Market Recovery	Rehab Fund	BCYT Fund
October 29, 2023	\$49.39	\$5.93	\$3.01	\$5.45	\$1.29	\$65.07	\$1.52	\$1.00	\$0.04	\$0.03
April 28, 2024	\$51.78	\$6.21	\$3.11	\$5.55	\$1.29	\$67.94	\$1.59	\$1.00	\$0.04	\$0.03

	CONTRACT	OR COSTS - GENER	DAL EODEMAN	u (120%)				DEDU	CTIONS	
	CONTRACT	OK COSTS - GENER	AL FOREIVIAI	N (120%)			@ E	arned	@ Worked	
	Wage	Vacation/ Holiday Pay (12%)	H&W @ Earned Hours	Pension @ Earned Hours	Funds @ Worked hours	Total Cost	Field Dues	Market Recovery	Rehab Fund	BCYT Fund
October 29, 2023	\$51.53	\$6.18	\$3.01	\$5.45	\$1.29	\$67.46	\$1.52	\$1.00	\$0.04	\$0.03
April 28, 2024	\$54.03	\$6.48	\$3.11	\$5.55	\$1.29	\$70.46	\$1.59	\$1.00	\$0.04	\$0.03

FUNDS WORKED	30-Apr-23	28-May-23	29-Oct-23	28-Apr-24	04-May-25 N	Notes:
BCBCBTU Fund	\$0.05	\$0.05	\$0.05	\$0.05	\$0.05	
JA Plan	\$0.01	\$0.01	\$0.01	\$0.01	\$0.01	
Trade Improvement	\$0.55	\$0.80	\$0.80	\$0.80	\$0.80	
Centennial Fund	\$0.05	\$0.05	\$0.05	\$0.05	\$0.05	
IMPACT	\$0.20	\$0.20	\$0.20	\$0.20	\$0.20	
Rehabilitation Fund	\$0.04	\$0.04	\$0.04	\$0.04	\$0.04	
Contract Administration Fund	\$0.13	\$0.13	\$0.13	\$0.13	\$0.13	
D&A Policy	\$0.01	\$0.01	\$0.01	\$0.01	\$0.01	

IRONWORKERS UNION LOCAL 97 STANDARD AGREEMENT COMMERCIAL/INSTITUTIONAL RATES

										DEDU	CTIONS	
		CONTRAC	TOR COSTS -	PRE-APPREN	TICE/APPREN	ITICE			@ E	arned	@ W	orked
	Level	% of JM Wage	Wage	Vacation/ Holiday Pay (12%)	H&W @ Earned Hours	Pension @ Earned Hours	Funds @ Worked hours	Total Cost	Field Dues	Market Recovery	Rehab Fund	BCYT Fund
	Pre-App	55%	\$23.62	\$2.83	\$3.01	\$0.00	\$2.41	\$31.87	\$0.86	\$1.00	\$0.04	\$0.03
	A1	65%	\$27.91	\$3.35	\$3.01	\$3.54	\$1.85	\$39.66	\$0.86	\$1.00	\$0.04	\$0.03
	A2	70%	\$30.06	\$3.61	\$3.01	\$3.82	\$1.85	\$42.35	\$0.86	\$1.00	\$0.04	\$0.03
October 29, 2023	А3	75%	\$32.21	\$3.87	\$3.01	\$4.09	\$1.85	\$45.03	\$0.86	\$1.00	\$0.04	\$0.03
	A4	80% - 0.56	\$33.80	\$4.06	\$3.01	\$4.36	\$1.85	\$47.08	\$0.86	\$1.00	\$0.04	\$0.03
	A5	85% - 0.56	\$35.94	\$4.31	\$3.01	\$4.63	\$1.85	\$49.74	\$0.86	\$1.00	\$0.04	\$0.03
	A6	90% - 0.56	\$38.09	\$4.57	\$3.01	\$4.91	\$1.85	\$52.43	\$0.86	\$1.00	\$0.04	\$0.03
	Pre-App	55%	\$24.76	\$2.97	\$3.11	\$0.00	\$2.41	\$33.25	\$0.90	\$1.00	\$0.04	\$0.03
	A1	65%	\$29.27	\$3.51	\$3.11	\$3.61	\$1.85	\$41.35	\$0.90	\$1.00	\$0.04	\$0.03
	A2	70%	\$31.52	\$3.78	\$3.11	\$3.89	\$1.85	\$44.15	\$0.90	\$1.00	\$0.04	\$0.03
April 28, 2024	А3	75%	\$33.77	\$4.05	\$3.11	\$4.16	\$1.85	\$46.94	\$0.90	\$1.00	\$0.04	\$0.03
	A4	80% - 0.56	\$35.46	\$4.26	\$3.11	\$4.44	\$1.85	\$49.12	\$0.90	\$1.00	\$0.04	\$0.03
	A5	85% - 0.56	\$37.71	\$4.53	\$3.11	\$4.72	\$1.85	\$51.92	\$0.90	\$1.00	\$0.04	\$0.03
	A6	90% - 0.56	\$39.96	\$4.80	\$3.11	\$5.00	\$1.85	\$54.72	\$0.90	\$1.00	\$0.04	\$0.03
				_								

FUNDS WORKED	30-Apr-23	28-May-23	29-Oct-23	28-Apr-24	04-May-25
BCBCBTU Fund	\$0.05	\$0.05	\$0.05	\$0.05	\$0.05
JA Plan Fund	\$0.01	\$0.01	\$0.01	\$0.01	\$0.01
Trade Improvement	\$0.55	\$0.80	\$0.80	\$0.80	\$0.80
Centennial Fund	\$0.05	\$0.05	\$0.05	\$0.05	\$0.05
IMPACT	\$0.20	\$0.20	\$0.20	\$0.20	\$0.20
Rehabilitation Fund	\$0.04	\$0.04	\$0.04	\$0.04	\$0.04
Contract Administration Fund	\$0.13	\$0.13	\$0.13	\$0.13	\$0.13
D&A Policy	\$0.01	\$0.01	\$0.01	\$0.01	\$0.01
App Training Fund	\$0.00	\$0.56	\$0.56	\$0.56	\$0.56
Pre-App Training Fund	\$0.00	\$1.12	\$1.12	\$1.12	\$1.12



IRONWORKERS UNION LOCAL 97 STANDARD AGREEMENT INDUSTRIAL RATES

	CONTRACT	OR COSTS - JO	NIDNEVDED	CON				DED	UCTIONS	
	CONTRACT	10K CO313 - JC	OKNETPER	30N			@ Earned		@ Worked	
	Wage	Vacation/ Holiday Pay (12%)	H&W @ Earned Hours	Pension @ Earned Hours	Funds @ Worked hours	Total Cost	Field Dues	Market Recovery	Rehabilitation Fund	BCYT Fund
October 29, 2023	\$48.80	\$5.86	\$3.01	\$5.45	\$1.49	\$64.61	\$1.73	\$1.00	\$0.04	\$0.03
April 28, 2024	\$66.81	\$1.79	\$1.00	\$0.04	\$0.03					

	CONTRACTO	R COSTS - FOF	EDEDSON /	1150/\			DEDUCTIONS				
		/K CO313 - FOR	NEPERSON (113/0)			@ Earned		@ Wor	ked	
		Vacation/	H&W @	Pension @	Funds @			Market	Rehabilitation		
	Wage	Holiday Pay	Earned	Earned	Worked	Total Cost	Field Dues	Recovery		BCYT Fund	
		(12%)	Hours	Hours	hours			Recovery	Fullu		
October 29, 2023	\$56.12	\$6.73	\$3.01	\$5.45	\$1.49	\$72.80	\$1.73	\$1.00	\$0.04	\$0.03	
April 28, 2024	April 28, 2024 \$58.18 \$6.98 \$3.11 \$5.55 \$1.49 \$75.31									\$0.03	

		CONTRACTO	OR COSTS - FOR	DEDEDSON /	120%)			DEDUCTIONS					
	•	CONTRACTO	7K CO313 - FOI	KEPEKSON (120/0)			@ Earned		@ Worked			
			Vacation/	H&W @	Pension @	Funds @			Market	Rehabilitation			
		Wage	Holiday Pay	Earned	Earned	Worked	Total Cost	Field Dues	Recovery	Fund	BCYT Fund		
			(12%)	Hours	Hours	hours				Fullu			
Octo	ober 29, 2023	\$58.56	\$7.03	\$3.01	\$5.45	\$1.49	\$75.54	\$1.73	\$1.00	\$0.04	\$0.03		
Ap	oril 28, 2024	\$60.71	\$7.29	\$3.11	\$5.55	\$1.49	\$78.15	\$1.79	\$1.00	\$0.04	\$0.03		

FUNDS WORKED	30-Apr-23	28-May-23	29-Oct-23	28-Apr-24	04-May-25	Notes:
BCBCBTU Fund	\$0.05	\$0.05	\$0.05	\$0.05	\$0.05	
JA Plan Fund	\$0.01	\$0.01	\$0.01	\$0.01	\$0.01	
Trade Improvement	\$0.55	\$0.80	\$0.80	\$0.80	\$0.80	
Centennial Fund	\$0.05	\$0.05	\$0.05	\$0.05	\$0.05	
IMPACT	\$0.40	\$0.40	\$0.40	\$0.40	\$0.40	
Rehabilitation Fund	\$0.04	\$0.04	\$0.04	\$0.04	\$0.04	
Contract Administration Fund	\$0.13	\$0.13	\$0.13	\$0.13	\$0.13	
D&A Society	\$0.01	\$0.01	\$0.01	\$0.01	\$0.01	

IRONWORKERS UNION LOCAL 97 STANDARD AGREEMENT INDUSTRIAL RATES

		CONTRA	CTOP COSTS	DDE ADDDEN	ITICE/APPREN	ITICE				DEDUCT	IONS	
		CONTRA	C 1 OK CO313 -	PRE-APPREN	IIICE/APPREN	TITCE			@ Ea	rned	@ Wo	rked
	Level	% of JM Wage	Wage	Vacation/ Holiday Pay (12%)	H&W @ Earned Hours	Pension @ Earned Hours	Funds @ Worked hours	Total Cost	Field Dues	Market Recovery	Rehab Fund	BCYT Fund
	Pre-App	55%	\$26.84	\$3.22	\$3.01	\$0.00	\$2.61	\$35.68	\$0.98	\$0.65	\$0.04	\$0.03
	A1	65%	\$31.72	\$3.81	\$3.01	\$3.54	\$2.05	\$44.13	\$0.98	\$0.65	\$0.04	\$0.03
	A2	70%	\$34.16	\$4.10	\$3.01	\$3.82	\$2.05	\$47.14	\$0.98	\$0.65	\$0.04	\$0.03
October 20, 2022	А3	75%	\$36.60	\$4.39	\$3.01	\$4.09	\$2.05	\$50.14	\$0.98	\$0.65	\$0.04	\$0.03
October 29, 2023	A4	80% - 0.56	\$38.48	\$4.62	\$3.01	\$4.36	\$2.05	\$52.52	\$0.98	\$0.65	\$0.04	\$0.03
	A5	85% - 0.56	\$40.92	\$4.91	\$3.01	\$4.63	\$2.05	\$55.52	\$0.98	\$0.65	\$0.04	\$0.03
	A6	90% - 0.56	\$43.36	\$5.20	\$3.01	\$4.91	\$2.05	\$58.53	\$0.98	\$0.65	\$0.04	\$0.03
	A7	100% - 1.00	\$47.80	\$5.74	\$3.01	\$5.45	\$2.61	\$64.61	\$0.98	\$0.65	\$0.04	\$0.03
	Pre-App	55%	\$27.82	\$3.34	\$3.11	\$0.00	\$2.61	\$36.88	\$1.01	\$0.65	\$0.04	\$0.03
	A1	65%	\$32.88	\$3.95	\$3.11	\$3.61	\$2.05	\$45.60	\$1.01	\$0.65	\$0.04	\$0.03
	A2	70%	\$35.41	\$4.25	\$3.11	\$3.89	\$2.05	\$48.71	\$1.01	\$0.65	\$0.04	\$0.03
A! 20, 2024	А3	75%	\$37.94	\$4.55	\$3.11	\$4.16	\$2.05	\$51.81	\$1.01	\$0.65	\$0.04	\$0.03
April 28, 2024	A4	80% - 0.56	\$39.91	\$4.79	\$3.11	\$4.44	\$2.05	\$54.30	\$1.01	\$0.65	\$0.04	\$0.03
	A5	85% - 0.56	\$42.44	\$5.09	\$3.11	\$4.72	\$2.05	\$57.41	\$1.01	\$0.65	\$0.04	\$0.03
	A6	90% - 0.56	\$44.97	\$5.40	\$3.11	\$5.00	\$2.05	\$60.53	\$1.01	\$0.65	\$0.04	\$0.03
	A7	100% - 1.00	\$49.59	\$5.95	\$3.11	\$5.55	\$2.61	\$66.81	\$1.01	\$0.65	\$0.04	\$0.03
FUNDS WOR	KED	30-Apr-23	28-May-23	29-Oct-23	28-Apr-24	04-May-25	Notes:					

FUNDS WORKED	30-Apr-23	28-May-23	29-Oct-23	28-Apr-24	04-May-25
BCBCBTU Fund	\$0.05	\$0.05	\$0.05	\$0.05	\$0.05
JA Plan Fund	\$0.01	\$0.01	\$0.01	\$0.01	\$0.01
Trade Improvement	\$0.55	\$0.80	\$0.80	\$0.80	\$0.80
Centennial Fund	\$0.05	\$0.05	\$0.05	\$0.05	\$0.05
IMPACT	\$0.40	\$0.40	\$0.40	\$0.40	\$0.40
Rehabilitation Fund	\$0.04	\$0.04	\$0.04	\$0.04	\$0.04
Contract Administration Fund	\$0.13	\$0.13	\$0.13	\$0.13	\$0.13
D&A Society	\$0.01	\$0.01	\$0.01	\$0.01	\$0.01
App Training Fund	\$0.00	\$0.56	\$0.56	\$0.56	\$0.56
Pre-App Training Fund	\$0.00	\$1.12	\$1.12	\$1.12	\$1.12



IRONWORKERS UNION LOCAL 97 STANDARD AGREEMENT INDUSTRIAL RATES - *LNG Canada Project ONLY*

	CONTRAC	TOP COSTS 10	TUDNEVDEDS	ON			DEDUCTIONS					
	CONTRACTOR COSTS - JOURNEYPERSON							@ Earned		rked		
		Vacation/	H&W @	Pension @	Funds @			Market	Rehabilitation			
	Wage	Holiday Pay	Worked	Earned	Worked	Total Cost	Field Dues	Recovery		BCYT Fund		
		(12%)	Hours	Hours	hours							
April 28, 2024	\$56.66	\$6.80	\$3.01	\$5.45	\$1.49	\$73.41	\$1.73	\$1.00	\$0.04	\$0.03		
April 28, 2024 with 1.175 Blend	\$66.58	\$7.99	\$3.01	\$6.40	\$1.49	\$85.47	\$2.03	\$1.18	\$0.04	\$0.03		
			•							•		

	CONTRACT	OP COSTS - FO	DEDEDSON (1	15%\			DEDUCTIONS					
	CONTRACTOR COSTS - FOREPERSON (115%)							@ Earned		rked		
		Vacation/	H&W @	Pension @	Funds @			Market	Rehabilitation			
	Wage	Holiday Pay	Worked	Earned	Worked	Total Cost	Field Dues			BCYT Fund		
		(12%)	Hours	Hours	hours			Recovery	Fund			
April 28, 2024	\$65.16	\$7.82	\$3.01	\$5.45	\$1.49	\$82.93	\$1.73	\$1.00	\$0.04	\$0.03		
October 29, 2023 with 1.175 Blend	\$76.56	\$9.19	\$3.01	\$6.40	\$1.49	\$96.65	\$2.03	\$1.18	\$0.04	\$0.03		

	CONTRACT	OP COSTS FOI	DEDEDSON (1	20%)				DEDUCTIONS				
	CONTRACTOR COSTS - FOREPERSON (120%)							@ Earned		rked		
		Vacation/	H&W @	Pension @	Funds @			Market	Rehabilitation			
	Wage	Holiday Pay	Worked	Earned	Worked	Total Cost	Field Dues	Recovery		BCYT Fund		
		(12%)	Hours	Hours	hours				Fullu			
April 28, 2024	\$67.99	\$8.16	\$3.01	\$5.45	\$1.49	\$86.10	\$1.73	\$1.00	\$0.04	\$0.03		
October 29, 2023 with 1.175 Blend	\$79.89	\$9.59	\$3.01	\$6.40	\$1.49	\$100.38	\$2.03	\$1.18	\$0.04	\$0.03		

FUNDS WORKED	30-Apr-23	28-May-23	29-Oct-23	28-Apr-24	04-May-25
BCBCBTU Fund	\$0.05	\$0.05	\$0.05	\$0.05	\$0.05
JA Plan Fund	\$0.01	\$0.01	\$0.01	\$0.01	\$0.01
Trade Improvement	\$0.55	\$0.80	\$0.80	\$0.80	\$0.80
Centennial Fund	\$0.05	\$0.05	\$0.05	\$0.05	\$0.05
IMPACT	\$0.40	\$0.40	\$0.40	\$0.40	\$0.40
Rehabilitation Fund	\$0.04	\$0.04	\$0.04	\$0.04	\$0.04
Contract Administration Fund	\$0.13	\$0.13	\$0.13	\$0.13	\$0.13
D&A Policy	\$0.01	\$0.01	\$0.01	\$0.01	\$0.01

IRONWORKERS UNION LOCAL 97 STANDARD AGREEMENT INDUSTRIAL RATES

	CONTRACTOR COSTS - PRE-APPRENTICE/APPRENTICE										DEDUCTIONS		
		CONTRAC	TIOR COSTS	- PRE-APPREI	TICE/APPREN	TICE			@ Earned		@ Worked		
	Level	% of JM Wage	Wage	Vacation/ Holiday Pay (12%)	H&W @ Worked Hours	Pension @ Earned Hours	Funds @ Worked hours	Total Cost	Field Dues	Market Recovery	Rehab Fund	BCYT Fund	
	Pre-App	55%	\$31.16	\$3.74	\$3.01	\$0.00	\$2.61	\$40.52	\$0.98	\$0.65	\$0.04	\$0.03	
	A1	65%	\$36.83	\$4.42	\$3.01	\$3.54	\$2.05	\$49.85	\$0.98	\$0.65	\$0.04	\$0.03	
	A2	70%	\$39.66	\$4.76	\$3.01	\$3.82	\$2.05	\$53.30	\$0.98	\$0.65	\$0.04	\$0.03	
October 29, 2023	A3	75%	\$42.50	\$5.10	\$3.01	\$4.09	\$2.05	\$56.75	\$0.98	\$0.65	\$0.04	\$0.03	
October 29, 2023	A4	80% - 0.56	\$44.77	\$5.37	\$3.01	\$4.36	\$2.05	\$59.56	\$0.98	\$0.65	\$0.04	\$0.03	
	A5	85% - 0.56	\$47.60	\$5.71	\$3.01	\$4.63	\$2.05	\$63.00	\$0.98	\$0.65	\$0.04	\$0.03	
	A6	90% - 0.56	\$50.43	\$6.05	\$3.01	\$4.91	\$2.05	\$66.45	\$0.98	\$0.65	\$0.04	\$0.03	
	A7	100% - 1.00	\$55.66	\$6.68	\$3.01	\$5.45	\$2.61	\$73.41	\$0.98	\$0.65	\$0.04	\$0.03	
	Pre-App	55%	\$27.82	\$3.34	\$3.11	\$0.00	\$2.61	\$36.88	\$0.90	\$0.65	\$0.04	\$0.03	
	A1	65%	\$32.88	\$3.95	\$3.11	\$3.61	\$2.05	\$45.60	\$0.90	\$0.65	\$0.04	\$0.03	
	A2	70%	\$35.41	\$4.25	\$3.11	\$3.89	\$2.05	\$48.71	\$0.90	\$0.65	\$0.04	\$0.03	
April 28, 2024	A3	75%	\$37.94	\$4.55	\$3.11	\$4.16	\$2.05	\$51.81	\$0.90	\$0.65	\$0.04	\$0.03	
April 20, 2024	A4	80% - 0.56	\$41.03	\$4.92	\$3.11	\$4.44	\$2.05	\$55.55	\$0.90	\$0.65	\$0.04	\$0.03	
	A5	85% - 0.56	\$43.56	\$5.23	\$3.11	\$4.72	\$2.05	\$58.67	\$0.90	\$0.65	\$0.04	\$0.03	
	A6	90% - 0.56	\$46.09	\$5.53	\$3.11	\$5.00	\$2.05	\$61.78	\$0.90	\$0.65	\$0.04	\$0.03	
	A7	100% - 1.00	\$49.59	\$5.95	\$3.11	\$5.55	\$2.61	\$66.81	\$0.90	\$0.65	\$0.04	\$0.03	

FUNDS WORKED	30-Apr-23	28-May-23	29-Oct-23	28-Apr-24	04-May-25
BCBCBTU Fund	\$0.05	\$0.05	\$0.05	\$0.05	\$0.05
JA Plan Fund	\$0.01	\$0.01	\$0.01	\$0.01	\$0.01
Trade Improvement	\$0.55	\$0.80	\$0.80	\$0.80	\$0.80
Centennial Fund	\$0.05	\$0.05	\$0.05	\$0.05	\$0.05
IMPACT	\$0.40	\$0.40	\$0.40	\$0.40	\$0.40
Rehabilitation Fund	\$0.04	\$0.04	\$0.04	\$0.04	\$0.04
Contract Administration Fund	\$0.13	\$0.13	\$0.13	\$0.13	\$0.13
D&A Policy	\$0.01	\$0.01	\$0.01	\$0.01	\$0.01
App Training Fund	\$0.00	\$0.56	\$0.56	\$0.56	\$0.56
Pre-App Training Fund	\$0.00	\$1.12	\$1.12	\$1.12	\$1.12

Notes:

Journeypersons who do not hold a red seal certification may be dispatched at the A7 rate.



SCHEDULE "A" - MINIMUM STRAIGHT TIME HOURLY WAGE RATES, PREMIUMS & EMPLOYEE CLASSIFICATIONS Industrial Projects

Construction Craft Labourers	October 29, 2023	<u>April 28, 2024</u>
watchman, flagman, rodman, chainman, stakeman, confined space entry monitor, gas tester and spark watchman	\$40.57	\$42.20
<u>Labourer</u> , signalman, dumpman, swamper, pumptender, cement power buggy, grinder, mixer (under 1 yard), timberman, grademan and power and electric tool operator	\$40.86	\$42.50
bobcat loader, instrument man - utility 1, caulked and cemented joint tile and pipelayer, manholer, concrete saw, heat fusion machine, jackhammer, and hydro boom (under 100psi) (wet and dray)	\$41.17	\$42.82
signalman hook-up, vibrator, instrument man - utility 2, fallers on clearing, hydro boom (over 1000 psi) (wet and ry), and 6" vibrator (when used by hand)	\$41.46	\$43.13
First Aid Attendant Level 2	\$41.58	\$43.25
First Aid Attendant Level 2 with transportation endorsement	\$41.70	\$43.38
First Aid Attendant Level 3	\$41.82	\$43.50
Concrete Specialist (refer to Article 3.102)	\$44.13	\$45.91
<u>Premiums</u>		
Foreman Premium (payable over highest classification under supervision)	15%	15%
Caisson Premium (payable below 25 feet)	0.50	0.50
Swing Stage Premium (payable above 25 feet)	0.40	0.40
Helicopter Premium (refer to Article 21.400)	25%	25%
Annual Vacation and Statutory Holiday Pay	12%	12%
Apprentice Labourers		
Refer to Appendix "A" - Apprentice Labourer Program	\$18.54	\$19.28

SCHEDULE "B" - MINIMUM STRAIGHT TIME HOURLY WAGE RATES, PREMIUMS & EMPLOYEE CLASSIFICATIONS Underground Projects

Construction Craft Labourers	October 29, 2023	April 28, 2024
Labourer	\$43.23	\$44.97
chucktender, switchman, trackman, skiptender, miner, timberman, powderman, form cleaner, form setter, tunnel maintenance (miner carrying out repairs to timber etc), mucking machine operator, lhd operator, tram operator, raise miner, shaftman, shaft maintenance, clam man, and raise borer (robbins, dresser and similar types)	\$44.05	\$45.82
Shaft Leader	\$45.85	\$47.69
Shaft Boss	\$46.95	\$48.83
<u>Premiums</u>		
safety miner premium (payable over and above otherwise applicable classification)	\$1.00	\$1.00
Annual Vacation and Statutory Holiday Pay	12%	12%
Apprentice Labourers		
Refer to Appendix "A" - Apprentice Labourer Program	\$18.54	\$19.28

SCHEDULE "C" - MINIMUM STRAIGHT TIME HOURLY WAGE RATES, PREMIUMS & EMPLOYEE CLASSIFICATIONS Industrial Drilling, Blasting, Shoring Projects

Construction Craft Labourers	October 29, 2023	<u>April 28, 2024</u>
driller helper, and assistant diamond driller <u>Labourer</u>	\$38.91 \$40.86	\$40.47 \$42.50
pneumatic driller (airleg, jackhammer types etc.), groutman (headerman), and gunite potman	\$41.46	\$43.13
gunite and groupt nozzleman, and air trac (all models)	\$41.76	\$43.44
diamond driller, and tank driller	\$42.06	\$43.75
high scaler	\$42.37	\$44.07
rotary driller (air or hydraulic - under 6")	\$42.96	\$44.68
powderman (with certificate)	\$43.26	\$45.00
<u>Premiums</u>		
Foreman Premium (payable over highest classification under supervision)	15%	15%
Caisson Premium (payable below 25 feet)	0.50	0.50
Swing Stage Premium (payable above 25 feet)	0.40	0.40
Helicopter Premium (refer to Article 21.400)	25%	25%
Annual Vacation and Statutory Holiday Pay	12%	12%
Apprentice Labourers		
Refer to Appendix "A" - Apprentice Labourer Program	\$18.54	\$19.28

SCHEDULE "D" - MINIMUM STRAIGHT TIME HOURLY WAGE RATES, PREMIUMS & EMPLOYEE CLASSIFICATIONS Commercial/Institutional Drilling, Blasting, Shoring Projects

Construction Craft Labourers	October 29, 2023	April 28, 2024
driller helper, and assistant diamond driller <u>Labourer</u>	\$30.81 \$32.59	\$32.05 \$33.91
pneumatic driller (airleg, jackhammer types etc.), groutman (headerman), and gunite potman	\$33.14	\$34.47
gunite and groupt nozzleman, and air trac (all models)	\$33.42	\$34.76
diamond driller, and tank driller	\$33.68	\$35.04
high scaler	\$33.95	\$35.32
rotary driller (air or hydraulic - under 6")	\$34.50	\$35.88
powderman (with certificate)	\$34.77	\$36.17
<u>Premiums</u>		
Foreman Premium (payable over highest classification under supervision)	15%	15%
Caisson Premium (payable below 25 feet)	\$0.50	\$0.50
Swing Stage Premium (payable above 25 feet)	\$0.40	\$0.40
Helicopter Premium (refer to Article 21.400)	25%	25%
Annual Vacation and Statutory Holiday Pay	12%	12%
Apprentice Labourers		
Refer to Appendix "A" - Apprentice Labourer Program	\$17.45	\$18.15

SCHEDULE "E" - MINIMUM STRAIGHT TIME HOURLY WAGE RATES, PREMIUMS & EMPLOYEE CLASSIFICATIONS Commercial/Institutional Projects

Construction Craft Labourers	October 29, 2023	April 28, 2024
watchman, flagman, rodman, chainman, stakeman, confined space entry monitor, gas tester and spark watchman	\$32.32	\$33.61
<u>Labourer</u> , signalman, dumpman, swamper, pumptender, cement power buggy, grinder, mixer (under 1 yard), timberman, grademan and power and electric tool operator	\$32.59	\$33.91
bobcat loader, instrument man - utility 1, caulked and cemented joint tile and pipelayer, manholer, concrete saw, heat fusion machine, jackhammer, and hydro boom (under 100psi) (wet and dray)	\$32.86	\$34.18
signalman hook-up, vibrator, instrument man - utility 2, fallers on clearing, hydro boom (over 1000 psi) (wet and ry), and 6" vibrator (when used by hand)	\$33.14	\$34.47
First Aid Attendant Level 2	\$33.25	\$34.59
First Aid Attendant Level 2 with transportation endorsement	\$33.36	\$34.70
First Aid Attendant Level 3	\$33.47	\$34.81
Concrete Specialist (refer to Article 3.102)	\$35.87	\$37.31
<u>Premiums</u>		
Foreman Premium (payable over highest classification under supervision)	15%	15%
Caisson Premium (payable below 25 feet)	0.50	0.50
Swing Stage Premium (payable above 25 feet)	0.40	0.40
Helicopter Premium (refer to Article 21.400)	25%	25%
Annual Vacation and Statutory Holiday Pay	12%	12%
Apprentice Labourers		
Refer to Appendix "A" - Apprentice Labourer Program	\$17.45	\$18.15

SCHEDULE "F1" - EMPLOYER CONTRIBUTIONS & EMPLOYEE DEDUCTIONS - Industrial

		Ma)26	
Employer Contributions - Hours Earned		App <\$18.50/hour	App >\$18.50/hour	All others
CSW Medical and Benefits		3.10	3.10	3.10
Pension Plan		0.00	1.65	3.30
Employer Contributions - Hours Worked				
CLR Dues		0.13	0.13	0.13
CSW Training Dues Society		0.35	0.35	0.35
Construction Industry Rehab Plan (CIRP)		0.04	0.04	0.04
Drug & Alcohol Policy Fund (D&A)		0.01	0.01	0.01
Jurisdictional Assignment Plan (JAPlan)		0.01	0.01	0.01
BCBCBTU Fund		0.05	0.05	0.05
Total Employer Contributions (Hours Earned)		3.10 4.75		6.40
Total Employer Contributions (Hours Work	ked)	0.59	0.59	0.59
Total Employer Contributions:	ST	\$3.69	\$5.34	\$6.99
	1.5X OT	\$5.24	\$7.72	\$10.19
	2x OT	\$6.79	\$10.09	\$13.39
Employee Deductions				
Union Dues - Hours Earned		0.90	0.90	0.90
CSW Training Dues Society		0.00	0.00	0.00
BCYT Fund - Hours Earned		0.10	0.10	0.10
Canadian Building Trades - Hours Earned		0.01	0.01	0.01
Cons. Industry Rehab Plan (CIRP) - Hours W	orked	0.04	0.04	0.04
		5.0 .		
Total Employee Deductions		1.05	1.05	1.05
Total Employer Hourly Remittances:	ST	\$4.74	\$6.39	\$8.04
	1.5X OT	\$6.80	\$9.27	\$11.75
	2x OT	\$8.85	\$12.15	\$15.45

SCHEDULE "F2" - EMPLOYER CONTRBUTIONS & EMPLOYEE DEDUCTIONS - Commercial/Institutional

		May 1, 2023 - April 30, 2026				
Employer Contributions - Hours worked		App <\$18.50/hour	App >\$18.50/hour	All others		
CSW Medical and Benefits	•	3.10	3.10	3.10		
Pension Plan		0.00	1.65	3.30		
CSW Training Society		0.35	0.35	0.35		
CLR Dues		0.13	0.13	0.13		
Construction Industry Rehab Plan (CIRP)		0.04	0.04	0.04		
Drug & Alcohol Policy Fund (D&A)		0.01	0.01	0.01		
Jurisdictional Assignment Plan (JAPlan)		0.01	0.01	0.01		
BCBCBTU Fund		0.05	0.05	0.05		
Total Employer Contributions		\$3.69	\$5.34	\$6.99		
Employee Deductions						
Union Dues		0.55	0.55	0.55		
CSW Training Society		0.00	0.00	0.00		
BCYT Fund		0.10	0.10	0.10		
Canadian Building Trades		0.01	0.01	0.01		
Construction Industry Rehab Plan (CIRP)		0.04	0.04	0.04		
Total Employee Deductions		0.70	0.70	0.70		
Total Employer Hourly Remittances:	ST	\$4.39	\$6.04	\$7.69		
	1.5X OT	\$4.39	\$6.04	\$7.69		
	2x OT	\$4.39	\$6.04	\$7.69		

Notes:

All funds are calculated as hours worked

Mason Tenders Wage Grids Ind & CI - 2023-2026 - April 2024

SCHEDULE "A1" - MINIMUM STRAIGHT TIME HOURLY WAGE RATES - Industrial

Annual Vacation and Statutory Holiday Pay = 12%

Projects Located Inside the Lower Mainland

Employee Classification

Foreperson (115%)

Experienced Mason Tender (100%)

Inexperienced Mason Tender Level 4 (90%)
Inexperienced Mason Tender Level 3 (80%)
Inexperienced Mason Tender Level 2 (65%)
Inexperienced Mason Tender Level 1 (55%)

October 29, 2023	April 28, 2024
\$47.59	\$49.50
\$41.39	\$43.05
\$37.25	\$38.74
\$33.11	\$34.44
\$26.90	\$27.98
\$22.76	\$23.68

Projects Located Outside the Lower Mainland

Employee Classification

Foreperson (115%)

Experienced Mason Tender (100%)

Inexperienced Mason Tender Level 4 (90%) Inexperienced Mason Tender Level 3 (80%) Inexperienced Mason Tender Level 2 (65%) Inexperienced Mason Tender Level 1 (55%)

October 29, 2023	April 28, 2024
\$46.34	\$48.20
\$40.30	\$41.91
\$36.27	\$37.72
\$32.24	\$33.53
\$26.19	\$27.24
\$22.16	\$23.05

SCHEDULE "A2" - MINIMUM STRAIGHT TIME HOURLY WAGE RATES - Commercial / Institutional

Annual Vacation and Statutory Holiday Pay = 10%

Projects Located Inside the Lower Mainland

Employee Classification

Foreperson (115%)

Experienced Mason Tender (100%)

Inexperienced Mason Tender Level 4 (90%)
Inexperienced Mason Tender Level 3 (80%)
Inexperienced Mason Tender Level 2 (65%)
Inexperienced Mason Tender Level 1 (55%)

October 29, 2023	April 28, 2024
\$37.89	\$39.44
\$32.95	\$34.30
\$29.66	\$30.87
\$26.36	\$27.44
\$21.42	\$22.29
\$18.12	\$18.86

Projects Located Outside the Lower Mainland

Employee Classification

Foreperson (115%)

Experienced Mason Tender (100%)

Inexperienced Mason Tender Level 4 (90%)
Inexperienced Mason Tender Level 3 (80%)
Inexperienced Mason Tender Level 2 (65%)
Inexperienced Mason Tender Level 1 (55%)

October 29, 2023	April 28, 2024
\$36.64	\$38.13
\$31.86	\$33.16
\$28.67	\$29.84
\$25.49	\$26.53
\$20.71	\$21.55
\$17.52	\$18.24

SCHEDULE "B1" EMPLOYER CONTRIBUTIONS & EMPLOYEE DEDUCTIONS - Industrial

Effective Date

		October 29, 2023	April 28, 2024
Frankrian Contributions Harris Farmed		October 23, 2023	April 20, 2024
Employer Contributions - Hours Earned		40.40	40.40
CSW Medical and Benefits		\$3.10	\$3.10
Pension Plan		\$3.30	\$3.30
Employer Contributions - Hours Worked			
MCA of BC Fund		\$0.60	\$0.60
MCA of BC Training Fund		\$0.40	\$0.40
CSW Training Society		\$0.35	\$0.35
Contract Administration Fund		\$0.13	\$0.13
Construction Industry Rehabilitation Plan (CIRP)		\$0.04	\$0.04
Drug & Alcohol Society Fund (D&A)		\$0.01	\$0.01
Jurisdictional Assignment Plan (JA Plan)		\$0.01	\$0.01
BCBCBTU Fund	\$0.05	\$0.05	
Total Employer Contributions		\$7.99	\$7.99
Employee Deductions			
Union Dues		\$0.90	\$0.90
CSW Training Society		n/a	n/a
BCYT Fund		\$0.10	\$0.10
Canadian Building Trades		\$0.01	\$0.01
Construction Industry Rehabilitation Plan (CIRP)		\$0.04	\$0.04
Total Employee Deductions		\$1.05	\$1.05
Total Employer Hourly Remittances:	ST	\$9.04	\$9.04
	1.5X OT	\$12.77	\$12.77
	2x OT	\$16.49	\$16.49

Notes:

Pension and CSW Medical and Benefits are calcuated as hours earned, all others are calculated based on hours worked

SCHEDULE "B2" EMPLOYER CONTRBUTIONS & EMPLOYEE DEDUCTIONS - Commercial / Institutional

Effective Date

		October 20, 2022	April 20 2024		
		October 29, 2023	April 28, 2024		
Employer Contributions - Hours Worked					
CSW Medical and Benefits		\$3.10	\$3.10		
Pension Plan		\$3.30	\$3.30		
Employer Contributions - Hours Worked					
MCA of BC Fund		\$0.60	\$0.60		
MCA of BC Training Fund		\$0.40	\$0.40		
CSW Training Society		\$0.35	\$0.35		
Contract Administration Fund		\$0.13	\$0.13		
Construction Industry Rehabilitation Plan (CIRP)		\$0.04	\$0.04		
Drug & Alcohol Society Fund (D&A)		\$0.01	\$0.01		
Jurisdictional Assignment Plan (JA Plan)		\$0.01	\$0.01		
BCBCBTU Fund		\$0.05	\$0.05		
		4= 00	4= 00		
Total Employer Contributions		\$7.99	\$7.99		
Employee Deductions					
Union Dues		\$0.55	\$0.55		
CSW Training Society		n/a	n/a		
BCYT Fund		\$0.10	\$0.10		
Canadian Building Trades		\$0.01	\$0.01		
Construction Industry Rehabilitation Plan (CIRP)		\$0.04	\$0.04		
Total Employee Deductions	\$0.70	\$0.70			
		, , , , ,	70		
Total Employer Hourly Remittances:	ST	\$8.69	\$8.69		
	1.5X OT	\$8.69	\$8.69		
	2x OT	\$8.69	\$8.69		

Notes:

All contributions and deductions are on an "hours worked" basis.



Millwrights Local 2736 Standard Agreement

		October 29, 2023			April 28, 2024					
Breakdown of Monetary Package		Straight Time Hourly Wage Rate	Vacation & Holiday Pay (12%)	Total Employer Contributions *	Total Monetary Package	Straight Time Hourly Wage Rate	Vacation & Holiday Pay (12%)	Total Employer Contributions *	Total Monetary Package	
Millwright General Foreman 120%		\$59.04	\$7.08	\$11.705	\$77.825	\$61.42	\$7.37	\$11.705	\$80.495	
Millwright Foreman 115%		\$56.58	\$6.79	\$11.705	\$75.075	\$58.86	\$7.06	\$11.705	\$77.625	
Millwright Journeyperson 100%		\$49.20	\$5.90	\$11.705	\$66.809	\$51.18	\$6.14	\$11.705	\$69.026	
Millwright Apprentices:										
after 6 months served and completed 90%		\$44.28	\$5.31	\$11.705	\$61.295	\$46.06	\$5.53	\$11.705	\$63.295	
4 th Year (following successful completion of exam) 85%		\$41.82	\$5.02	\$11.705	\$58.545	\$43.50	\$5.22	\$11.705	\$60.425	
after 6 months served and completed 80%		\$39.36	\$4.72	\$11.705	\$55.785	\$40.94	\$4.91	\$11.705	\$57.555	
3 rd Year (following successful completion of exam) 75%		\$36.90	\$4.43	\$11.705	\$53.035	\$38.39	\$4.61	\$11.705	\$54.705	
after 6 months served and completed 70%		\$34.44	\$4.13	\$11.705	\$50.275	\$35.83	\$4.30	\$11.705	\$51.835	
2 nd Year (following successful completion of exam) 65%		\$31.98	\$3.84	\$11.705	\$47.525	\$33.27	\$3.99	\$11.705	\$48.965	
after 6 months served and completed 60%		\$29.52	\$3.54	\$11.705	\$44.765	\$30.71	\$3.69	\$11.705	\$46.105	
1 st Year 55%		\$27.06	\$3.25	\$11.705	\$42.015	\$28.15	\$3.38	\$11.705	\$43.235	
Employer Contributions		October 29, 2023				April 28, 2024				
Union Benefit Plan	E	\$2.835			\$2.835					
Union Pension Plan	Е			\$7.25		\$7.25				
CLR Dues	W	\$0.13				\$0.13				
Rehabilitation Fund	W	\$0.04				\$0.04				
JAPlan	W			\$0.01		\$0.01				
BCBCBTU Fund	W			\$0.05		\$0.05				
D&A Society	W			\$0.01		\$0.01				
Millwright Training Plan Fund	W			\$0.69		\$0.69				
Millwright Administration Fund	W			\$0.14		\$0.14				
Millwrights Local 2736 Organizing Fund	W			\$0.10		\$0.10				
Health & Welfare Administration Fund (0.05) WCB Fund (0.05)	W			\$0.10		\$0.10				
Pension Administration Fund	W			\$0.10		\$0.10				
Millwright Job Ready Dispatch Fund	W			\$0.25				\$0.25		
* Total Employer Contributions - Straight Time Hours			\$	11.705			\$	11.705		
* Total Employer Contributions - 1.5X Overtime Hours			\$	16.748			\$	16.748		
* Total Employer Contributions - 2X Overtime Hours			\$	21.790			\$	21.790		
Employee Deductions			October 29, 202	23			April 28, 2024			
Field Dues	E	\$1.54				\$1.57				
Rehabilitation Fund	W	\$0.04				\$0.04				
Total Employee Deductions		1.0X Hours 1.5X OT Hours 2X OT Hours			1.0X Hours 1.5X OT Hours 2X OT Hours					
All Employee Classifications		\$1.58	\$2.35	\$3.12		\$1.61	\$2.40	\$3.18		



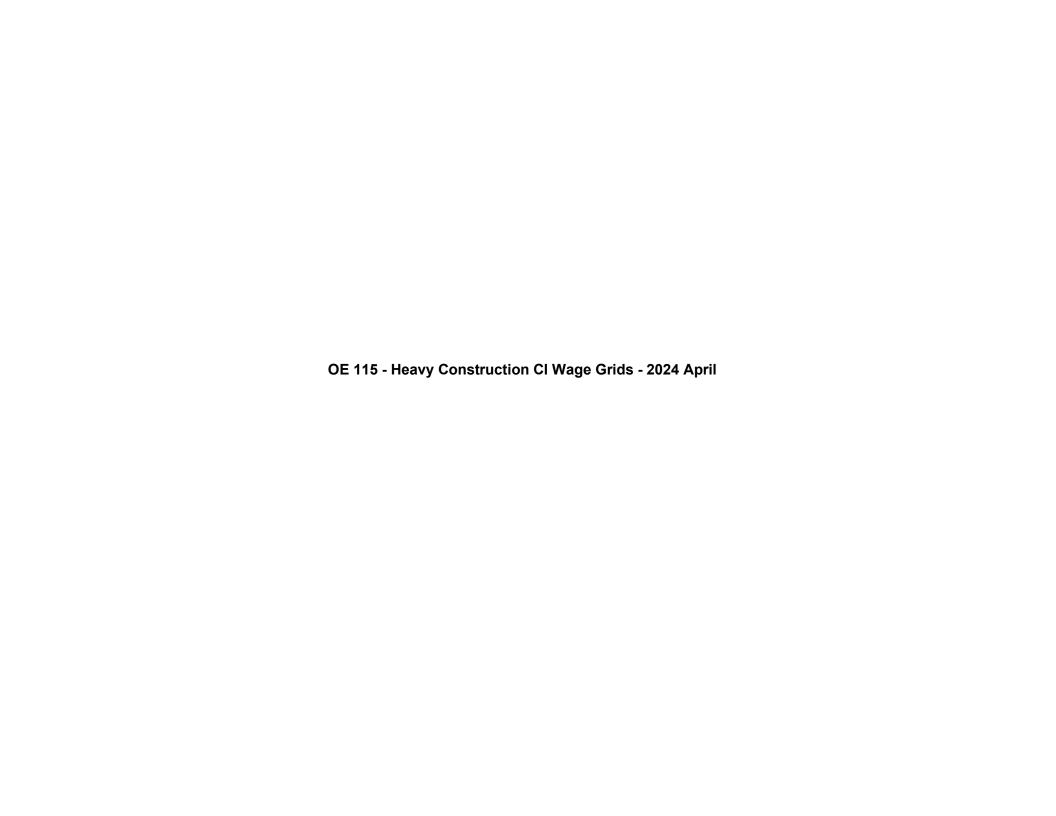
Millwrights Local 2736 Standard Agreement - LNG Canada Project ONLY

	April 28, 2024 - Standard Agreement			April 28, 2024 - LNG Canada				
Breakdown of Monetary Package	Straight Time Hourly Wage Rate	Vacation & Holiday Pay (12%)	Total Employer Contributions *	Total Monetary Package	Straight Time Hourly Wage Rate	Vacation & Holiday Pay (12%)	Total Employer Contributions *	Total Monetary Package
Millwright General Foreman 120%	\$61.42	\$7.37	\$11.705	\$80.495	\$68.79	\$8.25	\$12.974	\$90.014
Millwright Foreman 115%	\$58.86	\$7.06	\$11.705	\$77.625	\$65.92	\$7.91	\$12.974	\$86.804
Millwright Journeyperson 100%	\$51.18	\$6.14	\$11.705	\$69.026	\$57.32	\$6.88	\$12.974	\$77.177
Millwright Apprentices:								
after 6 months served and completed 90%	\$46.06	\$5.53	\$11.705	\$63.295	\$51.59	\$6.19	\$12.974	\$70.754
4 th Year (following successful completion of exam) 85%	\$43.50	\$5.22	\$11.705	\$60.425	\$48.72	\$5.85	\$12.974	\$67.544
after 6 months served and completed 80%	\$40.94	\$4.91	\$11.705	\$57.555	\$45.86	\$5.50	\$12.974	\$64.334
3 rd Year (following successful completion of exam) 75%	\$38.39	\$4.61	\$11.705	\$54.705	\$42.99	\$5.16	\$12.974	\$61.124
after 6 months served and completed 70%	\$35.83	\$4.30	\$11.705	\$51.835	\$40.13	\$4.82	\$12.974	\$57.924
2 nd Year (following successful completion of exam) 65%	\$33.27	\$3.99	\$11.705	\$48.965	\$37.26	\$4.47	\$12.974	\$54.704
after 6 months served and completed 60%	\$30.71	\$3.69	\$11.705	\$46.105	\$34.39	\$4.13	\$12.974	\$51.494
1 st Year 55%	\$28.15	\$3.38	\$11.705	\$43.235	\$31.53	\$3.78	\$12.974	\$48.284
Employer Contributions SA LNG	Арі	April 28, 2024 - Standard Agreement			April 28, 2024 - LNG Canada			
Union Benefit Plan E W		\$2.835			\$2.835			
Union Pension Plan E E		\$7	7.25		\$7.25			
CLR Dues W W	\$0.13			\$0.13				
Rehabilitation Fund W W	\$0.04			\$0.04				
JAPlan W W	\$0.01				\$0	.01		
BCBCBTU Fund W W	\$0.05			\$0.05				
D&A Society W W	\$0.01				\$0	.01		
Millwright Training Plan Fund W W		\$0.69			\$0.69			
Millwright Administration Fund W W		\$0.14			\$0.14			
Millwrights Local 2736 Organizing Fund W W		\$0).10		\$0.10			
Health & Welfare Administration Fund (0.05) WCB Fund (0.05 W W		\$0	0.10		\$0.10			
Pension Administration Fund W W		\$0	0.10			\$0	.10	
Millwright Job Ready Dispatch Fund W W		\$0).25		\$0.25			
* Total Employer Contributions - Straight Time Hours		\$11	705		\$12.974			
* Total Employer Contributions - 1.5X(SA); 1.75X(LNG) Overtime Hour	s	\$16	5.748			\$17	.143	
* Total Employer Contributions - 2X Overtime Hours	\$21.790			\$18	.955			
Employee Deductions	April 28, 2024 - Standard Agreement			April 28, 2024 - LNG Canada				
Field Dues E		\$1.54				\$2.06		
Rehabilitation Fund W	\$0.04				\$0.04			
Total Employee Deductions	1.0X Hours	1.0X Hours 1.5X OT Abouts Hours			Hours @ Blended Rate	1.75X OT Hours	2X OT Hours	
All Employee Classifications	\$2.10	\$2.35	\$3.12		\$2.71	\$3.89	\$4.41	

Employer Contributions and Employee Deductions Marked "E" paid based on "Hours Earned", those marked "W" paid based on "Hours Worked"

Standard Agreement - Benefits & Pension are Hours Earned; all other contributions are Hours Worked

LNG Canada - All contributions are Hours Worked except Pension at Hours Earned



GROUP 1	Apr 30, 2023 EXPIRY	May 28, 2023	Oct 29, 2023	Apr 28, 2024	May 4, 2025
Minimum Straight Time Hourly Wage Rate	37.57	39.90	40.78	42.35	43.98
Vacation and General Holiday Pay (8%)	3.01	3.19	3.26	3.39	3.52
Employer Contributions:					
Union Benefit Plan	2.70	2.75	2.75	2.80	2.85
Union Pension Plan	6.15	6.40	6.40	6.50	6.60
CLR Dues	0.13	0.13	0.13	0.13	0.13
Rehabilitation Fund	0.04	0.04	0.04	0.04	0.04
JAPlan	0.01	0.01	0.01	0.01	0.01
BCBCBTU Fund	0.05	0.05	0.05	0.05	0.05
D&A Policy	0.01	0.01	0.01	0.01	0.01
IUOETA Fund	0.75	0.75	0.80	0.80	0.80
Tool Allowance Fund	0.06	0.06	0.06	0.06	0.06
OE Advancement Fund	0.17	0.17	0.17	0.17	0.17
Total Package	50.65	53.46	54.46	56.31	58.22

- > Track Excavator (7 yards and up to 10 yards)
- > Track Excavator (Long Reach)
- > Shovels, all attachments (10 yards and up to 15 yards) (Apprentice/Trainee required)
- > Operator required to operate with boom length over 130 feet shall have his regular hourly rate increased by twenty-five cents (\$0.25) per hour.
- > Front End Loaders and Scoop Trams, all types (10 yards and up to 15 yards)
- > Heavy Duty Mechanics, Welders, Mechanic Electrician, Bodyperson Painters
- > TBM Operator

GROUP 2	Apr 30, 2023 EXPIRY	May 28, 2023	Oct 29, 2023	Apr 28, 2024	May 4, 2025
Minimum Straight Time Hourly Wage Rate	37.22	39.53	40.40	41.94	43.55
Vacation and General Holiday Pay (8%)	3.06	3.16	3.23	3.36	3.48
Employer Contributions:					
Union Benefit Plan	2.70	2.75	2.75	2.80	2.85
Union Pension Plan	6.15	6.40	6.40	6.50	6.60
CLR Dues	0.13	0.13	0.13	0.13	0.13
Rehabilitation Fund	0.04	0.04	0.04	0.04	0.04
JAPlan	0.01	0.01	0.01	0.01	0.01
BCBCBTU Fund	0.05	0.05	0.05	0.05	0.05
D&A Policy	0.01	0.01	0.01	0.01	0.01
IUOETA Fund	0.75	0.75	0.80	0.80	0.80
Tool Allowance Fund	0.06	0.06	0.06	0.06	0.06
OE Advancement Fund	0.17	0.17	0.17	0.17	0.17
Total Package	50.35	53.06	54.05	55.87	57.75

- > Track Excavator (5 yards and up to 7 yards)
- > Shovels, all attachments (7 yards and up to 10 yards) (Apprentice/Trainee required)
- > Front End Loaders and Scoop Trams, all types (7 yards and up to 10 yards)
- > Aerial Cableways
- > Whirley Type Gantry Cranes
- > Operator required to operate with boom length over 130 ft. shall have his regular hourly rate increased by fifty cents (\$0.50) per hour.
- > Concrete Mixing Batch Plants (up to 250 cubic yards per hour) (Apprentice/Trainee required)
- > TBM Erector Operator
- > TBM Segment Feed and Hoist System Operator

GROUP 3	Apr 30, 2023 EXPIRY	May 28, 2023	Oct 29, 2023	Apr 28, 2024	May 4, 2025
Minimum Straight Time Hourly Wage Rate	36.48	38.74	39.59	41.10	42.67
Vacation and General Holiday Pay (8%)	2.92	3.10	3.17	3.29	3.41
Employer Contributions:					
Union Benefit Plan	2.70	2.75	2.75	2.80	2.85
Union Pension Plan	6.15	6.40	6.40	6.50	6.60
CLR Dues	0.13	0.13	0.13	0.13	0.13
Rehabilitation Fund	0.04	0.04	0.04	0.04	0.04
JAPlan	0.01	0.01	0.01	0.01	0.01
BCBCBTU Fund	0.05	0.05	0.05	0.05	0.05
D&A Policy	0.01	0.01	0.01	0.01	0.01
IUOETA Fund	0.75	0.75	0.80	0.80	0.80
Tool Allowance Fund	0.06	0.06	0.06	0.06	0.06
OE Advancement Fund	0.17	0.17	0.17	0.17	0.17
Total Package	49.47	52.21	53.18	54.96	56.80

- > Track Excavator (3 yards and up to 5 yards)
- > Shovels, all attachments (up to 7 yards) (Apprentice/Trainee required)
- > Drill Doctors and Steel Sharpeners
- > Refrigeration Mechanics
- > Overhead and Front End Loaders, all types (5 yards and up to 7 yards)
- > Scoop Trams and similar equipment (under 7 yards)
- > Crawler Tractor D10
- > Telehandler
- > Crawler Tractors in Tandem (one operator)

GROUP 4	Apr 30, 2023 EXPIRY	May 28, 2023	Oct 29, 2023	Apr 28, 2024	May 4, 2025
Minimum Straight Time Hourly Wage Rate	36.24	38.48	39.32	40.82	42.39
Vacation and General Holiday Pay (8%)	2.90	3.08	3.15	3.27	3.39
Employer Contributions:					
Union Benefit Plan	2.70	2.75	2.75	2.80	2.85
Union Pension Plan	6.15	6.40	6.40	6.50	6.60
CLR Dues	0.13	0.13	0.13	0.13	0.13
Rehabilitation Fund	0.04	0.04	0.04	0.04	0.04
JAPlan	0.01	0.01	0.01	0.01	0.01
BCBCBTU Fund	0.05	0.05	0.05	0.05	0.05
D&A Policy	0.01	0.01	0.01	0.01	0.01
IUOETA Fund	0.75	0.75	0.80	0.80	0.80
Tool Allowance Fund	0.06	0.06	0.06	0.06	0.06
OE Advancement Fund	0.17	0.17	0.17	0.17	0.17
Total Package	49.21	51.93	52.89	54.66	56.50

- > Overhead Cranes
- > Gantry Cranes
- > Travel Lift Drott 1000
- > Tireperson (vulcanizing experience)
- > No Joint Concrete Casting Machines and similar types
- > Mixer Mobiles (Mixer and Hoist Combination)
- > Concrete Pumps with boom attachment (42 metres in length and over)

GROUP 5	Apr 30, 2023 EXPIRY	May 28, 2023	Oct 29, 2023	Apr 28, 2024	May 4, 2025
Minimum Straight Time Hourly Wage Rate	35.91	38.12	38.96	40.44	41.98
Vacation and General Holiday Pay (8%)	2.87	3.05	3.12	3.24	3.36
Employer Contributions:					
Union Benefit Plan	2.70	2.75	2.75	2.80	2.85
Union Pension Plan	6.15	6.40	6.40	6.50	6.60
CLR Dues	0.13	0.13	0.13	0.13	0.13
Rehabilitation Fund	0.04	0.04	0.04	0.04	0.04
JAPlan	0.01	0.01	0.01	0.01	0.01
BCBCBTU Fund	0.05	0.05	0.05	0.05	0.05
D&A Policy	0.01	0.01	0.01	0.01	0.01
IUOETA Fund	0.75	0.75	0.80	0.80	0.80
Tool Allowance Fund	0.06	0.06	0.06	0.06	0.06
OE Advancement Fund	0.17	0.17	0.17	0.17	0.17
Total Package	48.85	51.54	52.50	54.25	56.06

- > Ross Carrier
- > Gradalls
- > Rubber Tire Scrapers, all types and sizes when used in tandem (one operator)
- > Rubber Tired Scrapers, all types (30 yards and over)
- > Track Excavator (under 3 yards)
- > Concrete Hopper Rail Car
- > Mobile Concrete Pump with Boom Attachment (under 42 metres in length)
- > Derricks
- > Overhead and Front End Loaders, all types (up to 5 yards)
- > Rigger (Duties of the rigger are to include rigging, welding, and use of cutting torches, signal person and use of hand tools to unbolt or bolt machinery

GROUP 6	Apr 30, 2023 EXPIRY	May 28, 2023	Oct 29, 2023	Apr 28, 2024	May 4, 2025
Minimum Straight Time Hourly Wage Rate	35.44	37.63	38.45	39.91	41.44
Vacation and General Holiday Pay (8%)	2.84	3.01	3.08	3.19	3.32
Employer Contributions:					
Union Benefit Plan	2.70	2.75	2.75	2.80	2.85
Union Pension Plan	6.15	6.40	6.40	6.50	6.60
CLR Dues	0.13	0.13	0.13	0.13	0.13
Rehabilitation Fund	0.04	0.04	0.04	0.04	0.04
JAPlan	0.01	0.01	0.01	0.01	0.01
BCBCBTU Fund	0.05	0.05	0.05	0.05	0.05
D&A Policy	0.01	0.01	0.01	0.01	0.01
IUOETA Fund	0.75	0.75	0.80	0.80	0.80
Tool Allowance Fund	0.06	0.06	0.06	0.06	0.06
OE Advancement Fund	0.17	0.17	0.17	0.17	0.17
Total Package	48.35	51.01	51.95	53.67	55.48

- > Dozer Compactor
- > Trenching Machines (Apprentice/Trainee required)
- > Rubber Tired Scrapers (under 30 yards)
- > Curbing Machine
- > Concrete Spreaders or Finishing Machine Operators (all types and sizes)
- > Drills Quarry Master, Reich, Bucyrus Erie, Benoto and similar types
- > Screening and Washing Plants (75 yards per hour and over) (Apprentice/Trainee required)
- > Mucking Machines (Conway 101 types)
- > Drills Exploration (Cable, Core, Rotary, Churn and similar)
- > Stationary Engineer (Chief)
- > Hydraulic Backhoes (Tractor Mounted) (1/2 yard rated capacity and over)
- > Mechanical Tamping Machines, all types
- > Crusher Operator (Apprentice/Trainee required)
- > Jumbo Form Setter (power driven)
- > Air Tugger
- > Placo Operator
- > Ditch Witch
- > 4, 3, 2, 1 Drum Hoists
- > Construction Material and person Hoist
- > TBM Stationary Engineer (Chief)

COMMERCIAL/INSTITUTIONAL MONETARY PACKAGE BREAKDOWN INSIDE LOWER MAINLAND/FRASER VALLEY

GROUP 7	Apr 30, 2023 EXPIRY	May 28, 2023	Oct 29, 2023	Apr 28, 2024	May 4, 2025
Minimum Straight Time Hourly Wage Rate	35.01	37.17	37.98	39.43	40.93
Vacation and General Holiday Pay (8%)	2.80	2.97	3.04	3.15	3.27
Employer Contributions:					
Union Benefit Plan	2.70	2.75	2.75	2.80	2.85
Union Pension Plan	6.15	6.40	6.40	6.50	6.60
CLR Dues	0.13	0.13	0.13	0.13	0.13
Rehabilitation Fund	0.04	0.04	0.04	0.04	0.04
JAPlan	0.01	0.01	0.01	0.01	0.01
BCBCBTU Fund	0.05	0.05	0.05	0.05	0.05
D&A Policy	0.01	0.01	0.01	0.01	0.01
IUOETA Fund	0.75	0.75	0.80	0.80	0.80
Tool Allowance Fund	0.06	0.06	0.06	0.06	0.06
OE Advancement Fund	0.17	0.17	0.17	0.17	0.17
Total Package	47.88	50.51	51.44	53.15	54.92

- > Tree Farmer and similar type skidders
- > Concrete Paving Machines (Jaeger and Koehring and similar types)
- > Service Truck Operator
- > Cement Hogs
- > Heavy Duty Greaser and Serviceperson
- > Fuller Kenyon
- > Mucking Machines (Eimco over Model 40)
- > Conveyor Belt and Conveyor Type Loaders (Barber Greene, Kolman and similar types)
- > Tire Serviceperson
- > Hydraulic Slip Form Operator
- > Locomotives (Diesel, Gas, Steam, Electric)
- > Crawler Tractors D3 and D4 types
- > Compressors (1000 cubic feet and over)
- > Hydra Hammers
- > Pumps (6" and over)
- > Compactors self propelled (other than on Asphalt Paving) (15 tons and over)
- > Stationary Engineers (Shift)
- > Crusher Topperson
- > Concrete Mixer (1 yard and over)
- > Hydraulic Backhoe (Tractor Mounted) (under ½ yard rating)
- > Screening and Washing Plants (portable types) (Apprentice/Trainee required)
- > Line Concrete Pumps

GROUP 8	Apr 30, 2023 EXPIRY	May 28, 2023	Oct 29, 2023	Apr 28, 2024	May 4, 2025
Minimum Straight Time Hourly Wage Rate	31.09	32.97	33.68	34.95	36.27
Vacation and General Holiday Pay (8%)	2.49	2.64	2.69	2.80	2.90
Employer Contributions:					
Union Benefit Plan	2.70	2.75	2.75	2.80	2.85
Union Pension Plan	6.15	6.40	6.40	6.50	6.60
CLR Dues	0.13	0.13	0.13	0.13	0.13
Rehabilitation Fund	0.04	0.04	0.04	0.04	0.04
JAPlan	0.01	0.01	0.01	0.01	0.01
BCBCBTU Fund	0.05	0.05	0.05	0.05	0.05
D&A Policy	0.01	0.01	0.01	0.01	0.01
IUOETA Fund	0.75	0.75	0.80	0.80	0.80
Tool Allowance Fund	0.06	0.06	0.06	0.06	0.06
OE Advancement Fund	0.17	0.17	0.17	0.17	0.17
Total Package	43.65	45.98	46.79	48.32	49.89

- > Forklifts, Bullmoose, Hysters, similar type equipment
- > Elevator Operator
- > Skid Steer Loaders Bobcat and similar type (under 1 yards)
- > Mechanic Electrician Helper
- > Crawler Tractors D2 types, Oliver, Cletrac, Farm Tractors (26 h.p. and under)
- > Oiler
- > Padperson
- > Fireperson
- > Mechanic's Helper
- > Compressor under 1,000 cubic feet
- > Compactors self propelled (other than on Asphalt Paving) (under 15 tons)
- > Pumps (under 6")
- > Sheep Foot, Wobbly Wheel and similar compactors: Rate to be governed by type of towing equipment
- > Assistant Driller
- > Telehandler

GROUP 1	Apr 30, 2023 EXPIRY	May 28, 2023	Oct 29, 2023	Apr 28, 2024	May 4, 2025
Minimum Straight Time Hourly Wage Rate	36.57	38.83	39.68	41.20	42.77
Vacation and General Holiday Pay (8%)	2.93	3.11	3.17	3.30	3.42
Employer Contributions:					
Union Benefit Plan	2.70	2.75	2.75	2.80	2.85
Union Pension Plan	6.15	6.40	6.40	6.50	6.60
CLR Dues	0.13	0.13	0.13	0.13	0.13
Rehabilitation Fund	0.04	0.04	0.04	0.04	0.04
JAPlan	0.01	0.01	0.01	0.01	0.01
BCBCBTU Fund	0.05	0.05	0.05	0.05	0.05
D&A Policy	0.01	0.01	0.01	0.01	0.01
IUOETA Fund	0.75	0.75	0.80	0.80	0.80
Tool Allowance Fund	0.06	0.06	0.06	0.06	0.06
OE Advancement Fund	0.17	0.17	0.17	0.17	0.17
Total Package	49.57	52.31	53.27	55.07	56.91

- > Track Excavator (7 yards and up to 10 yards)
- > Track Excavator (Long Reach)
- > Shovels, all attachments (10 yards and up to 15 yards) (Apprentice/Trainee required)
- > Operator required to operate with boom length over 130 feet shall have his regular hourly rate increased by twenty-five cents (\$0.25) per hour.
- > Front End Loaders and Scoop Trams, all types (10 yards and up to 15 yards)
- > Heavy Duty Mechanics, Welders, Mechanic Electrician, Bodyperson Painters
- > TBM Operator

GROUP 2	Apr 30, 2023 EXPIRY	May 28, 2023	Oct 29, 2023	Apr 28, 2024	May 4, 2025
Minimum Straight Time Hourly Wage Rate	36.22	38.46	39.30	40.80	42.37
Vacation and General Holiday Pay (8%)	2.90	3.08	3.14	3.26	3.39
Employer Contributions:					
Union Benefit Plan	2.70	2.75	2.75	2.80	2.85
Union Pension Plan	6.15	6.40	6.40	6.50	6.60
CLR Dues	0.13	0.13	0.13	0.13	0.13
Rehabilitation Fund	0.04	0.04	0.04	0.04	0.04
JAPlan	0.01	0.01	0.01	0.01	0.01
BCBCBTU Fund	0.05	0.05	0.05	0.05	0.05
D&A Policy	0.01	0.01	0.01	0.01	0.01
IUOETA Fund	0.75	0.75	0.80	0.80	0.80
Tool Allowance Fund	0.06	0.06	0.06	0.06	0.06
OE Advancement Fund	0.17	0.17	0.17	0.17	0.17
Total Package	49.19	51.91	52.86	54.63	56.48

- > Track Excavator (5 yards and up to 7 yards)
- > Shovels, all attachments (7 yards and up to 10 yards) (Apprentice/Trainee required)
- > Front End Loaders and Scoop Trams, all types (7 yards and up to 10 yards)
- > Aerial Cableways
- > Whirley Type Gantry Cranes
- > Operator required to operate with boom length over 130 ft. shall have his regular hourly rate increased by fifty cents (\$0.50) per hour.
- > Concrete Mixing Batch Plants (up to 250 cubic yards per hour) (Apprentice/Trainee required)
- > TBM Erector Operator
- > TBM Segment Feed and Hoist System Operator

GROUP 3	Apr 30, 2023 EXPIRY	May 28, 2023	Oct 29, 2023	Apr 28, 2024	May 4, 2025
Minimum Straight Time Hourly Wage Rate	35.48	37.67	38.49	39.95	41.48
Vacation and General Holiday Pay (8%)	2.84	3.01	3.08	3.20	3.32
Employer Contributions:					
Union Benefit Plan	2.70	2.75	2.75	2.80	2.85
Union Pension Plan	6.15	6.40	6.40	6.50	6.60
CLR Dues	0.13	0.13	0.13	0.13	0.13
Rehabilitation Fund	0.04	0.04	0.04	0.04	0.04
JAPlan	0.01	0.01	0.01	0.01	0.01
BCBCBTU Fund	0.05	0.05	0.05	0.05	0.05
D&A Policy	0.01	0.01	0.01	0.01	0.01
IUOETA Fund	0.75	0.75	0.80	0.80	0.80
Tool Allowance Fund	0.06	0.06	0.06	0.06	0.06
OE Advancement Fund	0.17	0.17	0.17	0.17	0.17
Total Package	48.39	51.05	51.99	53.72	55.52

- > Track Excavator (3 yards and up to 5 yards)
- > Shovels, all attachments (up to 7 yards) (Apprentice/Trainee required)
- > Drill Doctors and Steel Sharpeners
- > Refrigeration Mechanics
- > Overhead and Front End Loaders, all types (5 yards and up to 7 yards)
- > Scoop Trams and similar equipment (under 7 yards)
- > Crawler Tractor D10
- > Telehandler
- > Crawler Tractors in Tandem (one operator)

GROUP 4	Apr 30, 2023 EXPIRY	May 28, 2023	Oct 29, 2023	Apr 28, 2024	May 4, 2025
Minimum Straight Time Hourly Wage Rate	35.48	37.67	38.49	39.95	41.48
Vacation and General Holiday Pay (8%)	2.84	3.01	3.08	3.20	3.32
Employer Contributions:					
Union Benefit Plan	2.70	2.75	2.75	2.80	2.85
Union Pension Plan	6.15	6.40	6.40	6.50	6.60
CLR Dues	0.13	0.13	0.13	0.13	0.13
Rehabilitation Fund	0.04	0.04	0.04	0.04	0.04
JAPlan	0.01	0.01	0.01	0.01	0.01
BCBCBTU Fund	0.05	0.05	0.05	0.05	0.05
D&A Policy	0.01	0.01	0.01	0.01	0.01
IUOETA Fund	0.75	0.75	0.80	0.80	0.80
Tool Allowance Fund	0.06	0.06	0.06	0.06	0.06
OE Advancement Fund	0.17	0.17	0.17	0.17	0.17
Total Package	48.39	51.05	51.99	53.72	55.52

- > Overhead Cranes
- > Gantry Cranes
- > Travel Lift Drott 1000
- > Tireperson (vulcanizing experience)
- > No Joint Concrete Casting Machines and similar types
- > Mixer Mobiles (Mixer and Hoist Combination)
- > Concrete Pumps with boom attachment (42 metres in length and over)

GROUP 5	Apr 30, 2023 EXPIRY	May 28, 2023	Oct 29, 2023	Apr 28, 2024	May 4, 2025
Minimum Straight Time Hourly Wage Rate	34.91	37.06	37.87	39.31	40.81
Vacation and General Holiday Pay (8%)	2.79	2.96	3.03	3.14	3.26
Employer Contributions:					
Union Benefit Plan	2.70	2.75	2.75	2.80	2.85
Union Pension Plan	6.15	6.40	6.40	6.50	6.60
CLR Dues	0.13	0.13	0.13	0.13	0.13
Rehabilitation Fund	0.04	0.04	0.04	0.04	0.04
JAPlan	0.01	0.01	0.01	0.01	0.01
BCBCBTU Fund	0.05	0.05	0.05	0.05	0.05
D&A Policy	0.01	0.01	0.01	0.01	0.01
IUOETA Fund	0.75	0.75	0.80	0.80	0.80
Tool Allowance Fund	0.06	0.06	0.06	0.06	0.06
OE Advancement Fund	0.17	0.17	0.17	0.17	0.17
Total Package	47.77	50.39	51.32	53.02	54.79

- > Ross Carrier
- > Gradalls
- > Rubber Tire Scrapers, all types and sizes when used in tandem (one operator)
- > Rubber Tired Scrapers, all types (30 yards and over)
- > Track Excavator (under 3 yards)
- > Concrete Hopper Rail Car
- > Mobile Concrete Pump with Boom Attachment (under 42 metres in length)
- > Derricks
- > Overhead and Front End Loaders, all types (up to 5 yards)
- > Rigger (Duties of the rigger are to include rigging, welding, and use of cutting torches, signal person and use of hand tools to unbolt or bolt machinery

GROUP 6	Apr 30, 2023 EXPIRY	May 28, 2023	Oct 29, 2023	Apr 28, 2024	May 4, 2025
Minimum Straight Time Hourly Wage Rate	34.44	36.55	37.35	38.76	40.24
Vacation and General Holiday Pay (8%)	2.76	2.92	2.99	3.10	3.22
Employer Contributions:					
Union Benefit Plan	2.70	2.75	2.75	2.80	2.85
Union Pension Plan	6.15	6.40	6.40	6.50	6.60
CLR Dues	0.13	0.13	0.13	0.13	0.13
Rehabilitation Fund	0.04	0.04	0.04	0.04	0.04
JAPlan	0.01	0.01	0.01	0.01	0.01
BCBCBTU Fund	0.05	0.05	0.05	0.05	0.05
D&A Policy	0.01	0.01	0.01	0.01	0.01
IUOETA Fund	0.75	0.75	0.80	0.80	0.80
Tool Allowance Fund	0.06	0.06	0.06	0.06	0.06
OE Advancement Fund	0.17	0.17	0.17	0.17	0.17
Total Package	47.27	49.84	50.76	52.43	54.18

- > Dozer Compactor
- > Trenching Machines (Apprentice/Trainee required)
- > Rubber Tired Scrapers (under 30 yards)
- > Curbing Machine
- > Concrete Spreaders or Finishing Machine Operators (all types and sizes)
- > Drills Quarry Master, Reich, Bucyrus Erie, Benoto and similar types
- > Screening and Washing Plants (75 yards per hour and over) (Apprentice/Trainee required)
- > Mucking Machines (Conway 101 types)
- > Drills Exploration (Cable, Core, Rotary, Churn and similar)
- > Stationary Engineer (Chief)
- > Hydraulic Backhoes (Tractor Mounted) (1/2 yard rated capacity and over)
- > Mechanical Tamping Machines, all types
- > Crusher Operator (Apprentice/Trainee required)
- > Jumbo Form Setter (power driven)
- > Air Tugger
- > Placo Operator
- > Ditch Witch
- > 4, 3, 2, 1 Drum Hoists
- > Construction Material and person Hoist
- > TBM Stationary Engineer (Chief)

GROUP 7	Apr 30, 2023 EXPIRY	May 28, 2023	Oct 29, 2023	Apr 28, 2024	May 4, 2025
Minimum Straight Time Hourly Wage Rate	34.01	36.09	36.88	38.28	39.73
Vacation and General Holiday Pay (8%)	2.72	2.89	2.95	3.06	3.18
Employer Contributions:					
Union Benefit Plan	2.70	2.75	2.75	2.80	2.85
Union Pension Plan	6.15	6.40	6.40	6.50	6.60
CLR Dues	0.13	0.13	0.13	0.13	0.13
Rehabilitation Fund	0.04	0.04	0.04	0.04	0.04
JAPlan	0.01	0.01	0.01	0.01	0.01
BCBCBTU Fund	0.05	0.05	0.05	0.05	0.05
D&A Policy	0.01	0.01	0.01	0.01	0.01
IUOETA Fund	0.75	0.75	0.80	0.80	0.80
Tool Allowance Fund	0.06	0.06	0.06	0.06	0.06
OE Advancement Fund	0.17	0.17	0.17	0.17	0.17
Total Package	46.80	49.35	50.25	51.91	53.63

- > Tree Farmer and similar type skidders
- > Concrete Paving Machines (Jaeger and Koehring and similar types)
- > Service Truck Operator
- > Cement Hogs
- > Heavy Duty Greaser and Serviceperson
- > Fuller Kenyon
- > Mucking Machines (Eimco over Model 40)
- > Conveyor Belt and Conveyor Type Loaders (Barber Greene, Kolman and similar types)
- > Tire Serviceperson
- > Hydraulic Slip Form Operator
- > Locomotives (Diesel, Gas, Steam, Electric)
- > Crawler Tractors D3 and D4 types
- > Compressors (1000 cubic feet and over)
- > Hydra Hammers
- > Pumps (6" and over)
- > Compactors self propelled (other than on Asphalt Paving) (15 tons and over)
- > Stationary Engineers (Shift)
- > Crusher Topperson
- > Concrete Mixer (1 yard and over)
- > Hydraulic Backhoe (Tractor Mounted) (under ½ yard rating)
- > Screening and Washing Plants (portable types) (Apprentice/Trainee required)
- > Line Concrete Pumps

GROUP 8	Apr 30, 2023 EXPIRY	May 28, 2023	Oct 29, 2023	Apr 28, 2024	May 4, 2025
Minimum Straight Time Hourly Wage Rate	30.09	31.90	32.60	33.82	35.09
Vacation and General Holiday Pay (8%)	2.41	2.55	2.61	2.71	2.81
Employer Contributions:					
Union Benefit Plan	2.70	2.75	2.75	2.80	2.85
Union Pension Plan	6.15	6.40	6.40	6.50	6.60
CLR Dues	0.13	0.13	0.13	0.13	0.13
Rehabilitation Fund	0.04	0.04	0.04	0.04	0.04
JAPlan	0.01	0.01	0.01	0.01	0.01
BCBCBTU Fund	0.05	0.05	0.05	0.05	0.05
D&A Policy	0.01	0.01	0.01	0.01	0.01
IUOETA Fund	0.75	0.75	0.80	0.80	0.80
Tool Allowance Fund	0.06	0.06	0.06	0.06	0.06
OE Advancement Fund	0.17	0.17	0.17	0.17	0.17
Total Package	42.57	44.82	45.63	47.10	48.62

- > Forklifts, Bullmoose, Hysters, similar type equipment
- > Elevator Operator
- > Skid Steer Loaders Bobcat and similar type (under 1 yards)
- > Mechanic Electrician Helper
- > Crawler Tractors D2 types, Oliver, Cletrac, Farm Tractors (26 h.p. and under)
- > Oiler
- > Padperson
- > Fireperson
- > Mechanic's Helper
- > Compressor under 1,000 cubic feet
- > Compactors self propelled (other than on Asphalt Paving) (under 15 tons)
- > Pumps (under 6")
- > Sheep Foot, Wobbly Wheel and similar compactors: Rate to be governed by type of towing equipment
- > Assistant Driller
- > Telehandler

COMMERCIAL/INSTITUTIONAL EMPLOYER CONTRIBUTIONS AND EMPLOYEE DEDUCTIONS	SCHEDULE "C"
PROVINCE WIDE	ALL GROUPS

Schedule "C" shall apply to all commercial/institutional projects province wide.

Employer Contributions	Apr 30, 2023 EXPIRY	May 28, 2023	Oct 29, 2023	Apr 28, 2024	May 4, 2025
Union Benefit Plan	2.70	2.75	2.75	2.80	2.85
* Union Pension Plan	6.15	6.40	6.40	6.50	6.60
CLR Dues	0.13	0.13	0.13	0.13	0.13
Rehabilitation Fund	0.04	0.04	0.04	0.04	0.04
JAPlan ¹	0.01	0.01	0.01	0.01	0.01
BCBCBTU Fund	0.05	0.05	0.05	0.05	0.05
D&A Policy	0.01	0.01	0.01	0.01	0.01
IUOETA Fund	0.75	0.75	0.80	0.80	0.80
Tool Allowance Fund	0.06	0.06	0.06	0.06	0.06
OE Advancement Fund	0.17	0.17	0.17	0.17	0.17
Total Employer Contributions	10.07	10.37	10.42	10.57	10.72
	l				
Employee Deductions	Apr 30, 2023 EXPIRY	May 28, 2023	Oct 29, 2023	Apr 28, 2024	May 4, 2025
	EXPIRY	•	•		•
Working Dues	EXPIRY 0.83	0.86	0.88	0.91	0.95
Working Dues BCBT Fund	0.83 0.10	0.86 0.10	0.88 0.10	0.91 0.10	0.95 0.10
Working Dues BCBT Fund Canadian Building Trades	0.83 0.10 0.01	0.86 0.10 0.01	0.88 0.10 0.01	0.91 0.10 0.01	0.95 0.10 0.01
Working Dues BCBT Fund Canadian Building Trades Coalition of BC Building Trades	0.83 0.10 0.01 0.02	0.86 0.10 0.01 0.00	0.88 0.10 0.01 0.00	0.91 0.10 0.01 0.00	0.95 0.10 0.01 0.00
Working Dues BCBT Fund Canadian Building Trades Coalition of BC Building Trades Rehabilitation Fund	0.83 0.10 0.01 0.02 0.04	0.86 0.10 0.01 0.00 0.04	0.88 0.10 0.01 0.00 0.04	0.91 0.10 0.01 0.00 0.04	0.95 0.10 0.01 0.00 0.04
Working Dues BCBT Fund Canadian Building Trades Coalition of BC Building Trades Rehabilitation Fund Tool Allowance Fund	0.83 0.10 0.01 0.02 0.04 n/a	0.86 0.10 0.01 0.00 0.04 n/a	0.88 0.10 0.01 0.00 0.04 n/a	0.91 0.10 0.01 0.00 0.04 n/a	0.95 0.10 0.01 0.00 0.04 n/a
Working Dues BCBT Fund Canadian Building Trades Coalition of BC Building Trades Rehabilitation Fund Tool Allowance Fund OE Advancement Fund	0.83 0.10 0.01 0.02 0.04 n/a n/a	0.86 0.10 0.01 0.00 0.04 n/a n/a	0.88 0.10 0.01 0.00 0.04 n/a n/a	0.91 0.10 0.01 0.00 0.04 n/a n/a	0.95 0.10 0.01 0.00 0.04 n/a n/a
Working Dues BCBT Fund Canadian Building Trades Coalition of BC Building Trades Rehabilitation Fund Tool Allowance Fund	0.83 0.10 0.01 0.02 0.04 n/a	0.86 0.10 0.01 0.00 0.04 n/a	0.88 0.10 0.01 0.00 0.04 n/a	0.91 0.10 0.01 0.00 0.04 n/a	0.95 0.10 0.01 0.00 0.04 n/a
Working Dues BCBT Fund Canadian Building Trades Coalition of BC Building Trades Rehabilitation Fund Tool Allowance Fund OE Advancement Fund	0.83 0.10 0.01 0.02 0.04 n/a n/a	0.86 0.10 0.01 0.00 0.04 n/a n/a	0.88 0.10 0.01 0.00 0.04 n/a n/a 1.03	0.91 0.10 0.01 0.00 0.04 n/a n/a	0.95 0.10 0.01 0.00 0.04 n/a n/a 1.10

^{*} Employer contributions to the Pension Plan will be pro-rated for Trainees/Apprentices based on the corresponding percentage of their classification.

Schedule B shall apply to all commercial institutional projects Province Wide

	May 1	, 2023 (E)	KPIRY)	M	ay 28, 20	23	0	ct 29, 202	23	Α	pr 28, 202	24	M	lay 4, 202	25
CRANE OPERATORS	Wage Rate	Holiday Pay	Total	Wage Rate	Holiday Pay	Total	Wage Rate	Holiday Pay	Total	Wage Rate	Holiday Pay	Total	Wage Rate	Holiday Pay	Total
Group #1 - Crane C	perator Ra	ates - Conv	entional												
Under 20 Ton	45.64	5.48	51.12	48.43	5.81	54.24	49.47	5.94	55.41	51.32	6.16	57. 4 8	53.25	6.39	59.64
20 - 50 Ton	46.50	5.58	52.08	49.35	5.92	55.27	50.41	6.05	56.46	52.30	6.28	58.58	54.27	6.51	60.78
51-99 Ton	46.98	5.64	52.62	49.86	5.98	55.84	50.93	6.11	57.04	52.84	6.34	59.18	54.83	6.58	61.41
100-149 Ton	47.45	5.69	53.14	50.36	6.04	56. 4 0	51.44	6.17	57.61	53.37	6.40	59.77	55.38	6.65	62.03
150-199 Ton	47.94	5.75	53.69	50.88	6.11	56.99	51.97	6.24	58.21	53.92	6.47	60.39	55.95	6.71	62.66
200-249 Ton	48.43	5.81	54.24	51.41	6.17	57.58	52.51	6.30	58.81	54.49	6.54	61.03	56.55	6.79	63.34
250-299 Ton	48.87	5.86	54.73	51.87	6.22	58.09	52.98	6.36	59.34	54.97	6.60	61.57	57.04	6.84	63.88
300-349 Ton	50.50	6.06	56.56	53.61	6.43	60.04	54.76	6.57	61.33	56.83	6.82	63.65	58.98	7.08	66.06
350-399 Ton	52.13	6.26	58.39	55.35	6.64	61.99	56.54	6.78	63.32	58.68	7.04	65.72	60.90	7.31	68.21
400-449 Ton	53.73	6.45	60.18	57.06	6.85	63.91	58.29	6.99	65.28	60.50	7.26	67.76	62.80	7.54	70.34
450-499 Ton	55.34	6.64	61.98	58.78	7.05	65.83	60.05	7.21	67.26	62.33	7.48	69.81	64.70	7.76	72.46
Group #2 - Crane C	perator Ra	ates - Hydr	aulic												
Under 20 Ton	44.58	5.35	49.93	47.30	5.68	52.98	48.31	5.80	54.11	50.12	6.01	56.13	52.00	6.24	58.24
20 - 50 Ton	45.46	5.46	50.92	48.24	5.79	54.03	49.27	5.91	55.18	51.12	6.13	57.25	53.04	6.36	59.40
51-99 Ton	45.93	5.51	51.44	48.74	5.85	54.59	49.78	5.97	55.75	51.65	6.20	57.85	53.59	6.43	60.02
100-149 Ton	46.42	5.57	51.99	49.26	5.91	55.17	50.31	6.04	56.35	52.20	6.26	58.46	54.16	6.50	60.66
150-199 Ton	46.90	5.63	52.53	49.77	5.97	55.74	50.84	6.10	56.94	52.75	6.33	59.08	54.74	6.57	61.31
200-249 Ton	47.70	5.72	53.42	50.63	6.08	56.71	51.72	6.21	57.93	53.66	6.44	60.10	55.68	6.68	62.36
250-299 Ton	48.50	5.82	54.32	51. 4 8	6.18	57.66	52.58	6.31	58.89	54.56	6.55	61.11	56.62	6.79	63.41
300-349 Ton	50.10	6.01	56.11	53.19	6.38	59.57	54.33	6.52	60.85	56.38	6.77	63.15	58.51	7.02	65.53
350-399 Ton	51.67	6.20	57.87	54.86	6.58	61.44	56.04	6.72	62.76	58.16	6.98	65.14	60.36	7.24	67.60
400-449 Ton	53.27	6.39	59.66	56.57	6.79	63.36	57.79	6.93	64.72	59.98	7.20	67.18	62.26	7.47	69.73
450-499 Ton	54.86	6.58	61.44	58.27	6.99	65.26	59.53	7.14	66.67	61.79	7.41	69.20	64.14	7.70	71.84
Other Classifications	S														
Tower Cranes															
1. Over 10 Ton	45.70	5.48	51.18	48.49	5.82	54.31	49.53	5.94	55. 4 7	51.39	6.17	57.56	53.32	6.40	59.72
2. Under 10 Ton	45.24	5.43	50.67	48.00	5.76	53.76	49.03	5.88	54.91	50.87	6.10	56.97	52.78	6.33	59.11
Kangaroo 1500	45.70	5.48	51.18	48.49	5.82	54.31	49.53	5.94	55. 4 7	51.39	6.17	57.56	53.32	6.40	59.72
Kangaroo 750	45.24	5.43	50.67	48.00	5.76	53.76	49.03	5.88	54.91	50.87	6.10	56.97	52.78	6.33	59.11

- Crane Premium: On all cranes over 499 tons, the hourly rate shall be increased by two cents (\$0.02) for each ton.
 Luffing Tower Crand Over 10 Ton: An Operator required to operate with boom length over 40 metres shall have their regular hourly rate increased by one dollar and twenty-five cents (\$1.25) per hour.



		LNG Project ONLY
Group 1	Apr 28, 2024	Apr 28, 2024
Minimum Straight Time Hourly Wage Rate	46.37	51.93
Vacation and General Holiday Pay (12%)	5.56	6.23
Employer Contributions:		
Union Benefit Plan	2.90	2.90
Union Pension Plan	6.90	6.90
CLR Dues	0.13	0.13
Rehabilitation Fund	0.04	0.04
JA Plan	0.01	0.01
BCBCBTU Fund	0.05	0.05
D&A Policy	0.01	0.01
IUOETA Fund	0.85	0.85
Tool Allowance Fund	0.06	0.06
OE Advancement Fund	0.17	0.17
Total Package	63.05	69.28

- > Track Excavator (7 yards and up to 10 yards)
- > Track Excavator (Long Reach)
- > Shovels, all attachments (10 yards and up to 15 yards) (Apprentice/Trainee required)
- > Operator required to operate with boom length over 130 feet shall have his regular hourly rate increased by twenty-five cents (\$0.25) per hour.
- > Front End Loaders and Scoop Trams, all types (10 yards and up to 15 yards)
- > Heavy Duty Mechanics, Welders, Mechanic Electrician,
- > TBM Operator

	,	LNG Project ONLY
Group 2	Apr 28, 2024	Apr 28, 2024
Minimum Straight Time Hourly Wage Rate	45.88	51.38
Vacation and General Holiday Pay (12%)	5.51	6.17
Employer Contributions:		
Union Benefit Plan	2.90	2.90
Union Pension Plan	6.90	6.90
CLR Dues	0.13	0.13
Rehabilitation Fund	0.04	0.04
JA Plan	0.01	0.01
BCBCBTU Fund	0.05	0.05
D&A Policy	0.01	0.01
IUOETA Fund	0.85	0.85
Tool Allowance Fund	0.06	0.06
OE Advancement Fund	0.17	0.17
Total Package	62.51	68.67

- > Track Excavator (5 yards and up to 7 yards)
- > Shovels, all attachments (7 yards and up to 10 yards) (Apprentice/Trainee required)
- > Front End Loaders and Scoop Trams, all types (7 yards and up to 10 yards)
- > Aerial Cableways
- > Whirley Type Gantry Cranes
- > Operator required to operate with boom length over 130 ft. shall have his regular hourly rate increased by fifty cents (\$0.50) per hour.
- > Concrete Mixing Batch Plants (up to 250 cubic yards per hour) (Apprentice/Trainee required)
- > TBM Erector Operator
- > TBM Segment Feed and Hoist System Operator

		LNG Project ONLY
Group 3	Apr 28, 2024	Apr 28, 2024
Minimum Straight Time Hourly Wage Rate	44.90	50.29
Vacation and General Holiday Pay (12%)	5.39	6.03
Employer Contributions:		
Union Benefit Plan	2.90	2.90
Union Pension Plan	6.90	6.90
CLR Dues	0.13	0.13
Rehabilitation Fund	0.04	0.04
JA Plan	0.01	0.01
BCBCBTU Fund	0.05	0.05
D&A Policy	0.01	0.01
IUOETA Fund	0.85	0.85
Tool Allowance Fund	0.06	0.06
OE Advancement Fund	0.17	0.17
Total Package	61.41	67.44

- > Track Excavator (3 yards and up to 5 yards)
- > Shovels, all attachments (up to 7 yards) (Apprentice/Trainee required)
- > Drill Doctors and Steel Sharpeners
- > Refrigeration Mechanics
- > Overhead and Front End Loaders, all types (5 yards and up to 7 yards)
- > Scoop Trams and similar equipment (under 7 yards)
- > Crawler Tractor D10
- > Telehandler
- > Crawler Tractors in Tandem (one operator)
- > Crawler Tractors (D5, 6, 7, 8 and 9 types)
- > Graders and Motor Patrols
- > HydroVac Operator
- > Mechanical Excavator (Mole)

		LNG Project ONLY
Group 4	Apr 28, 2024	Apr 28, 2024
Minimum Straight Time Hourly Wage Rate	44.56	49.9
Vacation and General Holiday Pay (12%)	5.35	5.99
Employer Contributions:		
Union Benefit Plan	2.90	2.90
Union Pension Plan	6.90	6.90
CLR Dues	0.13	0.13
Rehabilitation Fund	0.04	0.04
JA Plan	0.01	0.01
BCBCBTU Fund	0.05	0.05
D&A Policy	0.01	0.01
IUOETA Fund	0.85	0.85
Tool Allowance Fund	0.06	0.06
OE Advancement Fund	0.17	0.17
Total Package	61.03	67.01

- > Overhead Cranes
- > Gantry Cranes
- > Travel Lift Drott 1000
- > Tireperson (vulcanizing experience)
- > No Joint Concrete Casting Machines and similar types
- > Mixer Mobiles (Mixer and Hoist Combination)
- > Concrete Pumps with boom attachment (42 metres in length and over)

	.	LNG Project ONLY
Group 5	Apr 28, 2024	Apr 28, 2024
Minimum Straight Time Hourly Wage Rate	44.11	49.40
Vacation and General Holiday Pay (12%)	5.29	5.93
Employer Contributions:		
Union Benefit Plan	2.90	2.90
Union Pension Plan	6.90	6.90
CLR Dues	0.13	0.13
Rehabilitation Fund	0.04	0.04
JA Plan	0.01	0.01
BCBCBTU Fund	0.05	0.05
D&A Policy	0.01	0.01
IUOETA Fund	0.85	0.85
Tool Allowance Fund	0.06	0.06
OE Advancement Fund	0.17	0.17
Total Package	60.52	66.45

- > Ross Carrier
- > Gradalls
- > Rubber Tire Scrapers, all types and sizes when used in
- > Rubber Tired Scrapers, all types (30 yards and over)
- > Track Excavator (under 3 yards)
- > Concrete Hopper Rail Car
- > Mobile Concrete Pump with Boom Attachment (under 42
- > Derricks
- > Overhead and Front End Loaders, all types (up to 5 yards)
- > Rigger (Duties of the rigger are to include rigging, welding, and use of cutting torches, signal person and use of hand tools to unbolt or bolt machinery

	_	LNG Project ONLY
Group 6	Apr 28, 2024	Apr 28, 2024
Minimum Straight Time Hourly Wage Rate	43.48	48.7
Vacation and General Holiday Pay (12%)	5.22	5.84
Employer Contributions:		
Union Benefit Plan	2.90	2.90
Union Pension Plan	6.90	6.90
CLR Dues	0.13	0.13
Rehabilitation Fund	0.04	0.04
JA Plan	0.01	0.01
BCBCBTU Fund	0.05	0.05
D&A Policy	0.01	0.01
IUOETA Fund	0.85	0.85
Tool Allowance Fund	0.06	0.06
OE Advancement Fund	0.17	0.17
Total Package	59.82	65.66

- > Dozer Compactor
- > Trenching Machines (Apprentice/Trainee required)
- > Rubber Tired Scrapers (under 30 yards)
- > Curbing Machine
- Concrete Spreaders or Finishing Machine Operators (all types and sizes)
- > Drills Quarry Master, Reich, Bucyrus Erie, Benoto and similar types
- Screening and Washing Plants (75 yards per hour and over)
 (Apprentice/Trainee required)
- > Mucking Machines (Conway 101 types)
- > Drills Exploration (Cable, Core, Rotary, Churn and similar)
- > Stationary Engineer (Chief)
- > Hydraulic Backhoes (Tractor Mounted) (½ yard rated capacity and over)
- > Mechanical Tamping Machines, all types
- > Crusher Operator (Apprentice/Trainee required)
- > Jumbo Form Setter (power driven)
- > Air Tugger
- > Placo Operator
- > Ditch Witch
- > 4, 3, 2, 1 Drum Hoists
- > Construction Material and person Hoist
- > TBM Stationary Engineer (Chief)

		LNG Project ONLY
Group 7	Apr 28, 2024	Apr 28, 2024
Minimum Straight Time Hourly Wage Rate	42.89	48.04
Vacation and General Holiday Pay (12%)	5.15	5.76
Employer Contributions:		
Union Benefit Plan	2.90	2.90
Union Pension Plan	6.90	6.90
CLR Dues	0.13	0.13
Rehabilitation Fund	0.04	0.04
JA Plan	0.01	0.01
BCBCBTU Fund	0.05	0.05
D&A Policy	0.01	0.01
IUOETA Fund	0.85	0.85
Tool Allowance Fund	0.06	0.06
OE Advancement Fund	0.17	0.17
Total Package	59.16	64.92

- > Tree Farmer and similar type skidders
- > Concrete Paving Machines (Jaeger and Koehring and similar types)
- > Service Truck Operator
- > Cement Hogs
- > Heavy Duty Greaser and Serviceperson
- > Fuller Kenyon
- > Mucking Machines (Eimco over Model 40)
- Conveyor Belt and Conveyor Type Loaders (Barber Greene, Kolman and similar types)
- > Tire Serviceperson
- > Hydraulic Slip Form Operator
- > Locomotives (Diesel, Gas, Steam, Electric)
- > Crawler Tractors D3 and D4 types
- > Compressors (1000 cubic feet and over)
- > Hydra Hammers
- > Pumps (6" and over)
- > Compactors self propelled (other than on Asphalt Paving) (15 tons and over)
- > Stationary Engineers (Shift)
- > Crusher Topperson
- > Concrete Mixer (1 yard and over)
- > Hydraulic Backhoe (Tractor Mounted) (under ½ yard rating)
- > Screening and Washing Plants (portable types) (Apprentice/Trainee required)
- > Line Concrete Pumps

the Lower Maintand/Fraser Valley.		LNG Project
		ONLY
Group 8	Apr 28, 2024	Apr 28, 2024
Minimum Straight Time Hourly Wage Rate	37.56	42.07
Vacation and General Holiday Pay (12%)	4.51	5.05
Employer Contributions:		
Union Benefit Plan	2.90	2.90
Union Pension Plan	6.90	6.90
CLR Dues	0.13	0.13
Rehabilitation Fund	0.04	0.04
JA Plan	0.01	0.01
BCBCBTU Fund	0.05	0.05
D&A Policy	0.01	0.01
IUOETA Fund	0.85	0.85
Tool Allowance Fund	0.06	0.06
OE Advancement Fund	0.17	0.17
Total Package	53.19	58.24

- > Forklifts, Bullmoose, Hysters, similar type equipment
- > Elevator Operator
- Skid Steer Loaders Bobcat and similar type (under 1 yards)
- > Mechanic Electrician Helper
- > Crawler Tractors D2 types, Oliver, Cletrac, Farm Tractors (26 h.p. and under)
- > Oiler
- > Padperson
- > Fireperson
- > Mechanic's Helper
- > Compressor under 1,000 cubic feet
- > Compactors self propelled (other than on Asphalt Paving) (under 15 tons)
- > Pumps (under 6")
- Sheep Foot, Wobbly Wheel and similar compactors: Rate to be governed by type of towing equipment
- > Assistant Driller
- > Telehandler

Schedule B shall apply to all industrial projects Province Wide - LNG Canada only

	Oct 29, 2023		Apr 28, 2024			
CRANE OPERATORS	Wage Rate	Holiday Pay	Total	Wage Rate	Holiday Pay	Total
Group #1 - Crane	Operator Rat	es - Convent	ional			
Under 20 Ton	\$55.41	\$6.65	\$62.06	\$51.32	\$6.16	\$57.48
20 - 50 Ton	\$56.46	\$6.78	\$63.24	\$52.30	\$6.28	\$58.58
51-99 Ton	\$57.04	\$6.84	\$63.88	\$52.84	\$6.34	\$59.18
100-149 Ton	\$57.61	\$6.91	\$64.52	\$53.37	\$6.40	\$59.77
150-199 Ton	\$58.21	\$6.99	\$65.20	\$53.92	\$6.47	\$60.39
200-249 Ton	\$58.81	\$7.06	\$65.87	\$54.49	\$6.54	\$61.03
250-299 Ton	\$59.34	\$7.12	\$66.46	\$54.97	\$6.60	\$61.57
300-349 Ton	\$61.33	\$7.36	\$68.69	\$56.83	\$6.82	\$63.65
350-399 Ton	\$63.32	\$7.60	\$70.92	\$58.68	\$7.04	\$65.72
400-449 Ton	\$65.28	\$7.83	\$73.11	\$60.50	\$7.26	\$67.76
450-499 Ton	\$67.26	\$8.07	\$75.33	\$62.33	\$7.48	\$69.81
Group #2 - Crane	Operator Rat	es - Hydrauli	ic			
Under 20 Ton	\$54.11	\$6.49	\$60.60	\$50.12	\$6.01	\$56.13
20 - 50 Ton	\$55.18	\$6.62	\$61.80	\$51.12	\$6.13	\$57.25
51-99 Ton	\$55.75	\$6.69	\$62.44	\$51.65	\$6.20	\$57.85
100-149 Ton	\$56.35	\$6.76	\$63.11	\$52.20	\$6.26	\$58.46
150-199 Ton	\$56.94	\$6.83	\$63.77	\$52.75	\$6.33	\$59.08
200-249 Ton	\$57.93	\$6.95	\$64.88	\$53.66	\$6.44	\$60.10
250-299 Ton	\$58.89	\$7.07	\$65.96	\$54.56	\$6.55	\$61.11
300-349 Ton	\$60.85	\$7.30	\$68.15	\$56.38	\$6.77	\$63.15
350-399 Ton	\$62.76	\$7.53	\$70.29	\$58.16	\$6.98	\$65.14
400-449 Ton	\$64.72	\$7.77	\$72.49	\$59.98	\$7.20	\$67.18
450-499 Ton	\$66.67	\$8.00	\$74.67	\$61.79	\$7.41	\$69.20
Other Classification	ons					
Tower Cranes						
1. Over 10 Ton	\$55.47	\$6.66	\$62.13	\$51.39	\$6.17	\$57.56
2. Under 10 Ton	\$54.91	\$6.59	\$61.50	\$50.87	\$6.10	\$56.97
Kangaroo 1500	\$55.47	\$6.66	\$62.13	\$51.39	\$6.17	\$57.56
Kangaroo 750	\$54.91	\$6.59	\$61.50	\$50.87	\$6.10	\$56.97

- 1. <u>Crane Premium</u>: On all cranes over 499 tons, the hourly rate shall be increased by two cents (\$0.02) for each ton.
- 2. <u>Luffing Tower Crane Over 10 Ton</u>: An Operator required to operate with boom length over 40 metres shall have their regular hourly rate increased by one dollar and twenty-five cents (\$1.25) per hour.

OE 115 - Heavy Construction Industrial Wage Grids - 2024 April

GROUP 1	Apr 30, 2023 EXPIRY	May 28, 2023	Oct 29, 2023	Apr 28, 2024	May 4, 2025
Minimum Straight Time Hourly Wage Rate	41.95	44.49	45.44	47.13	48.89
Vacation and General Holiday Pay (12%)	5.03	5.34	5.45	5.66	5.87
Employer Contributions:					
Union Benefit Plan	2.80	2.85	2.85	2.90	2.95
Union Pension Plan	6.55	6.80	6.80	6.90	7.00
CLR Dues	0.13	0.13	0.13	0.13	0.13
Rehabilitation Fund	0.04	0.04	0.04	0.04	0.04
JA Plan	0.01	0.01	0.01	0.01	0.01
BCBCBTU Fund	0.05	0.05	0.05	0.05	0.05
D&A Policy	0.01	0.01	0.01	0.01	0.01
IUOETA Fund	0.80	0.80	0.85	0.85	0.85
Tool Allowance Fund	0.06	0.06	0.06	0.06	0.06
OE Advancement Fund	0.17	0.17	0.17	0.17	0.17
Total Package	57.60	60.75	61.86	63.91	66.03

- > Track Excavator (7 yards and up to 10 yards)
- > Track Excavator (Long Reach)
- > Shovels, all attachments (10 yards and up to 15 yards) (Apprentice/Trainee required)
- > Operator required to operate with boom length over 130 feet shall have his regular hourly rate increased by twenty-five cents (\$0.25) per hour.
- > Front End Loaders and Scoop Trams, all types (10 yards and up to 15 yards)
- > Heavy Duty Mechanics, Welders, Mechanic Electrician, Bodyperson Painters
- > TBM Operator

GROUP 2	Apr 30, 2023 EXPIRY	May 28, 2023	Oct 29, 2023	Apr 28, 2024	May 4, 2025
Minimum Straight Time Hourly Wage Rate	41.52	44.03	44.97	46.64	48.38
Vacation and General Holiday Pay (12%)	4.98	5.28	5.40	5.60	5.81
Employer Contributions:					
Union Benefit Plan	2.80	2.85	2.85	2.90	2.95
Union Pension Plan	6.55	6.80	6.80	6.90	7.00
CLR Dues	0.13	0.13	0.13	0.13	0.13
Rehabilitation Fund	0.04	0.04	0.04	0.04	0.04
JA Plan	0.01	0.01	0.01	0.01	0.01
BCBCBTU Fund	0.05	0.05	0.05	0.05	0.05
D&A Policy	0.01	0.01	0.01	0.01	0.01
IUOETA Fund	0.80	0.80	0.85	0.85	0.85
Tool Allowance Fund	0.06	0.06	0.06	0.06	0.06
OE Advancement Fund	0.17	0.17	0.17	0.17	0.17
Total Package	57.12	60.23	61.34	63.36	65.46

- > Track Excavator (5 yards and up to 7 yards)
- > Shovels, all attachments (7 yards and up to 10 yards) (Apprentice/Trainee required)
- > Front End Loaders and Scoop Trams, all types (7 yards and up to 10 yards)
- > Aerial Cableways
- > Whirley Type Gantry Cranes
- > Operator required to operate with boom length over 130 ft. shall have his regular hourly rate increased by fifty cents (\$0.50) per hour.
- > Concrete Mixing Batch Plants (up to 250 cubic yards per hour) (Apprentice/Trainee required)
- > TBM Erector Operator
- > TBM Segment Feed and Hoist System Operator

GROUP 3	Apr 30, 2023 EXPIRY	May 28, 2023	Oct 29, 2023	Apr 28, 2024	May 4, 2025
Minimum Straight Time Hourly Wage Rate	40.65	43.11	44.03	45.66	47.36
Vacation and General Holiday Pay (12%)	4.88	5.17	5.28	5.48	5.68
Employer Contributions:					
Union Benefit Plan	2.80	2.85	2.85	2.90	2.95
Union Pension Plan	6.55	6.80	6.80	6.90	7.00
CLR Dues	0.13	0.13	0.13	0.13	0.13
Rehabilitation Fund	0.04	0.04	0.04	0.04	0.04
JA Plan	0.01	0.01	0.01	0.01	0.01
BCBCBTU Fund	0.05	0.05	0.05	0.05	0.05
D&A Policy	0.01	0.01	0.01	0.01	0.01
IUOETA Fund	0.80	0.80	0.85	0.85	0.85
Tool Allowance Fund	0.06	0.06	0.06	0.06	0.06
OE Advancement Fund	0.17	0.17	0.17	0.17	0.17
Total Package	56.15	59.20	60.28	62.26	64.31

- > Track Excavator (3 yards and up to 5 yards)
- > Shovels, all attachments (up to 7 yards) (Apprentice/Trainee required)
- > Drill Doctors and Steel Sharpeners
- > Refrigeration Mechanics
- > Overhead and Front End Loaders, all types (5 yards and up to 7 yards)
- > Scoop Trams and similar equipment (under 7 yards)
- > Crawler Tractor D10
- > Telehandler
- > Crawler Tractors in Tandem (one operator)
- > Crawler Tractors (D5, 6, 7, 8 and 9 types)
- > Graders and Motor Patrols
- > HydroVac Operator
- > Mechanical Excavator (Mole)

GROUP 4	Apr 30, 2023 EXPIRY	May 28, 2023	Oct 29, 2023	Apr 28, 2024	May 4, 2025
Minimum Straight Time Hourly Wage Rate	40.36	42.80	43.71	45.33	47.02
Vacation and General Holiday Pay (12%)	4.84	5.14	5.24	5.44	5.64
Employer Contributions:					
Union Benefit Plan	2.80	2.85	2.85	2.90	2.95
Union Pension Plan	6.55	6.80	6.80	6.90	7.00
CLR Dues	0.13	0.13	0.13	0.13	0.13
Rehabilitation Fund	0.04	0.04	0.04	0.04	0.04
JA Plan	0.01	0.01	0.01	0.01	0.01
BCBCBTU Fund	0.05	0.05	0.05	0.05	0.05
D&A Policy	0.01	0.01	0.01	0.01	0.01
IUOETA Fund	0.80	0.80	0.85	0.85	0.85
Tool Allowance Fund	0.06	0.06	0.06	0.06	0.06
OE Advancement Fund	0.17	0.17	0.17	0.17	0.17
Total Package	55.82	58.86	59.92	61.89	63.93

- > Overhead Cranes
- > Gantry Cranes
- > Travel Lift Drott 1000
- > Tireperson (vulcanizing experience)
- > No Joint Concrete Casting Machines and similar types
- > Mixer Mobiles (Mixer and Hoist Combination)
- > Concrete Pumps with boom attachment (42 metres in length and over)

GROUP 5	Apr 30, 2023 EXPIRY	May 28, 2023	Oct 29, 2023	Apr 28, 2024	May 4, 2025
Minimum Straight Time Hourly Wage Rate	39.96	42.37	43.27	44.88	46.55
Vacation and General Holiday Pay (12%)	4.80	5.08	5.19	5.39	5.59
Employer Contributions:					
Union Benefit Plan	2.80	2.85	2.85	2.90	2.95
Union Pension Plan	6.55	6.80	6.80	6.90	7.00
CLR Dues	0.13	0.13	0.13	0.13	0.13
Rehabilitation Fund	0.04	0.04	0.04	0.04	0.04
JA Plan	0.01	0.01	0.01	0.01	0.01
BCBCBTU Fund	0.05	0.05	0.05	0.05	0.05
D&A Policy	0.01	0.01	0.01	0.01	0.01
IUOETA Fund	0.80	0.80	0.85	0.85	0.85
Tool Allowance Fund	0.06	0.06	0.06	0.06	0.06
OE Advancement Fund	0.17	0.17	0.17	0.17	0.17
Total Package	55.38	58.37	59.43	61.39	63.41

- > Ross Carrier
- > Gradalls
- > Rubber Tire Scrapers, all types and sizes when used in tandem (one operator)
- > Rubber Tired Scrapers, all types (30 yards and over)
- > Track Excavator (under 3 yards)
- > Concrete Hopper Rail Car
- > Mobile Concrete Pump with Boom Attachment (under 42 metres in length)
- > Derricks
- > Overhead and Front End Loaders, all types (up to 5 yards)
- > Rigger (Duties of the rigger are to include rigging, welding, and use of cutting torches, signal person and use of hand tools to unbolt or bolt machinery

	7				
GROUP 6	Apr 30, 2023 EXPIRY	May 28, 2023	Oct 29, 2023	Apr 28, 2024	May 4, 2025
Minimum Straight Time Hourly Wage Rate	39.41	41.79	42.67	44.25	45.89
Vacation and General Holiday Pay (12%)	4.73	5.01	5.12	5.31	5.51
Employer Contributions:					
Union Benefit Plan	2.80	2.85	2.85	2.90	2.95
Union Pension Plan	6.55	6.80	6.80	6.90	7.00
CLR Dues	0.13	0.13	0.13	0.13	0.13
Rehabilitation Fund	0.04	0.04	0.04	0.04	0.04
JA Plan	0.01	0.01	0.01	0.01	0.01
BCBCBTU Fund	0.05	0.05	0.05	0.05	0.05
D&A Policy	0.01	0.01	0.01	0.01	0.01
IUOETA Fund	0.80	0.80	0.85	0.85	0.85
Tool Allowance Fund	0.06	0.06	0.06	0.06	0.06
OE Advancement Fund	0.17	0.17	0.17	0.17	0.17
Total Package	54.76	57.72	58.76	60.68	62.67

- > Dozer Compactor
- > Trenching Machines (Apprentice/Trainee required)
- > Rubber Tired Scrapers (under 30 yards)
- > Curbing Machine
- > Concrete Spreaders or Finishing Machine Operators (all types and sizes)
- > Drills Quarry Master, Reich, Bucyrus Erie, Benoto and similar types
- > Screening and Washing Plants (75 yards per hour and over) (Apprentice/Trainee required)
- > Mucking Machines (Conway 101 types)
- > Drills Exploration (Cable, Core, Rotary, Churn and similar)
- > Stationary Engineer (Chief)
- > Hydraulic Backhoes (Tractor Mounted) (1/2 yard rated capacity and over)
- > Mechanical Tamping Machines, all types
- > Crusher Operator (Apprentice/Trainee required)
- > Jumbo Form Setter (power driven)
- > Air Tugger
- > Placo Operator
- > Ditch Witch
- > 4, 3, 2, 1 Drum Hoists
- > Construction Material and person Hoist
- > TBM Stationary Engineer (Chief)

GROUP 7	Apr 30, 2023 EXPIRY	May 28, 2023	Oct 29, 2023	Apr 28, 2024	May 4, 2025
Minimum Straight Time Hourly Wage Rate	38.89	41.23	42.10	43.66	45.27
Vacation and General Holiday Pay (12%)	4.67	4.95	5.05	5.24	5.43
Employer Contributions:					
Union Benefit Plan	2.80	2.85	2.85	2.90	2.95
Union Pension Plan	6.55	6.80	6.80	6.90	7.00
CLR Dues	0.13	0.13	0.13	0.13	0.13
Rehabilitation Fund	0.04	0.04	0.04	0.04	0.04
JA Plan	0.01	0.01	0.01	0.01	0.01
BCBCBTU Fund	0.05	0.05	0.05	0.05	0.05
D&A Policy	0.01	0.01	0.01	0.01	0.01
IUOETA Fund	0.80	0.80	0.85	0.85	0.85
Tool Allowance Fund	0.06	0.06	0.06	0.06	0.06
OE Advancement Fund	0.17	0.17	0.17	0.17	0.17
Total Package	54.18	57.10	58.12	60.02	61.97

- > Tree Farmer and similar type skidders
- > Concrete Paving Machines (Jaeger and Koehring and similar types)
- > Service Truck Operator
- > Cement Hogs
- > Heavy Duty Greaser and Serviceperson
- > Fuller Kenyon
- > Mucking Machines (Eimco over Model 40)
- Conveyor Belt and Conveyor Type Loaders (Barber Greene, Kolman and similar types)
- > Tire Serviceperson
- > Hydraulic Slip Form Operator
- > Locomotives (Diesel, Gas, Steam, Electric)
- > Crawler Tractors D3 and D4 types
- > Compressors (1000 cubic feet and over)
- > Hydra Hammers
- > Pumps (6" and over)
- > Compactors self propelled (other than on Asphalt Paving) (15 tons and over)
- > Stationary Engineers (Shift)
- > Crusher Topperson
- > Concrete Mixer (1 yard and over)
- > Hydraulic Backhoe (Tractor Mounted) (under ½ yard rating)
- > Screening and Washing Plants (portable types) (Apprentice/Trainee required)
- > Line Concrete Pumps

GROUP 8	Apr 30, 2023 EXPIRY	May 28, 2023	Oct 29, 2023	Apr 28, 2024	May 4, 2025
Minimum Straight Time Hourly Wage Rate	34.20	36.23	36.99	38.34	39.75
Vacation and General Holiday Pay (12%)	4.10	4.35	4.44	4.60	4.77
Employer Contributions:					
Union Benefit Plan	2.80	2.85	2.85	2.90	2.95
Union Pension Plan	6.55	6.80	6.80	6.90	7.00
CLR Dues	0.13	0.13	0.13	0.13	0.13
Rehabilitation Fund	0.04	0.04	0.04	0.04	0.04
JA Plan	0.01	0.01	0.01	0.01	0.01
BCBCBTU Fund	0.05	0.05	0.05	0.05	0.05
D&A Policy	0.01	0.01	0.01	0.01	0.01
IUOETA Fund	0.80	0.80	0.85	0.85	0.85
Tool Allowance Fund	0.06	0.06	0.06	0.06	0.06
OE Advancement Fund	0.17	0.17	0.17	0.17	0.17
Total Package	48.92	51.50	52.40	54.06	55.79

- > Forklifts, Bullmoose, Hysters, similar type equipment
- > Elevator Operator
- > Skid Steer Loaders Bobcat and similar type (under 1 yards)
- > Mechanic Electrician Helper
- > Crawler Tractors D2 types, Oliver, Cletrac, Farm Tractors (26 h.p. and under)
- > Oiler
- > Padperson
- > Fireperson
- > Mechanic's Helper
- > Compressor under 1,000 cubic feet
- > Compactors self propelled (other than on Asphalt Paving) (under 15 tons)
- > Pumps (under 6")
- > Sheep Foot, Wobbly Wheel and similar compactors: Rate to be governed by type of towing equipment
- > Assistant Driller
- > Telehandler

GROUP 1	Apr 30, 2023 EXPIRY	May 28, 2023	Oct 29, 2023	Apr 28, 2024	May 4, 2025
Minimum Straight Time Hourly Wage Rate	41.28	43.78	44.71	46.37	48.10
Vacation and General Holiday Pay (12%)	4.95	5.25	5.37	5.56	5.77
Employer Contributions:					
Union Benefit Plan	2.80	2.85	2.85	2.90	2.95
Union Pension Plan	6.55	6.80	6.80	6.90	7.00
CLR Dues	0.13	0.13	0.13	0.13	0.13
Rehabilitation Fund	0.04	0.04	0.04	0.04	0.04
JA Plan	0.01	0.01	0.01	0.01	0.01
BCBCBTU Fund	0.05	0.05	0.05	0.05	0.05
D&A Policy	0.01	0.01	0.01	0.01	0.01
IUOETA Fund	0.80	0.80	0.85	0.85	0.85
Tool Allowance Fund	0.06	0.06	0.06	0.06	0.06
OE Advancement Fund	0.17	0.17	0.17	0.17	0.17
Total Package	56.85	59.95	61.05	63.05	65.14

- > Track Excavator (7 yards and up to 10 yards)
- > Track Excavator (Long Reach)
- > Shovels, all attachments (10 yards and up to 15 yards) (Apprentice/Trainee required)
- > Operator required to operate with boom length over 130 feet shall have his regular hourly rate increased by twenty-five cents (\$0.25) per hour.
- > Front End Loaders and Scoop Trams, all types (10 yards and up to 15 yards)
- > Heavy Duty Mechanics, Welders, Mechanic Electrician, Bodyperson Painters
- > TBM Operator

GROUP 2	Apr 30, 2023 EXPIRY	May 28, 2023	Oct 29, 2023	Apr 28, 2024	May 4, 2025
Minimum Straight Time Hourly Wage Rate	40.85	43.31	44.23	45.88	47.58
Vacation and General Holiday Pay (12%)	4.90	5.20	5.31	5.51	5.71
Employer Contributions:					
Union Benefit Plan	2.80	2.85	2.85	2.90	2.95
Union Pension Plan	6.55	6.80	6.80	6.90	7.00
CLR Dues	0.13	0.13	0.13	0.13	0.13
Rehabilitation Fund	0.04	0.04	0.04	0.04	0.04
JA Plan	0.01	0.01	0.01	0.01	0.01
BCBCBTU Fund	0.05	0.05	0.05	0.05	0.05
D&A Policy	0.01	0.01	0.01	0.01	0.01
IUOETA Fund	0.80	0.80	0.85	0.85	0.85
Tool Allowance Fund	0.06	0.06	0.06	0.06	0.06
OE Advancement Fund	0.17	0.17	0.17	0.17	0.17
Total Package	56.37	59.43	60.51	62.51	64.56

- > Track Excavator (5 yards and up to 7 yards)
- > Shovels, all attachments (7 yards and up to 10 yards) (Apprentice/Trainee required)
- > Front End Loaders and Scoop Trams, all types (7 yards and up to 10 yards)
- > Aerial Cableways
- > Whirley Type Gantry Cranes
- > Operator required to operate with boom length over 130 ft. shall have his regular hourly rate increased by fifty cents (\$0.50) per hour.
- > Concrete Mixing Batch Plants (up to 250 cubic yards per hour) (Apprentice/Trainee required)
- > TBM Erector Operator
- > TBM Segment Feed and Hoist System Operator

GROUP 3	Apr 30, 2023 EXPIRY	May 28, 2023	Oct 29, 2023	Apr 28, 2024	May 4, 2025
Minimum Straight Time Hourly Wage Rate	39.98	42.39	43.29	44.90	46.57
Vacation and General Holiday Pay (12%)	4.80	5.09	5.20	5.39	5.59
Employer Contributions:					
Union Benefit Plan	2.80	2.85	2.85	2.90	2.95
Union Pension Plan	6.55	6.80	6.80	6.90	7.00
CLR Dues	0.13	0.13	0.13	0.13	0.13
Rehabilitation Fund	0.04	0.04	0.04	0.04	0.04
JA Plan	0.01	0.01	0.01	0.01	0.01
BCBCBTU Fund	0.05	0.05	0.05	0.05	0.05
D&A Policy	0.01	0.01	0.01	0.01	0.01
IUOETA Fund	0.80	0.80	0.85	0.85	0.85
Tool Allowance Fund	0.06	0.06	0.06	0.06	0.06
OE Advancement Fund	0.17	0.17	0.17	0.17	0.17
Total Package	55.40	58.40	59.46	61.41	63.43

- > Track Excavator (3 yards and up to 5 yards)
- > Shovels, all attachments (up to 7 yards) (Apprentice/Trainee required)
- > Drill Doctors and Steel Sharpeners
- > Refrigeration Mechanics
- > Overhead and Front End Loaders, all types (5 yards and up to 7 yards)
- > Scoop Trams and similar equipment (under 7 yards)
- > Crawler Tractor D10
- > Telehandler
- > Crawler Tractors in Tandem (one operator)
- > Crawler Tractors (D5, 6, 7, 8 and 9 types)
- > Graders and Motor Patrols
- > HydroVac Operator
- > Mechanical Excavator (Mole)

GROUP 4	Apr 30, 2023 EXPIRY	May 28, 2023	Oct 29, 2023	Apr 28, 2024	May 4, 2025
Minimum Straight Time Hourly Wage Rate	39.68	42.07	42.97	44.56	46.21
Vacation and General Holiday Pay (12%)	4.76	5.05	5.16	5.35	5.54
Employer Contributions:					
Union Benefit Plan	2.80	2.85	2.85	2.90	2.95
Union Pension Plan	6.55	6.80	6.80	6.90	7.00
CLR Dues	0.13	0.13	0.13	0.13	0.13
Rehabilitation Fund	0.04	0.04	0.04	0.04	0.04
JA Plan	0.01	0.01	0.01	0.01	0.01
BCBCBTU Fund	0.05	0.05	0.05	0.05	0.05
D&A Policy	0.01	0.01	0.01	0.01	0.01
IUOETA Fund	0.80	0.80	0.85	0.85	0.85
Tool Allowance Fund	0.06	0.06	0.06	0.06	0.06
OE Advancement Fund	0.17	0.17	0.17	0.17	0.17
Total Package	55.06	58.04	59.10	61.03	63.02

- > Overhead Cranes
- > Gantry Cranes
- > Travel Lift Drott 1000
- > Tireperson (vulcanizing experience)
- > No Joint Concrete Casting Machines and similar types
- > Mixer Mobiles (Mixer and Hoist Combination)
- > Concrete Pumps with boom attachment (42 metres in length and over)

GROUP 5	Apr 30, 2023 EXPIRY	May 28, 2023	Oct 29, 2023	Apr 28, 2024	May 4, 2025
Minimum Straight Time Hourly Wage Rate	39.29	41.66	42.54	44.11	45.75
Vacation and General Holiday Pay (12%)	4.71	5.00	5.10	5.29	5.49
Employer Contributions:					
Union Benefit Plan	2.80	2.85	2.85	2.90	2.95
Union Pension Plan	6.55	6.80	6.80	6.90	7.00
CLR Dues	0.13	0.13	0.13	0.13	0.13
Rehabilitation Fund	0.04	0.04	0.04	0.04	0.04
JA Plan	0.01	0.01	0.01	0.01	0.01
BCBCBTU Fund	0.05	0.05	0.05	0.05	0.05
D&A Policy	0.01	0.01	0.01	0.01	0.01
IUOETA Fund	0.80	0.80	0.85	0.85	0.85
Tool Allowance Fund	0.06	0.06	0.06	0.06	0.06
OE Advancement Fund	0.17	0.17	0.17	0.17	0.17
Total Package	54.62	57.58	58.61	60.52	62.51

- > Ross Carrier
- > Gradalls
- > Rubber Tire Scrapers, all types and sizes when used in tandem (one operator)
- > Rubber Tired Scrapers, all types (30 yards and over)
- > Track Excavator (under 3 yards)
- > Concrete Hopper Rail Car
- > Mobile Concrete Pump with Boom Attachment (under 42 metres in length)
- > Derricks
- > Overhead and Front End Loaders, all types (up to 5 yards)
- > Rigger (Duties of the rigger are to include rigging, welding, and use of cutting torches, signal person and use of hand tools to unbolt or bolt machinery

GROUP 6	Apr 30, 2023 EXPIRY	May 28, 2023	Oct 29, 2023	Apr 28, 2024	May 4, 2025
Minimum Straight Time Hourly Wage Rate	38.73	41.05	41.93	43.48	45.10
Vacation and General Holiday Pay (12%)	4.65	4.93	5.03	5.22	5.41
Employer Contributions:					
Union Benefit Plan	2.80	2.85	2.85	2.90	2.95
Union Pension Plan	6.55	6.80	6.80	6.90	7.00
CLR Dues	0.13	0.13	0.13	0.13	0.13
Rehabilitation Fund	0.04	0.04	0.04	0.04	0.04
JA Plan	0.01	0.01	0.01	0.01	0.01
BCBCBTU Fund	0.05	0.05	0.05	0.05	0.05
D&A Policy	0.01	0.01	0.01	0.01	0.01
IUOETA Fund	0.80	0.80	0.85	0.85	0.85
Tool Allowance Fund	0.06	0.06	0.06	0.06	0.06
OE Advancement Fund	0.17	0.17	0.17	0.17	0.17
Total Package	54.00	56.90	57.93	59.82	61.78

- > Dozer Compactor
- > Trenching Machines (Apprentice/Trainee required)
- > Rubber Tired Scrapers (under 30 yards)
- > Curbing Machine
- > Concrete Spreaders or Finishing Machine Operators (all types and sizes)
- > Drills Quarry Master, Reich, Bucyrus Erie, Benoto and similar types
- > Screening and Washing Plants (75 yards per hour and over) (Apprentice/Trainee required)
- > Mucking Machines (Conway 101 types)
- > Drills Exploration (Cable, Core, Rotary, Churn and similar)
- > Stationary Engineer (Chief)
- > Hydraulic Backhoes (Tractor Mounted) (1/2 yard rated capacity and over)
- > Mechanical Tamping Machines, all types
- > Crusher Operator (Apprentice/Trainee required)
- > Jumbo Form Setter (power driven)
- > Air Tugger
- > Placo Operator
- > Ditch Witch
- > 4, 3, 2, 1 Drum Hoists
- > Construction Material and person Hoist
- > TBM Stationary Engineer (Chief)

Schedule "A2" shall apply to all industrial projects which are located outside the Lower Mainland/Fraser Valley.

GROUP 7	Apr 30, 2023 EXPIRY	May 28, 2023	Oct 29, 2023	Apr 28, 2024	May 4, 2025
Minimum Straight Time Hourly Wage Rate	38.21	40.50	41.36	42.89	44.48
Vacation and General Holiday Pay (12%)	4.59	4.86	4.96	5.15	5.34
Employer Contributions:					
Union Benefit Plan	2.80	2.85	2.85	2.90	2.95
Union Pension Plan	6.55	6.80	6.80	6.90	7.00
CLR Dues	0.13	0.13	0.13	0.13	0.13
Rehabilitation Fund	0.04	0.04	0.04	0.04	0.04
JA Plan	0.01	0.01	0.01	0.01	0.01
BCBCBTU Fund	0.05	0.05	0.05	0.05	0.05
D&A Policy	0.01	0.01	0.01	0.01	0.01
IUOETA Fund	0.80	0.80	0.85	0.85	0.85
Tool Allowance Fund	0.06	0.06	0.06	0.06	0.06
OE Advancement Fund	0.17	0.17	0.17	0.17	0.17
Total Package	53.42	56.28	57.29	59.16	61.09

- > Tree Farmer and similar type skidders
- > Concrete Paving Machines (Jaeger and Koehring and similar types)
- > Service Truck Operator
- > Cement Hogs
- > Heavy Duty Greaser and Serviceperson
- > Fuller Kenyon
- > Mucking Machines (Eimco over Model 40)
- > Conveyor Belt and Conveyor Type Loaders (Barber Greene, Kolman and similar types)
- > Tire Serviceperson
- > Hydraulic Slip Form Operator
- > Locomotives (Diesel, Gas, Steam, Electric)
- > Crawler Tractors D3 and D4 types
- > Compressors (1000 cubic feet and over)
- > Hydra Hammers
- > Pumps (6" and over)
- > Compactors self propelled (other than on Asphalt Paving) (15 tons and over)
- > Stationary Engineers (Shift)
- > Crusher Topperson
- > Concrete Mixer (1 yard and over)
- > Hydraulic Backhoe (Tractor Mounted) (under ½ yard rating)
- > Screening and Washing Plants (portable types) (Apprentice/Trainee required)
- > Line Concrete Pumps

Schedule "A2" shall apply to all industrial projects which are located outside the Lower Mainland/Fraser Valley.

GROUP 8	Apr 30, 2023 EXPIRY	May 28, 2023	Oct 29, 2023	Apr 28, 2024	May 4, 2025
Minimum Straight Time Hourly Wage Rate	33.52	35.49	36.24	37.56	38.94
Vacation and General Holiday Pay (12%)	4.02	4.26	4.35	4.51	4.67
Employer Contributions:					
Union Benefit Plan	2.80	2.85	2.85	2.90	2.95
Union Pension Plan	6.55	6.80	6.80	6.90	7.00
CLR Dues	0.13	0.13	0.13	0.13	0.13
Rehabilitation Fund	0.04	0.04	0.04	0.04	0.04
JA Plan	0.01	0.01	0.01	0.01	0.01
BCBCBTU Fund	0.05	0.05	0.05	0.05	0.05
D&A Policy	0.01	0.01	0.01	0.01	0.01
IUOETA Fund	0.80	0.80	0.85	0.85	0.85
Tool Allowance Fund	0.06	0.06	0.06	0.06	0.06
OE Advancement Fund	0.17	0.17	0.17	0.17	0.17
Total Package	48.16	50.67	51.56	53.19	54.88

- > Forklifts, Bullmoose, Hysters, similar type equipment
- > Elevator Operator
- > Skid Steer Loaders Bobcat and similar type (under 1 yards)
- > Mechanic Electrician Helper
- > Crawler Tractors D2 types, Oliver, Cletrac, Farm Tractors (26 h.p. and under)
- > Oiler
- > Padperson
- > Fireperson
- > Mechanic's Helper
- > Compressor under 1,000 cubic feet
- > Compactors self propelled (other than on Asphalt Paving) (under 15 tons)
- > Pumps (under 6")
- > Sheep Foot, Wobbly Wheel and similar compactors: Rate to be governed by type of towing equipment
- > Assistant Driller
- > Telehandler

Schedule "C" shall apply to all industrial projects province wide.

* Employer Contributions	Apr 30, 2023 EXPIRY	May 28, 2023	Oct 29, 2023	Apr 28, 2024	May 4, 2025
Union Benefit Plan	2.80	2.85	2.85	2.90	2.95
* Union Pension Plan	6.55	6.80	6.80	6.90	7.00
CLR Dues	0.13	0.13	0.13	0.13	0.13
Rehabilitation Fund	0.04	0.04	0.04	0.04	0.04
JA Plan	0.01	0.01	0.01	0.01	0.01
BCBCBTU Fund	0.05	0.05	0.05	0.05	0.05
D&A Policy	0.01	0.01	0.01	0.01	0.01
, IUOETA Fund	0.80	0.80	0.85	0.85	0.85
Tool Allowance Fund	0.06	0.06	0.06	0.06	0.06
OE Advancement Fund	0.17	0.17	0.17	0.17	0.17
Total Employer Contributions	10.62	10.92	10.97	11.12	11.27
* Employee Deductions	Apr 30, 2023 EXPIRY	May 28, 2023	Oct 29, 2023	Apr 28, 2024	May 4, 2025
	_				
Working Dues	0.83	0.86	0.88	0.91	0.95
BCBT Fund	0.10	0.10	0.10	0.10	0.10
Canadian Building Trades	0.01	0.01	0.01	0.01	0.01
Coalition of BC Building Trades	0.02	0.00	0.00	0.00	0.00
Rehabilitation Fund	0.04	0.04	0.04	0.04	0.04
Tool Allowance Fund	n/a	n/a	n/a	n/a	n/a
OE Advancement Fund	n/a	n/a	n/a	n/a	n/a
Total Employee Deductions	1.00	1.01	1.03	1.06	1.10
Total Employer Hourly Remittances	Apr 30, 2023 EXPIRY	May 28, 2023	Oct 29, 2023	Apr 28, 2024	May 4, 2025
Straight Time Hours	11.62	11.93	12.00	12.18	12.37
1.5X Overtime Hours		15.330	15.400	15.630	15.870
2.0X Overtime Hours	18.17	18.73	18.80	19.08	19.37

^{*} Employer contributions to the Pension Plan are payable on the basis of "hours earned". All other Employer contributions and Employee deductions are payable on the basis of "hours worked".

^{*} Employer contributions to the Pension Plan will be pro-rated for Trainees/Apprentices based on the corresponding percentage of their classification

Schedule B shall apply to all industrial projects Province Wide

	May 1	, 2023 (EX	(PIRY)	М	ay 28, 20	23	0	ct 29, 202	23	Apr 28, 2024 May			lay 4, 202	25	
CRANE OPERATORS	Wage Rate	Holiday Pay	Total	Wage Rate	Holiday Pay	Total	Wage Rate	Holiday Pay	Total	Wage Rate	Holiday Pay	Total	Wage Rate	Holiday Pay	Total
Group #1 - Crane O	perator Ra	ates - Conv	rentional												
Under 20 Ton	45.64	5.48	51.12	48.43	5.81	54.24	49.47	5.94	55.41	51.32	6.16	57.48	53.25	6.39	59.64
20 - 50 Ton	46.50	5.58	52.08	49.35	5.92	55.27	50.41	6.05	56. 4 6	52.30	6.28	58.58	54.27	6.51	60.78
51-99 Ton	46.98	5.64	52.62	49.86	5.98	55.84	50.93	6.11	57.0 4	52.84	6.34	59.18	54.83	6.58	61.41
100-149 Ton	47.45	5.69	53.14	50.36	6.04	56.40	51.44	6.17	57.61	53.37	6.40	59.77	55.38	6.65	62.03
150-199 Ton	47.94	5.75	53.69	50.88	6.11	56.99	51.97	6.24	58.21	53.92	6.47	60.39	55.95	6.71	62.66
200-249 Ton	48.43	5.81	54.24	51.41	6.17	57.58	52.51	6.30	58.81	54.49	6.54	61.03	56.55	6.79	63.34
250-299 Ton	48.87	5.86	54.73	51.87	6.22	58.09	52.98	6.36	59.34	54.97	6.60	61.57	57.04	6.84	63.88
300-349 Ton	50.50	6.06	56.56	53.61	6.43	60.04	54.76	6.57	61.33	56.83	6.82	63.65	58.98	7.08	66.06
350-399 Ton	52.13	6.26	58.39	55.35	6.64	61.99	56.54	6.78	63.32	58.68	7.04	65.72	60.90	7.31	68.21
400-449 Ton	53.73	6.45	60.18	57.06	6.85	63.91	58.29	6.99	65.28	60.50	7.26	67.76	62.80	7.54	70.34
450-499 Ton	55.34	6.64	61.98	58.78	7.05	65.83	60.05	7.21	67.26	62.33	7.48	69.81	64.70	7.76	72.46
Group #2 - Crane O	perator Ra	ates - Hydr	aulic												
Under 20 Ton	44.58	5.35	49.93	47.30	5.68	52.98	48.31	5.80	54.11	50.12	6.01	56.13	52.00	6.24	58.24
20 - 50 Ton	45.46	5.46	50.92	48.24	5.79	54.03	49.27	5.91	55.18	51.12	6.13	57.25	53.04	6.36	59.40
51-99 Ton	45.93	5.51	51.44	48.74	5.85	54.59	49.78	5.97	55.75	51.65	6.20	57.85	53.59	6.43	60.02
100-149 Ton	46.42	5.57	51.99	49.26	5.91	55.17	50.31	6.04	56.35	52.20	6.26	58.46	54.16	6.50	60.66
150-199 Ton	46.90	5.63	52.53	49.77	5.97	55.74	50.84	6.10	56.94	52.75	6.33	59.08	54.74	6.57	61.31
200-249 Ton	47.70	5.72	53.42	50.63	6.08	56.71	51.72	6.21	57.93	53.66	6.44	60.10	55.68	6.68	62.36
250-299 Ton	48.50	5.82	54.32	51.48	6.18	57.66	52.58	6.31	58.89	54.56	6.55	61.11	56.62	6.79	63.41
300-349 Ton	50.10	6.01	56.11	53.19	6.38	59.57	54.33	6.52	60.85	56.38	6.77	63.15	58.51	7.02	65.53
350-399 Ton	51.67	6.20	57.87	54.86	6.58	61.44	56.04	6.72	62.76	58.16	6.98	65.14	60.36	7.24	67.60
400-449 Ton	53.27	6.39	59.66	56.57	6.79	63.36	57.79	6.93	64.72	59.98	7.20	67.18	62.26	7.47	69.73
450-499 Ton	54.86	6.58	61.44	58.27	6.99	65.26	59.53	7.14	66.67	61.79	7.41	69.20	64.14	7.70	71.84
Other Classifications	3														
Tower Cranes															
1. Over 10 Ton	45.70	5.48	51.18	48.49	5.82	54.31	49.53	5.94	55.47	51.39	6.17	57.56	53.32	6.40	59.72
2. Under 10 Ton	45.24	5.43	50.67	48.00	5.76	53.76	49.03	5.88	54.91	50.87	6.10	56.97	52.78	6.33	59.11
Kangaroo 1500	45.70	5.48	51.18	48.49	5.82	54.31	49.53	5.94	55.47	51.39	6.17	57.56	53.32	6.40	59.72
Kangaroo 750	45.24	5.43	50.67	48.00	5.76	53.76	49.03	5.88	54.91	50.87	6.10	56.97	52.78	6.33	59.11

- Crane Premium: On all cranes over 499 tons, the hourly rate shall be increased by two cents (\$0.02) for each ton.
 Luffing Tower Crane Over 10 Ton: An Operator required to operate with boom length over 40 metres shall have their regular hourly rate increased by one dollar and twenty-five cents (\$1.25) per hour.



CRAFT PLASTERERS

MINIMUM STRAIGHT TIME HOURLY WAGE RATES BREAKDOWN OF MONETARY PACKAGE

SCHEDULE "A3.3"

INDUSTRIAL

Schedule "A3.3" shall apply to the LNG Canada Project ONLY

LNG Canada Project ONLY											E	Iffective A	pril 28, 2024
Employee Classifications:	%	Base Rate	VP/SHP 12%	Benefit Plan	RRSP	CAF	Adv. Fund	AWCC	CIRP	JA Plan	всвсвти	D&A Society	Total Monetary Package
Journeyperson													
Crew Leader (CL) Certified (CJP)	115% 100%	\$59.86 \$52.05	\$7.18 \$6.25	\$2.55 \$2.55	\$3.77 \$3.77	\$0.13 \$0.13	\$0.10 \$0.10	\$0.05 \$0.05	\$0.04 \$0.04	\$0.01 \$0.01	\$0.05 \$0.05	\$0.01 \$0.01	\$73.75 \$65.01
Plasterer Apprentice or Uncertific	ed Plaste	erer (UP)											
6th Term or Level 6	95%	\$49.45	\$5.93	\$2.55	\$3.39	\$0.13	\$0.10	\$0.05	\$0.04	\$0.01	\$0.05	\$0.01	\$61.71
5th Term or Level 5 4th Term or Level 4	90% 85%	\$46.85 \$44.24	\$5.62 \$5.31	\$2.55 \$2.55	\$3.39 \$3.39	\$0.13 \$0.13	\$0.10 \$0.10	\$0.05 \$0.05	\$0.04 \$0.04	\$0.01 \$0.01	\$0.05 \$0.05	\$0.01 \$0.01	\$58.80 \$55.88
3rd Term or Level 3	80%	\$41.64	\$5.00	\$2.55	\$3.39	\$0.13	\$0.10	\$0.05	\$0.04	\$0.01	\$0.05	\$0.01	\$52.97
2nd Term or Level 2	75%	\$39.04	\$4.68	\$2.55	\$3.39	\$0.13	\$0.10	\$0.05	\$0.04	\$0.01	\$0.05	\$0.01	\$50.05
1st Term or Level 1	70%	\$36.44	\$4.37	\$2.55	\$3.39	\$0.13	\$0.10	\$0.05	\$0.04	\$0.01	\$0.05	\$0.01	\$47.14
Pre-Apprentice	45%	\$23.42	\$2.81	n/a	n/a	\$0.13	\$0.10	\$0.05	\$0.04	\$0.01	\$0.05	\$0.01	\$26.62

OPCMIA - Craft Plasterers Local 919 Standard - Wage Grids April 28, 2024

CRAFT PLASTERERS

MINIMUM STRAIGHT TIME HOURLY WAGE RATES BREAKDOWN OF MONETARY PACKAGE

SCHEDULE "A1.3"

INDUSTRIAL

Schedule "A1.3" shall apply to all industrial projects located inside the Lower Mainland/Fraser Valley

"Inside" Lower Mainland/Fraser	Valley										E	ffective A	pril 28, 2024
Employee Classifications:	%	Base Rate	VP/SHP 12%	Benefit Plan	RRSP	CAF	Adv. Fund	AWCC	CIRP	JA Plan	BCBCBTU	D&A Society	Total Monetary Package
Journeyperson													
Crew Leader (CL)	115%	\$54.76	\$6.57	\$2.55	\$3.77	\$0.13	\$0.10	\$0.05	\$0.04	\$0.01	\$0.05	\$0.01	\$68.04
Certified (CJP)	100%	\$47.62	\$5.71	\$2.55	\$3.77	\$0.13	\$0.10	\$0.05	\$0.04	\$0.01	\$0.05	\$0.01	\$60.04
Plasterer Apprentice or Uncertif	ied Plasto	erer (UP)											
6th Term or Level 6	95%	\$45.24	\$5.43	\$2.55	\$3.39	\$0.13	\$0.10	\$0.05	\$0.04	\$0.01	\$0.05	\$0.01	\$57.00
5th Term or Level 5	90%	\$42.86	\$5.14	\$2.55	\$3.39	\$0.13	\$0.10	\$0.05	\$0.04	\$0.01	\$0.05	\$0.01	\$54.33
4th Term or Level 4	85%	\$40.48	\$4.86	\$2.55	\$3.39	\$0.13	\$0.10	\$0.05	\$0.04	\$0.01	\$0.05	\$0.01	\$51.67
3rd Term or Level 3	80%	\$38.10	\$4.57	\$2.55	\$3.39	\$0.13	\$0.10	\$0.05	\$0.04	\$0.01	\$0.05	\$0.01	\$49.00
2nd Term or Level 2	75%	\$35.72	\$4.29	\$2.55	\$3.39	\$0.13	\$0.10	\$0.05	\$0.04	\$0.01	\$0.05	\$0.01	\$46.34
1st Term or Level 1	70%	\$33.33	\$4.00	\$2.55	\$3.39	\$0.13	\$0.10	\$0.05	\$0.04	\$0.01	\$0.05	\$0.01	\$43.66
Pre-Apprentice	45%	\$21.43	\$2.57	n/a	n/a	\$0.13	\$0.10	\$0.05	\$0.04	\$0.01	\$0.05	\$0.01	\$24.39

CRAFT PLASTERERS

MINIMUM STRAIGHT TIME HOURLY WAGE RATES BREAKDOWN OF MONETARY PACKAGE

SCHEDULE "A2.3"

INDUSTRIAL

Schedule "A2.3" shall apply to all industrial projects located outside the Lower Mainland/Fraser Valley

"Outside" Lower Mainland/Frase	r Valley											Effective A	pril 28, 2024
Employee Classifications:	%	Base Rate	VP/SHP 12%	Benefit Plan	RRSP	CAF	Adv. Fund	AWCC	CIRP	JA Plan	всвсвти	D&A Society	Total Monetary Package
Journeyperson													
Crew Leader (CL)	115%	\$53.45	\$6.41	\$2.55	\$3.77	\$0.13	\$0.10	\$0.05	\$0.04	\$0.01	\$0.05	\$0.01	\$66.57
Certified (CJP)	100%	\$46.48	\$5.58	\$2.55	\$3.77	\$0.13	\$0.10	\$0.05	\$0.04	\$0.01	\$0.05	\$0.01	\$58.77
Plasterer Apprentice or Uncertifi	ed Plaste	erer (UP)											
6th Term or Level 6	95%	\$44.15	\$5.30	\$2.55	\$3.39	\$0.13	\$0.10	\$0.05	\$0.04	\$0.01	\$0.05	\$0.01	\$55.78
5th Term or Level 5	90%	\$41.83	\$5.02	\$2.55	\$3.39	\$0.13	\$0.10	\$0.05	\$0.04	\$0.01	\$0.05	\$0.01	\$53.18
4th Term or Level 4	85%	\$39.51	\$4.74	\$2.55	\$3.39	\$0.13	\$0.10	\$0.05	\$0.04	\$0.01	\$0.05	\$0.01	\$50.58
3rd Term or Level 3	80%	\$37.18	\$4.46	\$2.55	\$3.39	\$0.13	\$0.10	\$0.05	\$0.04	\$0.01	\$0.05	\$0.01	\$47.97
2nd Term or Level 2	75%	\$34.86	\$4.18	\$2.55	\$3.39	\$0.13	\$0.10	\$0.05	\$0.04	\$0.01	\$0.05	\$0.01	\$45.37
1st Term or Level 1	70%	\$32.53	\$3.90	\$2.55	\$3.39	\$0.13	\$0.10	\$0.05	\$0.04	\$0.01	\$0.05	\$0.01	\$42.76
Pre-Apprentice	45%	\$20.91	\$2.51	n/a	n/a	\$0.13	\$0.10	\$0.05	\$0.04	\$0.01	\$0.05	\$0.01	\$23.81

CRAFT PLASTERERS

SCHEDULE "B1.3"

EMPLOYER CONTRIBUTIONS AND EMPLOYEE DEDUCTIONS

INDUSTRIAL

Schedule "B1.3" shall apply to industrial projects located inside the Lower Mainland/Fraser Valley

"Inside" Lower Mainland/Fraser Va	lley							E	ffective Apı	ril 28, 2024
					Emplo	yee Classifi	cations			
Employer Contributions:		CL	CJP	6	5	4	3	2	1	PA
*Cement Masons' Welfare Trust Fur	ıd	\$2.55	\$2.55	\$2.55	\$2.55	\$2.55	\$2.55	\$2.55	\$2.55	n/a
*Group RRSP		\$3.77	\$3.77	\$3.39	\$3.39	\$3.39	\$3.39	\$3.39	\$3.39	n/a
† Contract Administration Fund		\$0.13	\$0.13	\$0.13	\$0.13	\$0.13	\$0.13	\$0.13	\$0.13	\$0.13
† OPCMIA Plasterers Advancement F	und	\$0.10	\$0.10	\$0.10	\$0.10	\$0.10	\$0.10	\$0.10	\$0.10	\$0.10
† AWCC Promotion Fund		\$0.05	\$0.05	\$0.05	\$0.05	\$0.05	\$0.05	\$0.05	\$0.05	\$0.05
† Rehabilitation Plan		\$0.04	\$0.04	\$0.04	\$0.04	\$0.04	\$0.04	\$0.04	\$0.04	\$0.04
† JA Plan		\$0.01	\$0.01	\$0.01	\$0.01	\$0.01	\$0.01	\$0.01	\$0.01	\$0.01
† BCBCBTU		\$0.05	\$0.05	\$0.05	\$0.05	\$0.05	\$0.05	\$0.05	\$0.05	\$0.05
† D&A Society		\$0.01	\$0.01	\$0.01	\$0.01	\$0.01	\$0.01	\$0.01	\$0.01	\$0.01
Total Employer Contributions		\$6.71	\$6.71	\$6.33	\$6.33	\$6.33	\$6.33	\$6.33	\$6.33	\$0.39
Employee Deductions:		CL	CJP	6	5	4	3	2	1	PA
*Field Dues (Local + International)		\$1.80	\$1.80	\$1.56	\$1.56	\$1.56	\$1.56	\$1.56	\$1.56	\$0.72
*BCYT		\$0.10	\$0.10	\$0.10	\$0.10	\$0.10	\$0.10	\$0.10	\$0.10	\$0.10
*Canadian Building Trades		\$0.01	\$0.01	\$0.01	\$0.01	\$0.01	\$0.01	\$0.01	\$0.01	\$0.01
† Rehabilitation Plan		\$0.04	\$0.04	\$0.04	\$0.04	\$0.04	\$0.04	\$0.04	\$0.04	\$0.04
Total Employee Deductions		\$1.95	\$1.95	\$1.71	\$1.71	\$1.71	\$1.71	\$1.71	\$1.71	\$0.87
Total Hourly Remittance	ST 1.5X OT 2X OT	\$8.66 \$12.775 \$16.89	\$8.66 \$12.775 \$16.89	\$8.04 \$11.845 \$15.65	\$8.04 \$11.845 \$15.65	\$8.04 \$11.845 \$15.65	\$8.04 \$11.845 \$15.65	\$8.04 \$11.845 \$15.65	\$8.04 \$11.845 \$15.65	\$1.26 \$1.675 \$2.09

^{*} Employer contributions and employee deductions which are calculated on the basis of "hours earned".

[†] Employer contritbutions and employee deductions which are calculated on the basis of "hours worked".

CRAFT PLASTERERS

SCHEDULE "B2.3"

EMPLOYER CONTRIBUTIONS AND EMPLOYEE DEDUCTIONS

INDUSTRIAL

Schedule "B2.3" shall apply to industrial projects located outside the Lower Mainland/Fraser Valley

"Outside" Lower Mainland/Fraser Valley Effective April 28, 2024

		Employee Classifications								
Employer Contributions:		CL	CJP	6	5	4	3	2	1	PA
*Cement Masons' Welfare Trust Fund	d	\$2.55	\$2.55	\$2.55	\$2.55	\$2.55	\$2.55	\$2.55	\$2.55	n/a
*Group RRSP		\$3.77	\$3.77	\$3.39	\$3.39	\$3.39	\$3.39	\$3.39	\$3.39	n/a
† Contract Administration Fund		\$0.13	\$0.13	\$0.13	\$0.13	\$0.13	\$0.13	\$0.13	\$0.13	\$0.13
† OPCMIA Plasterers Advancement Fi	und	\$0.10	\$0.10	\$0.10	\$0.10	\$0.10	\$0.10	\$0.10	\$0.10	\$0.10
† AWCC Promotion Fund		\$0.05	\$0.05	\$0.05	\$0.05	\$0.05	\$0.05	\$0.05	\$0.05	\$0.05
† Rehabilitation Plan		\$0.04	\$0.04	\$0.04	\$0.04	\$0.04	\$0.04	\$0.04	\$0.04	\$0.04
† JA Plan		\$0.01	\$0.01	\$0.01	\$0.01	\$0.01	\$0.01	\$0.01	\$0.01	\$0.01
† BCBCBTU		\$0.05	\$0.05	\$0.05	\$0.05	\$0.05	\$0.05	\$0.05	\$0.05	\$0.05
† D&A Society		\$0.01	\$0.01	\$0.01	\$0.01	\$0.01	\$0.01	\$0.01	\$0.01	\$0.01
Total Employer Contributions		\$6.71	\$6.71	\$6.33	\$6.33	\$6.33	\$6.33	\$6.33	\$6.33	\$0.39
Employee Deductions:		CL	CJP	6	5	4	3	2	1	PA
*Field Dues (Local + International)		\$1.77	\$1.77	\$1.53	\$1.53	\$1.53	\$1.53	\$1.53	\$1.53	\$0.72
*BCYT		\$0.10	\$0.10	\$0.10	\$0.10	\$0.10	\$0.10	\$0.10	\$0.10	\$0.10
*Canadian Building Trades		\$0.01	\$0.01	\$0.01	\$0.01	\$0.01	\$0.01	\$0.01	\$0.01	\$0.01
† Rehabilitation Plan		\$0.04	\$0.04	\$0.04	\$0.04	\$0.04	\$0.04	\$0.04	\$0.04	\$0.04
Total Employee Deductions		\$1.92	\$1.92	\$1.68	\$1.68	\$1.68	\$1.68	\$1.68	\$1.68	\$0.87
Total Hourly Remittance	ST 1.5X OT 2X OT	\$8.63 \$12.730 \$16.83	\$8.63 \$12.730 \$16.83	\$8.01 \$11.800 \$15.59	\$8.01 \$11.800 \$15.59	\$8.01 \$11.800 \$15.59	\$8.01 \$11.800 \$15.59	\$8.01 \$11.800 \$15.59	\$8.01 \$11.800 \$15.59	\$1.26 \$1.675 \$2.09

^{*} Employer contributions and employee deductions which are calculated on the basis of "hours earned".

[†] Employer contritbutions and employee deductions which are calculated on the basis of "hours worked".

OPCMIA - Craft Plasterers Local 919 Standard CI - Wage Grids April 28, 2024

CRAFT PLASTERERS

SCHEDULE "A1.3"

MINIMUM STRAIGHT TIME HOURLY WAGE RATES BREAKDOWN OF MONETARY PACKAGE

COMMERCIAL/INSTITUTIONAL

Schedule "A1.3" shall apply to all commercial/institutional projects located inside the Lower Mainland/Fraser Valley

"Inside" Lower Mainland/Fraser Valley Effective April 28, 2024													pril 28, 2024
Employee Classifications:	%	Base Rate	VP/SHP 8%	Benefit Plan	RRSP	CAF	Adv. Fund	AWCC	CIRP	JA Plan	всвсвти	D&A Society	Total Monetary Pacakage
Journeyperson													
Crew Leader (CL)	115%	\$46.56	\$3.72	\$2.55	\$3.00	\$0.13	\$0.10	\$0.05	\$0.04	\$0.01	\$0.05	\$0.01	\$56.22
Certified (CJP)	100%	\$40.49	\$3.24	\$2.55	\$3.00	\$0.13	\$0.10	\$0.05	\$0.04	\$0.01	\$0.05	\$0.01	\$49.67
Plasterer Apprentice or Uncertific	ed Plaste	erer (UP)											
6th Term or Level 6	95%	\$38.46	\$3.08	\$2.55	\$2.10	\$0.13	\$0.10	\$0.05	\$0.04	\$0.01	\$0.05	\$0.01	\$46.58
5th Term or Level 5	90%	\$36.44	\$2.92	\$2.55	\$2.10	\$0.13	\$0.10	\$0.05	\$0.04	\$0.01	\$0.05	\$0.01	\$44.40
4th Term or Level 4	85%	\$34.41	\$2.75	\$2.55	\$2.10	\$0.13	\$0.10	\$0.05	\$0.04	\$0.01	\$0.05	\$0.01	\$42.20
3rd Term or Level 3	80%	\$32.39	\$2.59	\$2.55	\$2.10	\$0.13	\$0.10	\$0.05	\$0.04	\$0.01	\$0.05	\$0.01	\$40.02
2nd Term or Level 2	75%	\$30.36	\$2.43	\$2.55	\$2.10	\$0.13	\$0.10	\$0.05	\$0.04	\$0.01	\$0.05	\$0.01	\$37.83
1st Term or Level 1	70%	\$28.34	\$2.27	\$2.55	\$2.10	\$0.13	\$0.10	\$0.05	\$0.04	\$0.01	\$0.05	\$0.01	\$35.65
Pre-Apprentice	45%	\$18.22	\$1.46	n/a	n/a	\$0.13	\$0.10	\$0.05	\$0.04	\$0.01	\$0.05	\$0.01	\$20.07

Craft Plasterers Local 919	Standard C/I Agree	ement
----------------------------	--------------------	-------

May 1, 2023 to April 30, 2026

CRAFT PLASTERERS

MINIMUM STRAIGHT TIME HOURLY WAGE RATES BREAKDOWN OF MONETARY PACKAGE

SCHEDULE "A2.3"

COMMERCIAL/INSTITUTIONAL

Schedule "A2.3" shall apply to all commercial/institutional projects located outside the Lower Mainland/Fraser Valley

"Outside" Lower Mainland/Fras	er Valley										E	ffective A	pril 28, 2024
Employee Classifications:	%	Base Rate	VP/SHP 8%	Benefit Plan	RRSP	CAF	Adv. Fund	AWCC	CIRP	JA Plan	BCBCBTU	D&A Society	Total Monetary Pacakage
Journeyperson													
Crew Leader (CL)	115%	\$45.25	\$3.62	\$2.55	\$3.00	\$0.13	\$0.10	\$0.05	\$0.04	\$0.01	\$0.05	\$0.01	\$54.81
Certified (CJP)	100%	\$39.35	\$3.15	\$2.55	\$3.00	\$0.13	\$0.10	\$0.05	\$0.04	\$0.01	\$0.05	\$0.01	\$48.44
Plasterer Apprentice or Uncertif	fied Plaste	rer (UP)											
6th Term or Level 6	95%	\$37.38	\$2.99	\$2.55	\$2.10	\$0.13	\$0.10	\$0.05	\$0.04	\$0.01	\$0.05	\$0.01	\$45.41
5th Term or Level 5	90%	\$35.41	\$2.83	\$2.55	\$2.10	\$0.13	\$0.10	\$0.05	\$0.04	\$0.01	\$0.05	\$0.01	\$43.28
4th Term or Level 4	85%	\$33.45	\$2.68	\$2.55	\$2.10	\$0.13	\$0.10	\$0.05	\$0.04	\$0.01	\$0.05	\$0.01	\$41.17
3rd Term or Level 3	80%	\$31.48	\$2.52	\$2.55	\$2.10	\$0.13	\$0.10	\$0.05	\$0.04	\$0.01	\$0.05	\$0.01	\$39.04
2nd Term or Level 2	75%	\$29.51	\$2.36	\$2.55	\$2.10	\$0.13	\$0.10	\$0.05	\$0.04	\$0.01	\$0.05	\$0.01	\$36.91
1st Term or Level 1	70%	\$27.54	\$2.20	\$2.55	\$2.10	\$0.13	\$0.10	\$0.05	\$0.04	\$0.01	\$0.05	\$0.01	\$34.78
Pre-Apprentice	45%	\$17.71	\$1.42	n/a	n/a	\$0.13	\$0.10	\$0.05	\$0.04	\$0.01	\$0.05	\$0.01	\$19.52

May 1, 2023 to April 30, 2026

CRAFT PLASTERERS
EMPLOYER CONTRIBUTIONS AND EMPLOYEE DEDUCTIONS

SCHEDULE "B1.3" COMMERCIAL/INSTITUTIONAL

Schedule "B1.3" shall apply to commercial/institutional projects located inside the Lower Mainland/Fraser Valley

"Inside" Lower Mainland/Fraser Valley							E	ffective Ap	ril 28, 2024
				Emplo	yee Classifi	cations			
Employer Contributions:	CL	CJP	6	5	4	3	2	1	PA
Cement Masons' Welfare Trust Fund	\$2.55	\$2.55	\$2.55	\$2.55	\$2.55	\$2.55	\$2.55	\$2.55	n/a
Group RRSP	\$3.00	\$3.00	\$2.10	\$2.10	\$2.10	\$2.10	\$2.10	\$2.10	n/a
Contract Administration Fund	\$0.13	\$0.13	\$0.13	\$0.13	\$0.13	\$0.13	\$0.13	\$0.13	\$0.13
OPCMIA Plasterers Advancement Fund	\$0.10	\$0.10	\$0.10	\$0.10	\$0.10	\$0.10	\$0.10	\$0.10	\$0.10
AWCC Promotion Fund	\$0.05	\$0.05	\$0.05	\$0.05	\$0.05	\$0.05	\$0.05	\$0.05	\$0.05
Rehabilitation Plan	\$0.04	\$0.04	\$0.04	\$0.04	\$0.04	\$0.04	\$0.04	\$0.04	\$0.04
JA Plan	\$0.01	\$0.01	\$0.01	\$0.01	\$0.01	\$0.01	\$0.01	\$0.01	\$0.01
BCBCBTU	\$0.05	\$0.05	\$0.05	\$0.05	\$0.05	\$0.05	\$0.05	\$0.05	\$0.05
D&A Society	\$0.01	\$0.01	\$0.01	\$0.01	\$0.01	\$0.01	\$0.01	\$0.01	\$0.01
* Total Employer Contributions	\$5.94	\$5.94	\$5.04	\$5.04	\$5.04	\$5.04	\$5.04	\$5.04	\$0.39
Employee Deductions:	CL	CJP	6	5	4	3	2	1	PA
Field Dues (Local + International)	\$1.50	\$1.50	\$1.26	\$1.26	\$1.26	\$1.26	\$1.26	\$1.26	\$0.60
BCYT	\$0.10	\$0.10	\$0.10	\$0.10	\$0.10	\$0.10	\$0.10	\$0.10	\$0.10
Canadian Building Trades	\$0.01	\$0.01	\$0.01	\$0.01	\$0.01	\$0.01	\$0.01	\$0.01	\$0.01
Rehabilitation Plan	\$0.04	\$0.04	\$0.04	\$0.04	\$0.04	\$0.04	\$0.04	\$0.04	\$0.04
* Total Employee Deductions	\$1.65	\$1.65	\$1.41	\$1.41	\$1.41	\$1.41	\$1.41	\$1.41	\$0.75
* Total Hourly Remittance	\$7.59	\$7.59	\$6.45	\$6.45	\$6.45	\$6.45	\$6.45	\$6.45	\$1.14

^{*} All Employer contributions and employee deductions shall be calculated on the basis of "hours worked".

CRAFT PLASTERERS
EMPLOYER CONTRIBUTIONS AND EMPLOYEE DEDUCTIONS

SCHEDULE "B2.3" COMMERCIAL/INSTITUTIONAL

Schedule "B2.3" shall apply to commercial/institutional projects located outside the Lower Mainland/Fraser Valley

"Outside" Lower Mainland/Fraser Valley

Effective April 28, 2024

				Employ	yee Classific	cations			
Employer Contributions:	CL	CJP	6	5	4	3	2	1	PA
Cement Masons' Welfare Trust Fund	\$2.55	\$2.55	\$2.55	\$2.55	\$2.55	\$2.55	\$2.55	\$2.55	n/a
Group RRSP	\$3.00	\$3.00	\$2.10	\$2.10	\$2.10	\$2.10	\$2.10	\$2.10	n/a
Contract Administration Fund	\$0.13	\$0.13	\$0.13	\$0.13	\$0.13	\$0.13	\$0.13	\$0.13	\$0.13
OPCMIA Plasterers Advancement Fund	\$0.10	\$0.10	\$0.10	\$0.10	\$0.10	\$0.10	\$0.10	\$0.10	\$0.10
AWCC Promotion Fund	\$0.05	\$0.05	\$0.05	\$0.05	\$0.05	\$0.05	\$0.05	\$0.05	\$0.05
Rehabilitation Plan	\$0.04	\$0.04	\$0.04	\$0.04	\$0.04	\$0.04	\$0.04	\$0.04	\$0.04
JA Plan	\$0.01	\$0.01	\$0.01	\$0.01	\$0.01	\$0.01	\$0.01	\$0.01	\$0.01
BCBCBTU	\$0.05	\$0.05	\$0.05	\$0.05	\$0.05	\$0.05	\$0.05	\$0.05	\$0.05
D&A Society	\$0.01	\$0.01	\$0.01	\$0.01	\$0.01	\$0.01	\$0.01	\$0.01	\$0.01
* Total Employer Contributions	\$5.94	\$5.94	\$5.04	\$5.04	\$5.04	\$5.04	\$5.04	\$5.04	\$0.39
Employee Deductions:	CL	CJP	6	5	4	3	2	1	PA
Field Dues (Local + International)	\$1.44	\$1.44	\$1.23	\$1.23	\$1.23	\$1.23	\$1.23	\$1.23	\$0.60
BCYT	\$0.10	\$0.10	\$0.10	\$0.10	\$0.10	\$0.10	\$0.10	\$0.10	\$0.10
Canadian Building Trades	\$0.01	\$0.01	\$0.01	\$0.01	\$0.01	\$0.01	\$0.01	\$0.01	\$0.01
Rehabilitation Plan	\$0.04	\$0.04	\$0.04	\$0.04	\$0.04	\$0.04	\$0.04	\$0.04	\$0.04
* Total Employee Deductions	\$1.59	\$1.59	\$1.38	\$1.38	\$1.38	\$1.38	\$1.38	\$1.38	\$0.75
* Total Hourly Remittance	\$7.53	\$7.53	\$6.42	\$6.42	\$6.42	\$6.42	\$6.42	\$6.42	\$1.14

^{*} All Employer contributions and employee deductions shall be calculated on the basis of "hours worked".



SCHEDULE "A1.3"

MINIMUM STRAIGHT TIME HOURLY WAGE RATES AND BREAKDOWN OF MONETARY PACKAGE COMMERCIAL/INSTITUTIONAL - NEW CONSTRUCTION (EXCLUDING NORTHERN BC)

Schedule "A1.3" shall apply to all commercial and institutional new construction projects, except those located in Northern BC.

New Construction Projects - Excluding Northern BC

Effective April 28, 2024

							Emplo	oyer Contrib	outions				
Employee Classifications:	%	Base Rate	VP/SHP 10%	Benefit Plan	Pension Plan	JTS	CAF	MPDA	CIRP	JA Plan	BCBCBTU	D&A Policy	Total Package
"A" Foreperson	112%	41.89	4.19	2.02	3.25	1.085	0.13	0.10	0.04	0.01	0.05	0.01	52.775
"B" Foreperson	\$2.00	39.40	3.94	2.02	3.25	1.085	0.13	0.10	0.04	0.01	0.05	0.01	50.035
Certified (CJP)	100%	37.40	3.74	2.02	3.25	1.085	0.13	0.10	0.04	0.01	0.05	0.01	47.835
7 th Term Apprentice	85%	31.79	3.18	2.02	n/a	1.085	0.13	0.10	0.04	0.01	0.05	0.01	38.415
6 th Term Apprentice	80%	29.92	2.99	2.02	n/a	1.085	0.13	0.10	0.04	0.01	0.05	0.01	36.355
5 th Term Apprentice	75%	28.05	2.81	2.02	n/a	1.085	0.13	0.10	0.04	0.01	0.05	0.01	34.305
4 th Term Apprentice	70%	26.18	2.62	2.02	n/a	1.085	0.13	0.10	0.04	0.01	0.05	0.01	32.245
3 rd Term Apprentice	65%	24.31	2.43	2.02	n/a	1.085	0.13	0.10	0.04	0.01	0.05	0.01	30.185
2 nd Term Apprentice	60%	22.44	2.24	2.02	n/a	1.085	0.13	0.10	0.04	0.01	0.05	0.01	28.125
1 st Term Apprentice	55%	20.57	2.06	2.02	n/a	1.085	0.13	0.10	0.04	0.01	0.05	0.01	26.075
Uncertified Painter Level 7	85%	31.79	3.18	2.02	n/a	0.050	0.13	0.10	0.04	0.01	0.05	0.01	37.380
Uncertified Painter Level 6	80%	29.92	2.99	2.02	n/a	0.050	0.13	0.10	0.04	0.01	0.05	0.01	35.320
Uncertified Painter Level 5	75%	28.05	2.81	2.02	n/a	0.050	0.13	0.10	0.04	0.01	0.05	0.01	33.270
Uncertified Painter Level 4	70%	26.18	2.62	2.02	n/a	0.050	0.13	0.10	0.04	0.01	0.05	0.01	31.210
Uncertified Painter Level 3	65%	24.31	2.43	2.02	n/a	0.050	0.13	0.10	0.04	0.01	0.05	0.01	29.150
Uncertified Painter Level 2	60%	22.44	2.24	2.02	n/a	0.050	0.13	0.10	0.04	0.01	0.05	0.01	27.090
Uncertified Painter Level 1	55%	20.57	2.06	2.02	n/a	0.050	0.13	0.10	0.04	0.01	0.05	0.01	25.040
Pre-Apprentice ¹	45%	17.40	1.22	0.54	n/a	n/a	0.13	0.10	0.04	0.01	0.05	0.01	19.500

^{1.}Pre-Apprentice Rate is greater of 45% or the BC Minimum Wage. Pre-Apprentices Vac/HP = 7%

Effective April 28, 2024

SCHEDULE "A2.3"

MINIMUM STRAIGHT TIME HOURLY WAGE RATES AND BREAKDOWN OF MONETARY PACKAGE COMMERCIAL/INSTITUTIONAL - NEW CONSTRUCTION (NORTHERN BC)

Schedule "A2.3" shall apply to all commercial and institutional new construction projects located in Northern BC.

New Construction Projects - Northern BC

							Emplo	oyer Contrib	outions				
Employee Classifications:	%	Base Rate	VP/SHP 10%	Benefit Plan	Pension Plan	JTS	CAF	MPDA	CIRP	JA Plan	всвсвти	D&A Policy	Total Package
"A" Foreperson	112%	42.65	4.27	2.02	3.25	1.085	0.13	0.10	0.04	0.01	0.05	0.01	53.615
"B" Foreperson	\$2.00	40.08	4.01	2.02	3.25	1.085	0.13	0.10	0.04	0.01	0.05	0.01	50.785
Certified (CJP)	100%	38.08	3.81	2.02	3.25	1.085	0.13	0.10	0.04	0.01	0.05	0.01	48.585
7 th Term Apprentice	85%	32.37	3.24	2.02	n/a	1.085	0.13	0.10	0.04	0.01	0.05	0.01	39.055
6 th Term Apprentice	80%	30.46	3.05	2.02	n/a	1.085	0.13	0.10	0.04	0.01	0.05	0.01	36.955
5 th Term Apprentice	75%	28.56	2.86	2.02	n/a	1.085	0.13	0.10	0.04	0.01	0.05	0.01	34.865
4 th Term Apprentice	70%	26.66	2.67	2.02	n/a	1.085	0.13	0.10	0.04	0.01	0.05	0.01	32.775
3 rd Term Apprentice	65%	24.75	2.48	2.02	n/a	1.085	0.13	0.10	0.04	0.01	0.05	0.01	30.675
2 nd Term Apprentice	60%	22.85	2.29	2.02	n/a	1.085	0.13	0.10	0.04	0.01	0.05	0.01	28.585
1 st Term Apprentice	55%	20.94	2.09	2.02	n/a	1.085	0.13	0.10	0.04	0.01	0.05	0.01	26.475
Uncertified Painter Level 7	85%	32.37	3.24	2.02	n/a	0.050	0.13	0.10	0.04	0.01	0.05	0.01	38.020
Uncertified Painter Level 6	80%	30.46	3.05	2.02	n/a	0.050	0.13	0.10	0.04	0.01	0.05	0.01	35.920
Uncertified Painter Level 5	75%	28.56	2.86	2.02	n/a	0.050	0.13	0.10	0.04	0.01	0.05	0.01	33.830
Uncertified Painter Level 4	70%	26.66	2.67	2.02	n/a	0.050	0.13	0.10	0.04	0.01	0.05	0.01	31.740
Uncertified Painter Level 3	65%	24.75	2.48	2.02	n/a	0.050	0.13	0.10	0.04	0.01	0.05	0.01	29.640
Uncertified Painter Level 2	60%	22.85	2.29	2.02	n/a	0.050	0.13	0.10	0.04	0.01	0.05	0.01	27.550
Uncertified Painter Level 1	55%	20.94	2.09	2.02	n/a	0.050	0.13	0.10	0.04	0.01	0.05	0.01	25.440
Pre-Apprentice ¹	45%	17.40	1.22	0.54	n/a	n/a	0.13	0.10	0.04	0.01	0.05	0.01	19.500

^{1.}Pre-Apprentice Rate is greater of 45% or the BC Minimum Wage.

SCHEDULE "B1.3"

MINIMUM STRAIGHT TIME HOURLY WAGE RATES AND BREAKDOWN OF MONETARY PACKAGE COMMERCIAL/INSTITUTIONAL - REPAINT CONSTRUCTION (EXCLUDING NORTHERN BC)

Schedule "B1.3" shall apply to all commercial and institutional repaint construction projects, except those located in Northern BC.

Repaint Construction Projects - Excluding Northern BC

Effective April 28, 2024

							Emplo	yer Contrib	utions				
Employee Classifications:	%	Base Rate	VP/SHP 10%	Benefit Plan	Pension Plan	JTS	CAF	MPDA	CIRP	JA Plan	BCBCBTU	D&A Policy	Total Package
"A" Foreperson	112%	39.38	3 64	2.02	3.25	1 .085	0.13	0.10	0.04	0.01	0.05	0.01	50.015
"B" Foreperson	2.50	7.16	3 72	KΦ	3. 5	.035	0.13	(AI	<u>'</u>	0.01	0.05	0.01	47.575
Certified (CJP)	100%	35.16	3.52	2.02	3.25	1.085	0.13	0.10	0.04	0.01	0.05	0.01	45.375
7 th Term Apprentice	85%	29.89	2.99	2.02	n/a	1.085	0.13	0.10	0.04	0.01	0.05	0.01	36.325
6 th Term Apprentice	B0(**	7 .2	1 281	le c	n/a	1 08 1	0 13) Fr	04	~ : +	0.05	0.01	34.385
5 th Term Apprentice		€ .50	2.54		n/a	2.085	0.13	0 10	0.04	L o.da	0.05	0.01	32.455
4 th Term Apprentice	70%	24.61	2.46	2.02	n/a	1.085	0.13	0.10	0.04	0.01	0.05	0.01	30.515
3 rd Term Apprentice	(5%)	22 85	2.2	2. 2	¶a	1.085	.1	0.10	0.04	0.01	0.05	0.01	28.585
2 nd Term Apprentice	9%	2110	— 2.11	2./2	1 /3	1.089) l.4 (0.04	0.01	0.05	0.01	26.655
1 st Term Apprentice	55%	19.34	1.93	2.02	n/a	1.085	0.13	0.10	0.04	0.01	0.05	0.01	24.715
Uncertified Painter Level 7	85%	29.89	2 .99	2.02	n/a	0.050	0.13	0.10	0.04	0.01	0.05	0.01	35.290
Uncertified Painter Level 6	80%	28.13	$\Delta s \sigma$				0.13	0.10	0.04	0.01	0.05	0.01	33.350
Uncertified Painter Level 5	75%	26.37	2.6	2.02	n/a	0.050	0.13	0.10	0.04	0.01	0.05	0.01	31.420
Uncertified Painter Level 4	70%	24.61	2.46	2.02	n/a	0.050	0.13	0.10	0.04	0.01	0.05	0.01	29.480
Uncertified Painter Level 3	65%	22.85	2.29	2.02	n/a	0.050	0.13	0.10	0.04	0.01	0.05	0.01	27.550
Uncertified Painter Level 2	60%	21.10	2.11	2.02	n/a	0.050	0.13	0.10	0.04	0.01	0.05	0.01	25.620
Uncertified Painter Level 1	55%	19.34	1.93	2.02	n/a	0.050	0.13	0.10	0.04	0.01	0.05	0.01	23.680
Pre-Apprentice ¹	45%	17.40	1.22	0.54	n/a	n/a	0.13	0.10	0.04	0.01	0.05	0.01	19.500

^{1.}Pre-Apprentice Rate is greater of 45% or the BC Minimum Wage.

SCHEDULE "B2.3"

MINIMUM STRAIGHT TIME HOURLY WAGE RATES AND BREAKDOWN OF MONETARY PACKAGE COMMERCIAL/INSTITUTIONAL - REPAINT CONSTRUCTION (NORTHERN BC)

Schedule "B2.3" shall apply to all commercial and institutional repaint construction projects located in Northern BC.

Repaint Construction Projects - Northern BC	Effective April 28, 2024
---	--------------------------

							Empl	oyer Contril	butions				
Employee Classifications:	%	Base Rate	VP/SHP 10%	Benefit Plan	Pension Plan	JTS	CAF	MPDA	CIRP	JA Plan	ВСВСВТИ	D&A Policy	Total Package
"A" Foreperson	112%	40.13	4.04	2.02	3.25	1_085	0.13	0.10	0.04	0.01	0.05	0.01	50.835
"B" Foreperson	\$	23 .83	3. 8	1 07	3.2	1 085	0.13	0.10		0.01	0.05	0.01	48.305
Certified (CJP)	100%	35.83	3.58	2.02	3.25	1.085	0.13	0.10	0.04	0.01	0.05	0.01	46.105
6 th Term Apprentice	85%	30.46	3.05	2.02	n/a	1.085	0.13	0.10	0.04	0.01	0.05	0.01	36.955
6 th Term Apprentice	1 470	66) PY (2/2	n/a	-385	0.13	OF	2:3 4	0	0.05	0.01	34.975
5 th Term Apprentice	しより	2.8	2.e	2.02	Uh/a I	85	0. 1 8		0.04	01	0.05	0.01	33.005
4 th Term Apprentice	70%	25.08	2.51	2.02	n/a	1.085	0.13	0.10	0.04	0.01	0.05	0.01	31.035
3 rd Term Apprentice	0.%	25. .9	2.33		n/a	1.005	0 13	0.10	0.04	0.01	0.05	0.01	29.065
2 nd Term Apprentice	60%	21.50	2.15	2.07		.085	0 13	H .(0)	0.04	0.01	0.05	0.01	27.095
1 st Term Apprentice	55%	19.71	1.97	2.02	n/a	1.085	0.13	0.10	0.04	0.01	0.05	0.01	25.125
Uncertified Painter Level 6	85%	30.46	3.05	2.02	n/a	0.050	0.13	0.10	0.04	0.01	0.05	0.01	35.920
Uncertified Painter Level 6	80%	28.66	287		Pr	0.)5	Ω β"	0.10	0.04	0.01	0.05	0.01	33.940
Uncertified Painter Level 5	75%	26.87	2.69	2.02	n/a	0.050	0.13	0.10	0.04	0.01	0.05	0.01	31.970
Uncertified Painter Level 4	70%	25.08	2.51	2.02	n/a	0.050	0.13	0.10	0.04	0.01	0.05	0.01	30.000
Uncertified Painter Level 3	65%	23.29	2.33	2.02	n/a	0.050	0.13	0.10	0.04	0.01	0.05	0.01	28.030
Uncertified Painter Level 2	60%	21.50	2.15	2.02	n/a	0.050	0.13	0.10	0.04	0.01	0.05	0.01	26.060
Uncertified Painter Level 1	55%	19.71	1.97	2.02	n/a	0.050	0.13	0.10	0.04	0.01	0.05	0.01	24.090
Pre-Apprentice ¹	45%	17.40	1.22	0.54	n/a	n/a	0.13	0.10	0.04	0.01	0.05	0.01	15.830

^{1.}Pre-Apprentice Rate is greater of 45% or the BC Minimum Wage.

SCHEDULE "C1.3"

EMPLOYER CONTRIBUTIONS AND EMPLOYEE DEDUCTIONS COMMERCIAL/INSTITUTIONAL - NEW CONSTRUCTION (EXCLUDING NORTHERN BC)

Schedule "C1.3" shall apply to all commercial and institutional new construction projects, except those located in Northern BC.

New Construction Projects - Excluding Northern BC

Effective April 28, 2024

				Emp	loyer C	Contril	outions								Emp	oloyee I	Deductio	ons			
	Benefit Plan	Pension Plan	JTS	CAF	MPDA	CIRP	JA Plan	ВСВСВТИ	D&A Policy	Hourly Paid	Dues 2.2%	FIAF ¹ 3.5%	всүт	DC 38 Org Fund	CIRP	App Trade School	IUPAT Admin Dues (Int'l)	Total Hourly Deducted	Weekly Maximum FIAF Deduction 1	Basic Monthly Dues	Total Hourly Remitted
Foreperso	<u>on</u>																				
"A"	2.02	3.25	1.085	0.13	0.10	0.04	0.01	0.05	0.01	6.695	0.823	1.309	0.05	0.04	0.04	n/a	0.10	2.362	52.36	33.00	9.057
"B"	2.02	3.25	1.085	0.13	0.10	0.04	0.01	0.05	0.01	6.695	0.823	1.309	0.05	0.04	0.04	n/a	0.10	2.362	52.36	33.00	9.057
Journeype	<u>erson</u>																				
CJP	2.02	3.25	1.085	0.13	0.10	0.04	0.01	0.05	0.01	6.695	0.823	1.309	0.05	0.04	0.04	n/a	0.10	2.362	52.36	33.00	9.057
<u>Apprentic</u>	<u>:e</u>																				
7 th Term	2.02	n/a	1.085	0.13	0.10	0.04	0.01	0.05	0.01	3.445	0.699	1.113	0.05	0.04	0.04	1.00	0.10	3.042	44.52	33.00	6.487
6 th Term	2.02	n/a	1.085	0.13	0.10	0.04	0.01	0.05	0.01	3.445	0.658	1.047	0.05	0.04	0.04	1.00	0.10	2.935	41.88	33.00	6.380
5 th Term	2.02	n/a	1.085	0.13	0.10	0.04	0.01	0.05	0.01	3.445	0.617	0.982	0.05	0.04	0.04	1.00	0.10	2.829	39.28	33.00	6.274
4 th Term	2.02	n/a	1.085	0.13	0.10	0.04	0.01	0.05	0.01	3.445	0.576	0.916	0.05	0.04	0.04	1.00	0.10	2.722	36.64	33.00	6.167
3 th Term	2.02	n/a	1.085	0.13	0.10	0.04	0.01	0.05	0.01	3.445	0.535	0.851	0.05	0.04	0.04	1.00	0.10	2.616	34.04	33.00	6.061
2 th Term	2.02	n/a	1.085	0.13	0.10	0.04	0.01	0.05	0.01	3.445	0.494	0.785	0.05	0.04	0.04	1.00	0.10	2.509	31.40	33.00	5.954
1 th Term	2.02	n/a	1.085	0.13	0.10	0.04	0.01	0.05	0.01	3.445	0.453	0.720	0.05	0.04	0.04	1.00	0.10	2.403	28.80	33.00	5.848
Uncertife	<u>d Painter</u>																				
Level 7	2.02	n/a	0.050	0.13	0.10	0.04	0.01	0.05	0.01	2.410	0.699	n/a	n/a	0.04	0.04	n/a	0.10	0.879	n/a	33.00	3.289
Level 6	2.02	n/a	0.050	0.13	0.10	0.04	0.01	0.05	0.01	2.410	0.658	n/a	n/a	0.04	0.04	n/a	0.10	0.838	n/a	33.00	3.248
Level 5	2.02	n/a	0.050	0.13	0.10	0.04	0.01	0.05	0.01	2.410	0.617	n/a	n/a	0.04	0.04	n/a	0.10	0.797	n/a	33.00	3.207
Level 4	2.02	n/a	0.050	0.13	0.10	0.04	0.01	0.05	0.01	2.410	0.576	n/a	n/a	0.04	0.04	n/a	0.10	0.756	n/a	33.00	3.166
Level 3	2.02	n/a	0.050	0.13	0.10	0.04	0.01	0.05	0.01	2.410	0.535	n/a	n/a	0.04	0.04	n/a	0.10	0.715	n/a	33.00	3.125
Level 2	2.02	n/a	0.050	0.13	0.10	0.04	0.01	0.05	0.01	2.410	0.494	n/a	n/a	0.04	0.04	n/a	0.10	0.674	n/a	33.00	3.084
Level 1	2.02	n/a	0.050	0.13	0.10	0.04	0.01	0.05	0.01	2.410	0.453	n/a	n/a	0.04	0.04	n/a	0.10	0.633	n/a	33.00	3.043
Pre- Apprenti	0.54	n/a	n/a	0.13	0.10	0.04	0.01	0.05	0.01	0.880	0.383	n/a	n/a	n/a	0.04	n/a	0.10	0.523	n/a	33.00	1.403

^{1.} FIAF Based on Hours Earned to a MAXIMUM of 40 hours per week.

SCHEDULE "C2.3"

EMPLOYER CONTRIBUTIONS AND EMPLOYEE DEDUCTIONS COMMERCIAL/INSTITUTIONAL - NEW CONSTRUCTION (NORTHERN BC)

Schedule "C2.3" shall apply to all commercial and institutional new construction projects located in Northern BC.

New Construction Projects - Northern BC Effective April 28, 2024

									Emp	oloyee I	Deductio	ons									
	Benefit Plan	Pension Plan	JTS	CAF	MPDA	CIRP	JA Plan	всвсвти	D&A Policy	Hourly Paid	Dues 2.2%	FIAF ¹ 3.5%	всүт	DC 38 Org Fund	CIRP	App Trade School	IUPAT Admin Dues (Int'l)	Total Hourly Deducted	Weekly Maximum FIAF Deduction 1	Basic Monthly Dues	Total Hourly Remitted
Foreperso	<u>on</u>																				
"A"	2.02	3.25	1.085	0.13	0.10	0.04	0.01	0.05	0.01	6.695	0.838	1.333	0.05	0.04	0.04	n/a	0.10	2.401	53.32	33.00	9.096
"B"	2.02	3.25	1.085	0.13	0.10	0.04	0.01	0.05	0.01	6.695	0.838	1.333	0.05	0.04	0.04	n/a	0.10	2.401	53.32	33.00	9.096
Journeype	erson																				
CJP	2.02	3.25	1.085	0.13	0.10	0.04	0.01	0.05	0.01	6.695	0.838	1.333	0.05	0.04	0.04	n/a	0.10	2.401	53.32	33.00	9.096
<u>Apprentic</u>	<u>e</u>																				
7 th Term	2.02	n/a	1.085	0.13	0.10	0.04	0.01	0.05	0.01	3.445	0.712	1.133	0.05	0.04	0.04	1.00	0.10	3.075	45.32	33.00	6.520
6 th Term	2.02	n/a	1.085	0.13	0.10	0.04	0.01	0.05	0.01	3.445	0.670	1.066	0.05	0.04	0.04	1.00	0.10	2.966	42.64	33.00	6.411
5 th Term	2.02	n/a	1.085	0.13	0.10	0.04	0.01	0.05	0.01	3.445	0.628	1.000	0.05	0.04	0.04	1.00	0.10	2.858	40.00	33.00	6.303
4 th Term	2.02	n/a	1.085	0.13	0.10	0.04	0.01	0.05	0.01	3.445	0.587	0.933	0.05	0.04	0.04	1.00	0.10	2.750	37.32	33.00	6.195
3 th Term	2.02	n/a	1.085	0.13	0.10	0.04	0.01	0.05	0.01	3.445	0.545	0.866	0.05	0.04	0.04	1.00	0.10	2.641	34.64	33.00	6.086
2 th Term	2.02	n/a	1.085	0.13	0.10	0.04	0.01	0.05	0.01	3.445	0.503	0.800	0.05	0.04	0.04	1.00	0.10	2.533	32.00	33.00	5.978
1 th Term	2.02	n/a	1.085	0.13	0.10	0.04	0.01	0.05	0.01	3.445	0.461	0.733	0.05	0.04	0.04	1.00	0.10	2.424	29.32	33.00	5.869
Uncertife	d Painter																				
Level 7	2.02	n/a	0.050	0.13	0.10	0.04	0.01	0.05	0.01	2.410	0.712	n/a	n/a	0.04	0.04	n/a	0.10	0.892	n/a	33.00	3.302
Level 6	2.02	n/a	0.050	0.13	0.10	0.04	0.01	0.05	0.01	2.410	0.670	n/a	n/a	0.04	0.04	n/a	0.10	0.850	n/a	33.00	3.260
Level 5	2.02	n/a	0.050	0.13	0.10	0.04	0.01	0.05	0.01	2.410	0.628	n/a	n/a	0.04	0.04	n/a	0.10	0.808	n/a	33.00	3.218
Level 4	2.02	n/a	0.050	0.13	0.10	0.04	0.01	0.05	0.01	2.410	0.587	n/a	n/a	0.04	0.04	n/a	0.10	0.767	n/a	33.00	3.177
Level 3	2.02	n/a	0.050	0.13	0.10	0.04	0.01	0.05	0.01	2.410	0.545	n/a	n/a	0.04	0.04	n/a	0.10	0.725	n/a	33.00	3.135
Level 2	2.02	n/a	0.050	0.13	0.10	0.04	0.01	0.05	0.01	2.410	0.503	n/a	n/a	0.04	0.04	n/a	0.10	0.683	n/a	33.00	3.093
Level 1	2.02	n/a	0.050	0.13	0.10	0.04	0.01	0.05	0.01	2.410	0.461	n/a	n/a	0.04	0.04	n/a	0.10	0.641	n/a	33.00	3.051
Pre- Apprenti	0.54	n/a	n/a	0.13	0.10	0.04	0.01	0.05	0.01	0.880	0.383	n/a	n/a	n/a	0.04	n/a	0.10	0.523	n/a	33.00	1.403

^{1.} FIAF Based on Hours Earned to a MAXIMUM of 40 hours per week.

Effective April 28, 2024

SCHEDULE "D1.3"

EMPLOYER CONTRIBUTIONS AND EMPLOYEE DEDUCTIONS COMMERCIAL/INSTITUTIONAL - REPAINT CONSTRUCTION (EXCLUDING NORTHERN BC)

Schedule "D1.3" shall apply to all commercial and institutional repaint construction projects, except those located in Northern BC.

Repaint Construction Projects - Excluding Northern BC

	Employer Contributions														Emp	loyee [Deductio	ons			
	Benefit Plan	Pension Plan	JTS	CAF	MPDA	CIRP	JA Plan	BCBCBTU	D&A Policy	Hourly Paid	Dues 2.2%	FIAF ¹ 3.5%	всүт	DC 38 Org Fund	CIRP	App Trade School	IUPAT Admin Dues (Int'l)	Total Hourly Deducted	Weekly Maximum FIAF Deduction ¹	Basic Monthly Dues	Total Hourly Remitted
Foreperso	<u>on</u>			1 1				Сг) _				_								
"A"	2.02	3.25	1.085	0.13	0.10	0 04	0.01	0.05 0.05	0.1	6 695	0.74	1 23	.05	.4	0.0	n/:	0.10	2.235	49.24	33.00	8.930
"B"	2.02	3.25	1.085	0.13	0.10	0.04	0.01	0.05	0.01	6 693	9.174	1.23	0.05	0.04	0.04	n/a	0.10	2.235	49.24	33.00	8.930
Journeype	,									_											
CJP	2.02	3.25	1.085	0.13	0.10	0.04	0.01	0.05	0.01	6.695	774	1.231	0.05	_0.04	0.04	n/a	0.10	2 235	49.24	33.00	8.930
Apprentic			-		CI	n	Δľ	7		\cap	† <i>C</i>	1r			r	M		ſΤ			
7 th Term	2.02	n/a	1.08	12	9 0	0.04	0.01	0.05	0.01	3 45	0.6	1. 46	0.05	0.04	(04	1.00	0.1	1.934	41.84	33.00	6.379
6 th Term	2.02	n/a	1.085	0.13	0.10	0.04	0.01	0.05	0.01	3.445	0.619	0.985	0.05	0.04	0.04	1.00	0.10	2.834	39.40	33.00	6.279
5 th Term	2.02	n/a	1.085	0.13	0.10	0.04	0.01	0.05	0.01	3.445	0.580	0.923	0.05	0.04	0.04	1.00	0.10	2.733	36.92	33.00	6.178
4 th Term	2.02	n/a	1.085	0 13	0.10	0.0	0.01	0.0	0 01).4 5	0.541	0.861	0.05	0	924	100	010	2.632	34.44	33.00	6.077
3 th Term	2.02	n/a	1.025	0 13	0.40	0.04	0.01	0.05	0 01/	3.4 5	0.50	0.810) .65	0 04	04	1.0		2.533	32.00	33.00	5.978
2 th Term	2.02	n/a	1.085	0.13	0.10	0.04	0.01	0.05	0.01	3.445	0.464	0.739	0.05	0.04	0.04	1.00	0.10	2.433	29.56	33.00	5.878
1 th Term	2.02	n/a	1.085	0.13	0.10	0.04	0.01	0.05	0.01	3.445	0.425	0.677	0.05	0.04	0.04	1.00	0.10	2.332	27.08	33.00	5.777
<u>Uncertife</u>	d Painter						Λ							+							
Level 7	2.02	n/a	0.050	0.13	0.10	0.04	0.91	\ g	0 91	141	0. 58	1/a	n/a	0.04	0.04	n/a	0.10	0.838	n/a	33.00	3.248
Level 6	2.02	n/a	0.050	0.13	0.10	0.04	0.01	0.05	0.01	2.410	0.619	n/a	n/a	0.04	0.04	n/a	0.10	0.799	n/a	33.00	3.209
Level 5	2.02	n/a	0.050	0.13	0.10	0.04	0.01	0.05	0.01	2.410	0.580	n/a	n/a	0.04	0.04	n/a	0.10	0.760	n/a	33.00	3.170
Level 4	2.02	n/a	0.050	0.13	0.10	0.04	0.01	0.05	0.01	2.410	0.541	n/a	n/a	0.04	0.04	n/a	0.10	0.721	n/a	33.00	3.131
Level 3	2.02	n/a	0.050	0.13	0.10	0.04	0.01	0.05	0.01	2.410	0.503	n/a	n/a	0.04	0.04	n/a	0.10	0.683	n/a	33.00	3.093
Level 2	2.02	n/a	0.050	0.13	0.10	0.04	0.01	0.05	0.01	2.410	0.464	n/a	n/a	0.04	0.04	n/a	0.10	0.644	n/a	33.00	3.054
Level 1	2.02	n/a	0.050	0.13	0.10	0.04	0.01	0.05	0.01	2.410	0.425	n/a	n/a	0.04	0.04	n/a	0.10	0.605	n/a	33.00	3.015
Pre- Apprenti	0.54	n/a	n/a	0.13	0.10	0.04	0.01	0.05	0.01	0.880	0.383	n/a	n/a	n/a	0.04	n/a	0.10	0.523	n/a	33.00	1.403

^{1.} FIAF Based on Hours Earned to a MAXIMUM of 40 hours per week.

SCHEDULE "D2.3"

EMPLOYER CONTRIBUTIONS AND EMPLOYEE DEDUCTIONS COMMERCIAL/INSTITUTIONAL - REPAINT CONSTRUCTION (NORTHERN BC)

Schedule "D2.3" shall apply to all commercial and institutional repaint construction projects located in Northern BC.

R	Repaint Construction Projects - Northern BC	Effective April 28, 2024

				Emp	loyer (Contrib	outions								Emp	oloyee I	Deductio	ons			
	Benefit Plan	Pension Plan	JTS	CAF	MPDA	CIRP	JA Plan	BCBCBTU	D&A Policy	Hourly Paid	Dues 2.2%	FIAF ¹ 3.5%	всүт	DC 38 Org Fund	CIRP	App Trade School	IUPAT Admin Dues (Int'l)	Total Hourly Deducted	Weekly Maximum FIAF Deduction ¹	Basic Monthly Dues	Total Hourly Remitted
Foreperso	<u>on</u>							בר) _				_			_ _					
"A"	2.02	3.25	1.085	0.13	0.10	0 04	0.01	0.05 0.05	0 11	6 695	0 88	1.25	0.05	7.C ⁴	0.0	n/	040	2.272	50.16	33.00	8.967
"B"	2.02	3.25	1.085	0.13	0.10	0.04	0.01	0.05	0.01	6 695	0.788	1.254	0.05	0.04	0.04	п/а	0.10	2.272	50.16	33.00	8.967
Journeype	_																				
CJP	2.02	3.25	1.085	0.13	0.10	0.04	0.01	0.05	0.01	6.695	788	1.254	0.05	_ 0.04	0.04	n/a	0.10	2-372	50.16	33.00	8.967
Apprentic			-		SI	7	٦r	חת	$\boldsymbol{\rho}$	\cap	TC	1r			r	m		T			
7 th Term	2.02	n/a	1.08	4	2 0	0 04	O 01	0.05	0.01	3.145	0.670	1. 66	0.0	0.04	.04	100	0.1	1.966	42.64	33.00	6.411
6 th Term	2.02	n/a	1.085	0.13	0.10	0.04	0.01	0.05	0.01	3.445	0.631	1.003	0.05	0.04	0.04	1.00	0.10	2.864	40.12	33.00	6.309
5 th Term	2.02	n/a	1.085	0.13	0.10	0.04	0.01	0.05	0.01	3.445	0.591	0.940	0.05	0.04	0.04	1.00	0.10	2.761	37.60	33.00	6.206
4 th Term	2.02	n/a	1.085	0 13	0.10	0.0	0.01	0.0	001	.4.5	0.552	0.878	0.05	0		4.00	0,10	2.660	35.12	33.00	6.105
3 th Term	2.02	n/a	1.0.35	0.13	0.40	0.04	0.01	2.05	001/	3.4 5	0.512	0.8 5) 0.05	0.04	.04	1.0	V.1	2.557	32.60	33.00	6.002
2 th Term	2.02	n/a	1.085	0.13	0.10	0.04	0.01	0.05	0.01	3.445	0.473	0.753	0.05	0.04	0.04	1.00	0.10	2.456	30.12	33.00	5.901
1 th Term	2.02	n/a	1.085	0.13	0.10	0.04	0.01	0.05	0.01	3.445	0.434	0.690	0.05	0.04	0.04	1.00	0.10	2.354	27.60	33.00	5.799
<u>Uncertife</u>	d Painter						Λ				1			+							
Level 7	2.02	n/a	0.050	0.13	0.10	0.04	0.4	\g	0 51	.410	0. 70	1/a	n/a	0.04	0.04	n/a	0.10	0.850	n/a	33.00	3.260
Level 6	2.02	n/a	0.050	0.13	0.10	0.04	0.01	•	0.01	2.410	0.631	n/a	n/a	0.04	0.04	n/a	0.10	0.811	n/a	33.00	3.221
Level 5	2.02	n/a	0.050	0.13	0.10	0.04	0.01	0.05	0.01	2.410	0.591	n/a	n/a	0.04	0.04	n/a	0.10	0.771	n/a	33.00	3.181
Level 4	2.02	n/a	0.050	0.13	0.10	0.04	0.01	0.05	0.01	2.410	0.552	n/a	n/a	0.04	0.04	n/a	0.10	0.732	n/a	33.00	3.142
Level 3	2.02	n/a	0.050	0.13	0.10	0.04	0.01	0.05	0.01	2.410	0.512	n/a	n/a	0.04	0.04	n/a	0.10	0.692	n/a	33.00	3.102
Level 2	2.02	n/a	0.050	0.13	0.10	0.04	0.01	0.05	0.01	2.410	0.473	n/a	n/a	0.04	0.04	n/a	0.10	0.653	n/a	33.00	3.063
Level 1	2.02	n/a	0.050	0.13	0.10	0.04	0.01	0.05	0.01	2.410	0.434	n/a	n/a	0.04	0.04	n/a	0.10	0.614	n/a	33.00	3.024
Pre- Apprenti	0.54	n/a	n/a	0.13	0.10	0.04	0.01	0.05	0.01	0.880	0.383	n/a	n/a	n/a	0.04	n/a	0.10	0.523	n/a	33.00	1.403

^{1.} FIAF Based on Hours Earned to a MAXIMUM of 40 hours per week.



Roofers Local 280 Standard Agreement - ICI Rates

		October 29, 2023				April 28, 2024				
Breakdown of Moneta	ry Package	Straight Time Hourly Wage Rate	Vacation & Holiday Pay (12%) ¹	Total Employer Contributions* ^{1,2}	Total Monetary Package		Straight Time Hourly Wage Rate	Vacation & Holiday Pay (12%) ¹	Total Employer Contributions* ^{1,2}	Total Monetary Package
D 6 5 HAII	1000/ 45.25	420.44	44.60	47.55	d=4.0=	1	d44.05	1 4405 1	1 47.55	452.75
Roofer Foreperson "A"	100% + \$5.25	\$39.11	\$4.69	\$7.55	\$51.35		\$41.25	\$4.95	\$7.55	\$53.75
Roofer Foreperson "B"	100% + \$3.50	\$37.61	\$4.51	\$7.55	\$49.67		\$39.50	\$4.74	\$7.55	\$51.79
Journeyperson Roofer	100%	\$34.61	\$4.15	\$7.55	\$46.31		\$36.00	\$4.32	\$7.55	\$47.87
New Journeyperson	85%	\$29.42	\$3.53	\$7.55	\$40.50	l	\$30.60	\$3.67	\$7.55	\$41.82
Unticketed Journeyperson	85%	\$29.42	\$3.53	\$7.55	\$40.50	ł	\$30.60	\$3.67	\$7.55	\$41.82
Material Handler ¹	55%	\$19.04	\$1.52	\$3.26	\$23.82		\$19.80	\$1.58	\$3.26	\$24.64
Apprentices ³ :										
6th Term - 3751-4950 hours	80%	\$27.69	\$3.32	\$7.55	\$38.56		\$28.80	\$3.46	\$7.55	\$39.81
5th Term - 2801-3750 hours	70%	\$24.23	\$2.91	\$7.55	\$34.69		\$25.20	\$3.02	\$7.55	\$35.77
4th Term - 1801-2800 hours	65%	\$22.50	\$2.70	\$7.55	\$32.75		\$23.40	\$2.81	\$7.55	\$33.76
3rd Term - 851-1800 hours ¹	60%	\$20.77	\$2.49	\$3.26	\$26.52		\$21.60	\$2.59	\$3.26	\$27.45
2nd Term - 401-850 hours ¹	55%	\$19.04	\$2.28	\$3.26	\$24.58		\$19.80	\$2.38	\$3.26	\$25.44
1st Term - 0-400 hours ¹	55%	\$19.04	\$2.28	\$3.26	\$24.58		\$19.80	\$2.38	\$3.26	\$25.44
Employer Contrib	utions		Octob	er 29, 2023]		Apri	l 28, 2024	
Health Benefit Fund	W	1		\$2.91		1			\$2.91	
Pension ¹	W			\$4.29		\$4.29				
CLR Dues	W			\$0.13		1			\$0.13	
Rehabilitation Fund	W			\$0.04		1	\$0.13 \$0.04			
JA Plan	W			\$0.01		1	\$0.01			
BCBCBTU Fund	W			\$0.05		1	\$0.05			
Roofers Apprenticeship	W			\$0.11		1			\$0.11	
D&A Society	W			\$0.01					\$0.01	
* Total Employer Contributions - S	traight Time Hours			\$7.55]			\$7.55	
* Total Employer Contributions - 1	1.5X Overtime Hours	\$7.55]			\$7.55	
* Total Employer Contributions - 2			\$7.55]			\$7.55		

- 1. The Material Handler and the 1st, 2nd and 3rd Term Apprentices classifications are not entitled to Pension Contributions.
- 2. Material Handler Vacation & Holiday Pay is 8%.
- 3. Any apprentice that has reached a specific term prior to the new structure will remain at that term until they complete the required hours to move to the next term.

			October 29, 202	3
Employee Deductions	Hourly Dues	Local 280 Council Fund	Local 280 Promotion Fund	Rehabilitation Fund
	W	W	W	W
All Classes (excluding Apprentices)	\$0.25	\$0.10	\$0.03	\$0.04
Apprentices	\$0.25	\$0.10	\$0.03	\$0.04
	Total Straight Time Hours	1.5X Overtime Hours	ductions 2X Overtime Hours	
All Classes (excluding Apprentices) Apprentices	\$0.42 \$1.42	\$0.42 \$1.42	\$0.42 \$1.42	
Monthly Dues - Journeyperson Monthly Dues - Apprentice	\$112 \$58			
Monthly Dues - Material Handler	\$35	l		

Employer Contributions and Employee Deductions marked "E" paid/deducted based on hours Earned Employer Contributions and Employee Deductions marked "W" paid/deducted based on hours Worked *Hourly Dues increase to \$0.25 effective July 1, 2023

	April 28, 2024								
Hourly Dues	Local 280 Council Fund	Local 280 Promotion Fund	Rehabilitation Fund	Apprentice					
W	W	W	W	W					
\$0.25	\$0.10	\$0.03	0.04	-					
\$0.25	\$0.10	\$0.03	\$0.04	\$1.00					

Total Employee Deductions						
Straight Time Hours	1.5X Overtime Hours	2X Overtime Hours				
\$0.42	\$0.42	\$0.42				
\$1.42	\$1.42	\$1.42				

\$112
\$58
\$35

Apprentice

W

\$1.00

Roofers Local 280 Standard Agreement - PLA Rates

			Octob	per 29, 2023			Apri	il 28, 2024		
Breakdown of Mone	etary Package	Straight Time Hourly Wage Rate		Total Employer Contributions* ^{1,2}	Total Monetary Package	Straight Time Hourly Wage Rate	Vacation & Holiday Pay (12%) ¹	Total Employer Contributions* ^{1,2}	Total Monetary Package	
		1		T				1	1	
Roofer Foreperson "A"	100% + \$5.25	\$40.84	\$4.90	\$7.55	\$53.29	\$43.05	\$5.17	\$7.55	\$55.77	
Roofer Foreperson "B"	100% + \$3.50	\$39.34	\$4.72	\$7.55	\$51.61	\$41.30	\$4.96	\$7.55	\$53.81	
Journeyperson Roofer	100%	\$36.34	\$4.36	\$7.55	\$48.25	\$37.80	\$4.54	\$7.55	\$49.89	
New Journeyperson	85%	\$30.89	\$3.71	\$7.55	\$42.15	\$32.13	\$3.86	\$7.55	\$43.54	
Unticketed Journeyperson	85%	\$30.89	\$3.71	\$7.55	\$42.15	\$32.13	\$3.86	\$7.55	\$43.54	
Material Handler ^{1,2}	55%	\$19.99	\$1.60	\$3.26	\$24.85	\$20.79	\$1.66	\$3.26	\$25.71	
Apprentices:										
6th Term - 3751-4950 hours	80%	\$29.07	\$3.49	\$7.55	\$40.11	\$30.24	\$3.63	\$7.55	\$41.42	
5th Term - 2801-3750 hours	70%	\$25.44	\$3.05	\$7.55	\$36.04	\$26.46	\$3.18	\$7.55	\$37.19	
4th Term - 1801-2800 hours	65%	\$23.62	\$2.83	\$7.55	\$34.00	\$24.57	\$2.95	\$7.55	\$35.07	
3rd Term - 851-1800 hours ¹	60%	\$21.80	\$2.62	\$3.26	\$27.68	\$22.68	\$2.72	\$3.26	\$28.66	
2nd Term - 401-850 hours ¹	55%	\$19.99	\$2.40	\$3.26	\$25.65	\$20.79	\$2.49	\$3.26	\$26.54	
1st Term - 0-400 hours ¹	55%	\$19.99	\$2.40	\$3.26	\$25.65	\$20.79	\$2.49	\$3.26	\$26.54	
Employer Conti	ributions		Octob	per 29, 2023			Apri	il 28, 2024		
Health Benefit Fund	W	1		\$2.91				\$2.91		
Pension ²	W			\$4.29				\$4.29		
CLR Dues	W			\$0.13				\$0.13		
Rehabilitation Fund	W			\$0.04			\$0.04			
JA Plan	W			\$0.01				\$0.01		
BCBCBTU Fund	W			\$0.05			\$0.05			
Roofers Apprenticeship	W			\$0.11		\$0.11				
D&A Society	W			\$0.01				\$0.01		
* Total Employer Contributions	- Straight Time Hours			\$7.55				\$7.55		
* Total Employer Contributions	- 1.5X Overtime Hours			\$7.55				\$7.55		
* Total Employer Contributions	- 2X Overtime Hours	1		\$7.55				\$7.55		

^{1.} The Material Handler and the 1st, 2nd and 3rd Term Apprentices classifications are not entitled to Pension Contributions.

^{2.} Material Handler - Vacation & Holiday Pay is 8%.

^{3.} Any apprentice that has reached a specific term prior to the new structure will remain at that term until they complete the required hours to move to the next term.

			October 29, 2023		
Employee Deductions	Hourly Dues	Local 280 Council Fund	Local 280 Promotion Fund	Rehabilitation Fund	Apprentice
	W	W	W	W	W
All Classes (excluding Apprentices)	\$0.25	\$0.10	\$0.03	\$0.04	-
Apprentices	\$0.25	\$0.10	\$0.03	\$0.04	\$1.00

		April 28, 2024		
Hourly Dues	Local 280 Council Fund	Local 280 Promotion Fund	Rehabilitation Fund	Apprentice
W	W	W	W	W
\$0.25	\$0.10	\$0.03	\$0.04	-
\$0.25	\$0.10	\$0.03	\$0.04	\$1.00

	Tota	l Employee [Deductions
	Straight Time Hours	1.5X Overtime Hours	2X Overtime Hours
All Classes (excluding Apprentices)	\$0.42	\$0.42	\$0.42
Apprentices	\$1.42	\$1.42	\$1.42

Total Employee Deductions						
Straight Time Hours	1.5X Overtime Hours	2X Overtime Hours				
\$0.42	\$0.42	\$0.42				
\$1.42	\$1.42	\$1.42				

Monthly Dues - Journeyperson	\$112
Monthly Dues - Apprentice	\$58
Monthly Dues - Material Handler	\$35

\$112
\$58
\$35

Employer Contributions and Employee Deductions marked "E" paid/deducted based on hours Earned Employer Contributions and Employee Deductions marked "W" paid/deducted based on hours Worked *Hourly Dues increase to \$0.25 effective July 1, 2023

Roofers Local 280 Standard Agreement - Grandparented Architectural Sheet Metal Worker - ICI Rates

			Octobe	er 29, 2023		April 28, 2024					
Breakdown of Monetary Package		Straight Time Hourly Wage Rate	Vacation & Holiday Pay (12%) ¹	Total Employer Contributions* ^{1,2}	Total Monetary Package	Straight Time Hourly Wage Rate	Vacation & Holiday Pay (12%) ¹	Total Employer Contributions* ^{1,2}	Total Monetary Package		
"A" Foreperson "B" Foreperson Journeyperson 1st Year Journeyperson Apprentices: 4,801 - 6,400 Hours 3,201 - 4,800 Hours 1,601 - 3,200 Hours 0 - 1,600 Hours Pre-Apprentice (After 800 Hours) ¹	115% 110% 100% 90% 80% 70% 60% 50% 40%	\$51.38 \$49.15 \$44.68 \$40.21 \$35.74 \$31.28 \$26.81 \$22.34 \$17.87	\$6.17 \$5.90 \$5.36 \$4.83 \$4.29 \$3.75 \$3.22 \$2.68 \$1.43	\$8.684 \$8.684 \$8.684 \$8.684 \$8.684 \$8.684 \$8.684 \$2.830	\$66.234 \$63.734 \$58.724 \$53.724 \$48.714 \$43.714 \$38.714 \$33.704 \$22.130	\$53.45 \$51.13 \$46.48 \$41.83 \$37.18 \$32.54 \$27.89 \$23.24 \$18.59	\$6.41 \$6.14 \$5.58 \$5.02 \$4.46 \$3.90 \$3.35 \$2.79 \$1.49	\$8.684 \$8.684 \$8.684 \$8.684 \$8.684 \$8.684 \$8.684 \$8.684 \$2.830	\$68.544 \$65.954 \$60.744 \$55.534 \$50.324 \$39.924 \$34.714 \$22.910		
Pre-Apprentice (First 800 Hours) ¹	40%	\$17.87	\$1.43	\$0.000	\$19.300	\$18.59	\$1.49	\$0.000	\$20.080		
Employer Contribution	ns	October 29, 2023					April	28, 2024			
Health Benefit Fund Pension Sheet Metal Apprenticeship Fund Rehabilitation Fund BCBCBTU Fund JA Plan Contract Administration Fund D&A Society Sheet Metal Industry Fund ³	W W W W W W W W W W		\$2.83 \$4.73 \$0.59 \$0.04 \$0.05 \$0.05 \$0.01 \$0.13 \$0.01 \$0.01 \$0.01 \$0.01 \$0.029								
* Total Employer Contributions - Straig	ht Time Hours		\$	8.684			\$	8.684			
* Total Employer Contributions - 1.5X			•	8.684			·	8.684			
* Total Employer Contributions - 2X Ov	ertime Hours	\$8.684 \$8.684						8.684			

^{1.} Pre- Apprentice - Vacation & Holiday Pay is 8%. Employer Contributions do not apply. Health Contribution applies after 800 hours; for first 800 hours, the Employer will provide BC Medical.

^{2.} Sheet Metal Industry Fund includes GST.

			October 29, 2023					April 28, 2024		
Employee Deductions	Hourly Dues	Local 280 Council Fund	Local 280 Promotion Fund	Rehabilitation Fund	Apprentice	Hourly Dues	Local 280 Council Fund	Local 280 Promotion Fund	Rehabilitation Fund	Apprentice
	W	W	W	W	W	W	W	W	W	W
All Classes (avaluding Appropriate)	40.25	60.42	L 60.03	CO 04		¢0.25	60.42	¢0.03	¢0.04	1
All Classes (excluding Apprentices)	\$0.25	\$0.12	\$0.03	\$0.04	- ć1.00	\$0.25	\$0.12	\$0.03	\$0.04	- ć1.00
Apprentices	\$0.25	\$0.12	\$0.03	\$0.04	\$1.00	\$0.25	\$0.12	\$0.03	\$0.04	\$1.00
	Tota	Total Employee Deductions]		Tota	l Employee D	eductions		
	Straight Time Hours	1.5X Overtime Hours	2X Overtime Hours			Straight Time Hours	1.5X Overtime Hours	2X Overtime Hours		
All Classes (evaluating Ammunting)		¢0.44	L 60.44	1		¢0.44	60.44	T 60.44	· [
All Classes (excluding Apprentices) Apprentices	\$0.44 \$1.44	\$0.44 \$1.44	\$0.44 \$1.44			\$0.44 \$1.44	\$0.44 \$1.44	\$0.44 \$1.44		
Apprentices	71.44	71.44	γ±	1		71.44	71.44	¥1.77		
Monthly Dues - Journeypersons	\$1	150	\neg			\$1	150	\neg		
Monthly Dues - Apprentice	\$	\$96				\$	96			
Monthly Dues - Pre-Apprentice	\$	68				\$	68			
Monthly Dues - Material Handler	\$1	118				\$1	118			

Employer Contributions and Employee Deductions marked "E" paid/deducted based on hours Earned Employer Contributions and Employee Deductions marked "W" paid/deducted based on hours Worked *Hourly Dues increase to \$0.25 effective July 1, 2023

Roofers Local 280 Standard Agreement - Roofing Architectural Sheet Metal Worker - Grandparented Employees - PLA Rates

		October 29, 2023					Apri	l 28, 2024		
Breakdown of Monetary Package	Straight Time Hourly Wage Rate	Vacation & Holiday Pay (12%) ¹	Total Employer Contributions *	Total Monetary Package		Straight Time Hourly Wage Rate	Vacation & Holiday Pay (12%) ¹	Total Employer Contributions *	Total Monetary Package	
"A" Foreperson 115%	\$53.96	\$6.48	\$8.684	\$69.124	1	\$56.13	\$6.74	\$8.684	\$71.554	
"B" Foreperson 110%	\$51.61	\$6.19	\$8.684	\$66.484	1	\$53.69	\$6.44	\$8.684	\$68.814	
Journeyperson 100%	\$46.92	\$5.63	\$8.684	\$61.235		\$48.80	\$5.86	\$8.684	\$63.349	
1st Year Journeyperson 90%	\$42.23	\$5.07	\$8.684	\$55.984	1	\$43.92	\$5.27	\$8.684	\$57.874	
Apprentices:					1					
4,801 - 6,400 Hours 80%	\$37.54	\$4.50	\$8.684	\$50.724	1	\$39.04	\$4.68	\$8.684	\$52.404	
3,201 - 4,800 Hours 70%	\$32.84	\$3.94	\$8.684	\$45.464]	\$34.16	\$4.10	\$8.684	\$46.944	
1,601 - 3,200 Hours 60%	\$28.15	\$3.38	\$8.684	\$40.214]	\$29.28	\$3.51	\$8.684	\$41.474	
0 - 1,600 Hours 50%	\$23.46	\$2.82	\$8.684	\$34.964]	\$24.40	\$2.93	\$8.684	\$36.014	
Pre-Apprentice (After 800 Hours) ¹ 40%	\$18.77	\$1.50	\$2.830	\$23.100		\$19.52	\$1.56	\$2.830	\$23.910	
Pre-Apprentice (First 800 Hours) ¹ 40%	\$18.77	\$1.50	\$0.000	\$20.270]	\$19.52	\$1.56	\$0.000	\$21.080	
Employer Contributions		October 29, 2023					Apri	l 28, 2024		
Health Benefit Fund W	1		\$2.83		1			\$2.83		
Pension W			\$4.73		1	\$4.73				
Sheet Metal Apprenticeship Fund W	11		\$0.59		1	\$0.59				
Rehabilitation Fund W		\$0.04					\$0.04			
BCBCBTU Fund W			\$0.05			\$0.05				
JA Plan W		\$0.01					\$0.01			
Contract Administration Fund W		:	\$0.13		1	\$0.13				
D&A Society W			\$0.01					\$0.01		
Sheet Metal Industry Fund ² W		ţ	50.294]		9	0.294		
* Total Employer Contributions - Straight Time Hours		Ç	\$8.684]	\$8.684				
* Total Employer Contributions - 1.5X Overtime Hours		Ç	88.684]	\$8.684				
* Total Employer Contributions - 2X Overtime Hours		\$8.684					9	\$8.684		

^{1.} Pre- Apprentice - Vacation & Holiday Pay is 8%. Employer Contributions do not apply.

Health Contribution applies after 800 hours; for first 800 hours, the Employer will provide BC Medical.

^{2.} Sheet Metal Industry Fund includes GST.

			October 29, 2023		April 28, 2024					
Employee Deductions	Hourly Dues	Local 280 Council Fund	Local 280 Promotion Fund	Rehabilitation Fund	Apprentice	Hourly Dues	Local 280 Council Fund	Local 280 Promotion Fund	Rehabilitation Fund	Apprentice
	W	W	W	W	W	W	W	W	W	W
All Classes (excluding Apprentices)	\$0.25	\$0.12	\$0.03	\$0.04	-	\$0.25	\$0.12	\$0.03	\$0.04	_
Apprentices	\$0.25	\$0.12	\$0.03	\$0.04	\$1.00	\$0.25	\$0.12	\$0.03	\$0.04	\$1.00

	Tot	al Employee De	ductions	
	Straight Time Hours	1.5X Overtime Hours	2X Overtime Hours	
All Classes (excluding Apprentices)	\$0.44	\$0.44	\$0.44	
Apprentices	\$1.44	\$1.44	\$1.44	
Monthly Dues - Journeyperson		5150	\neg	
Monthly Dues - Apprentice		\$96		
Monthly Dues - Pre-Apprentice		\$68		
Monthly Dues - Material Handler	Ç	5118		

Employer Contributions and Employee Deductions marked "E" paid/deducted based on hours Earned Employer Contributions and Employee Deductions marked "W" paid/deducted based on hours Worked *Hourly Dues increase to \$0.25 effective July 1, 2023

Total Employee Deductions								
Straight Time Hours	1.5X Overtime Hours	2X Overtime Hours						

\$0.44	\$0.44	\$0.44
\$1.44	\$1.44	\$1.44

\$150
\$96
\$68
\$118



Sheet Metal Workers Local 280 Standard Agreement - ICI Rates

			Octok	per 29, 2023		April 28, 2024				
Breakdown of Monetary F	Straight Time Hourly Wage Rate	Vacation & Holiday Pay (12%) ¹	Total Employer Contributions * 1	Total Monetary Package	Straight Time Hourly Wage Rate	Vacation & Holiday Pay (12%) ¹	Total Employer Contributions * 1	Total Monetary Package		
"A" Foreperson	117%	\$53.76	\$6.45	\$8.684	\$68.894	\$56.34	\$6.76	\$8.684	\$71.784	
"B" Foreperson	110%	\$50.55	\$6.07	\$8.684	\$65.304	\$52.97	\$6.36	\$8.684	\$68.014	
Journeyperson	100%	\$45.95	\$5.51	\$8.684	\$60.148	\$48.15	\$5.78	\$8.684	\$62.614	
1st Year Journeyperson	90%	\$41.36	\$4.96	\$8.684	\$55.004	\$43.34	\$5.20	\$8.684	\$57.224	
Journeyperson Welder ²	100%	\$45.85	\$5.50	\$8.684	\$60.034	\$48.05	\$5.77	\$8.684	\$62.504	
Welder ²	85%	\$38.97	\$4.68	\$8.684	\$52.334	\$40.84	\$4.90	\$8.684	\$54.424	
Material Handler (Grandparented)	75%	\$34.46	\$4.14	\$8.684	\$47.284	\$36.11	\$4.33	\$8.684	\$49.124	
Material Handler	50%	\$22.98	\$2.76	\$8.684	\$34.424	\$24.08	\$2.89	\$8.684	\$35.654	
Apprentices:										
4,801 - 6,400 Hours	80%	\$36.76	\$4.41	\$8.684	\$49.854	\$38.52	\$4.62	\$8.684	\$51.824	
3,201 - 4,800 Hours	70%	\$32.17	\$3.86	\$8.684	\$44.714	\$33.71	\$4.05	\$8.684	\$46.444	
1,601 - 3,200 Hours	60%	\$27.57	\$3.31	\$8.684	\$39.564	\$28.89	\$3.47	\$8.684	\$41.044	
0 - 1,600 Hours	50%	\$22.98	\$2.76	\$8.684	\$34.424	\$24.08	\$2.89	\$8.684	\$35.654	
Pre-Apprentice (After 800 Hours) ¹	40%	\$18.38	\$1.47	\$2.830	\$22.680	\$19.26	\$1.54	\$2.830	\$23.630	
Pre-Apprentice (First 800 Hours) ¹	40%	\$18.38	\$1.47	\$0.000	\$19.850	\$19.26	\$1.54	\$0.000	\$20.800	
Employer Contribution	ons		Octob	per 29, 2023		April 28, 2024				
Health Benefit Fund	W			\$2.83		\$2.83				
Pension	W			\$4.73				\$4.73		
Sheet Metal Apprenticeship Fund	W			\$0.59		\$0.59				
Rehabilitation Fund	W			\$0.04		\$0.04				
BCBCBTU Fund	W			\$0.05				\$0.05		
JA Plan	W			\$0.01				\$0.01		
Contract Administration Fund	W			\$0.13				\$0.13		
Sheet Metal Industry Fund ³	W		\$0.294					\$0.294		
D&A Society	W			\$0.01		\$0.01				
* Total Employer Contributions - Straigh	nt Time Hours	\$8.684								
* Total Employer Contributions - 1.5X O	vertime Hours		,	\$8.684			9	\$8.684		
* Total Employer Contributions - 2X Ove	ertime Hours		:	\$8.684		\$8.684				

^{1.} Pre-Apprentice - Vacation & Holiday Pay is 8%. Employer Contributions do not apply. Health Contribution applies after 800 hours; for first 800 hours, the Employer will provide BC Medical.

^{2.} Journeyperson Welder and Welder Classifications are not entitled to the tool allowance.

^{3.} Sheet Metal Industry Fund includes GST.

		Octo	ber 29, 2023			Apr	il 28, 2024	
Employee Deductions	Hourly Dues	Local 280 Council Fund	Local 280 Promotion Fund	Rehabilitation Fund	Hourly Dues	Local 280 Council Fund	Local 280 Promotion Fund	Rehabilitation Fund
	W	W	W	W	W	W	W	W
All Classes	\$0.25	\$0.12	\$0.03	\$0.04	\$0.25	\$0.12	\$0.03	\$0.04
Pre-Apprentice Classifications	\$0.25	n/a	n/a	n/a	\$0.25	n/a	n/a	n/a
	To	otal Employee Dec	ductions		Total Employee Deductions			•
	Straight Time Hours	1.5X Overtime Hours	2X Overtime Hours		Straight Time Hours	1.5X Overtime Hours	2X Overtime Hours	
All Classes other than Pre-Apprentice	\$0.44	\$0.44	\$0.44		\$0.44	\$0.44	\$0.44	
Pre-Apprentice Classifications	\$0.25	\$0.25	\$0.25		\$0.25	\$0.25	\$0.25	

Employer Contributions and Employee Deductions marked "E" paid/deducted based on hours Earned Employer Contributions and Employee Deductions marked "W" paid/deducted based on hours Worked *Hourly Dues increase to \$0.25 effective July 1, 2023

Sheet Metal Workers Local 280 Standard Agreement - PLA Rates

			Octob	er 29, 2023			Apr	il 28, 2024		
Breakdown of Monetary I	Package	Straight Time Hourly Wage Rate	Vacation & Holiday Pay (12%) ¹		Total Monetary Package	Straight Time Hourly Wage Rate	Vacation & Holiday Pay (12%) ¹	Total Employer Contributions * 1	Total Monetary Package	
"A" Foreman	117%	\$56.45	\$6.77	\$8.684	\$71.904	\$59.15	\$7.10	\$8.684	\$74.934	
"B" Foreman	110%	\$53.07	\$6.37	\$8.684	\$68.124	\$55.61	\$6.67	\$8.684	\$70.964	
Journeyman	100%	\$48.25	\$5.79	\$8.684	\$62.722	\$50.56	\$6.07	\$8.684	\$65.309	
1st Year Journeyman	90%	\$43.42	\$5.21	\$8.684	\$57.314	\$45.50	\$5.46	\$8.684	\$59.644	
Journeyman Welder ²	100%	\$48.15	\$5.78	\$8.684	\$62.614	\$50.46	\$6.06	\$8.684	\$65.204	
Welder ²	85%	\$40.93	\$4.91	\$8.684	\$54.524	\$42.89	\$5.15	\$8.684	\$56.724	
Material Man (Grandparented)	75%	\$36.19	\$4.34	\$8.684	\$49.214	\$37.92	\$4.55	\$8.684	\$51.154	
Material Man	50%	\$24.12	\$24.12 \$2.89 \$8.684 \$35.694 \$25.28 \$3.03 \$8.684						\$36.994	
Apprentices:										
4,801 - 6,400 Hours	80%	\$38.60	\$4.63	\$8.684	\$51.914	\$40.45	\$4.85	\$8.684	\$53.984	
3,201 - 4,800 Hours	70%	\$33.77	\$4.05	\$8.684	\$46.504	\$35.39	\$4.25	\$8.684	\$48.324	
1,601 - 3,200 Hours	60%	\$28.95	\$3.47	\$8.684	\$41.104	\$30.33	\$3.64	\$8.684	\$42.654	
0 - 1,600 Hours	50%	\$24.12	\$2.89	\$8.684	\$35.694	\$25.28	\$3.03	\$8.684	\$36.994	
Pre-Apprentice (After 800 Hours) ¹	40%	\$19.30	\$1.54	\$2.830	\$23.670	\$20.22	\$1.62	\$2.830	\$24.670	
Pre-Apprentice (First 800 Hours) ¹	40%	\$19.30	\$1.54	\$0.000	\$20.840	\$20.22	\$1.62	\$0.000	\$21.840	
Employer Contribution	ons		Octob	per 29, 2023		April 28, 2024				
Health Benefit Fund	W			\$2.83				\$2.83		
Pension	W			\$4.73				\$4.73		
Sheet Metal Apprenticeship Fund	W			\$0.59				\$0.59		
Rehabilitation Fund	W			\$0.04				\$0.04		
BCBCBTU Fund	W			\$0.05				\$0.05		
JA Plan	W			\$0.01				\$0.01		
Contract Administration Fund	W	\$0.13								
Sheet Metal Industry Fund ³	W		Ş	50.294				\$0.294		
D&A Society	W			\$0.01				\$0.01		
* Total Employer Contributions - Straigl	ht Time Hours		Ç	\$8.684		\$8.684				
* Total Employer Contributions - 1.5X C	Overtime Hours		(\$8.684				\$8.684		
* Total Employer Contributions - 2X Over	ertime Hours		Ç	8.684				\$8.684		

- 1. Pre-Apprentice Vacation & Holiday Pay is 8%. Employer Contributions do not apply. Health Contribution applies after 800 hours; for first 800 hours, the Employer will provide BC Medical.
- 2. Journeyperson Welder and Welder Classifications are not entitled to the tool allowance.
- 3. Sheet Metal Industry Fund includes GST.

		Octo	ber 29, 2023			Арі	il 28, 2024	
Employee Deductions	Hourly Dues	Local 280 Council Fund	Local 280 Promotion Fund	Rehabilitation Fund	Hourly Dues	Local 280 Council Fund	Local 280 Promotion Fund	Rehabilitation Fund
	W	W	W	W	W	W	W	W
All Classes other than Pre-Apprentice	\$0.25	\$0.12	\$0.03	\$0.04	\$0.25	\$0.12	\$0.03	\$0.04
Pre-Apprentice Classifications	\$0.25	n/a	n/a	n/a	\$0.25	n/a	n/a	n/a
	T	Total Employee Deductions			Total Employee Deductions			
	Straight Time Hours	1.5X Overtime Hours	2X Overtime Hours		Straight Time Hours	1.5X Overtime Hours	2X Overtime Hours	
All Classes other than Pre-Apprentice	\$0.44	\$0.44	\$0.44		\$0.44	\$0.44	\$0.44	•
Pre-Apprentice Classifications	\$0.25	\$0.25	\$0.25		\$0.25	\$0.25	\$0.25	

Employer Contributions and Employee Deductions marked "E" paid/deducted based on hours Earned Employer Contributions and Employee Deductions marked "W" paid/deducted based on hours Worked *Hourly Dues increase to \$0.25 effective July 1, 2023



Sheet Metal Workers Local 280 Standard Agreement - PLA Rates

				Apri	il 28, 2024			April 28, 2024 - LNG Canada <u>Only</u>				
Breakdown of Monetary	[,] Package		Straight Time Hourly Wage Rate	Vacation & Holiday Pay (12%) ¹	Total Employer Contributions * 1	Total Monetary Package	Straight Time Hourly Wage Rate	Vacation & Holiday Pay (12%) ¹	Total Employer Contributions * 1	Total Monetary Package		
"A" Foreperson	117%		\$59.15	\$7.10	\$8.684	\$74.934	\$66.25	\$7.95	\$9.512	\$83.712		
"B" Foreperson	110%		\$55.61	\$6.67	\$8.684	\$70.964	\$62.29	\$7.47	\$9.512	\$79.272		
Journeyman	100%		\$50.56	\$6.07	\$8.684	\$65.309	\$56.62	\$6.80	\$9.512	\$72.931		
1st Year Journeyperson	90%		\$45.50	\$5.46	\$8.684	\$59.644	\$50.96	\$6.12	\$9.512	\$66.592		
Journeyperson Welder ²	100%		\$50.46	\$6.06	\$8.684	\$65.204	\$56.52	\$6.78	\$9.512	\$72.812		
Welder ²	85%		\$42.89	\$5.15	\$8.684	\$56.724	\$48.04	\$5.76	\$9.512	\$63.312		
Material Handler (Grandparented)	75%		\$37.92	\$4.55	\$8.684	\$51.154	\$42.47	\$5.10	\$9.512	\$57.082		
Material Handler	50%		\$25.28	\$3.03	\$8.684	\$36.994	\$28.31	\$3.40	\$9.512	\$41.222		
Apprentices:								\$28.31 \$3.40 \$9.512				
4,801 - 6,400 Hours	80%		\$40.45	\$4.85	\$8.684	\$53.984	\$45.30	\$60.252				
3,201 - 4,800 Hours	70%		\$35.39	\$4.25	\$8.684	\$48.324	\$39.64	\$4.76	\$9.512	\$53.912		
1,601 - 3,200 Hours	60%		\$30.33	\$3.64	\$8.684	\$42.654	\$33.97	\$4.08	\$9.512	\$47.562		
0 - 1,600 Hours	50%		\$25.28	\$3.03	\$8.684	\$36.994	\$28.31	\$3.40	\$9.512	\$41.222		
Pre-Apprentice (After 800 Hours) ¹	40%		\$20.22	\$1.62	\$2.830	\$24.670	\$22.65	\$1.81	\$2.830	\$27.290		
Pre-Apprentice (First 800 Hours) ¹	40%		\$20.22	\$1.62	\$0.000	\$21.840	\$22.65	\$1.81	\$0.000	\$24.460		
Employer Contribut	ions			Apri	il 28, 2024		April 28, 2024 - LNG Canada Only					
Health Benefit Fund	W	W			\$2.83				\$2.83			
Pension	W	E			\$4.73				\$4.73			
Sheet Metal Apprenticeship Fund	W	W			\$0.59				\$0.59			
Rehabilitation Fund	W	W			\$0.04				\$0.04			
BCBCBTU Fund	W	W			\$0.05				\$0.05			
JA Plan	W	W			\$0.01				\$0.01			
Contract Administration Fund	W	W	\$0.13									
Sheet Metal Industry Fund ³	W	W		Ş	\$0.294				\$0.294			
D&A Society	W	W			\$0.01				\$0.01			
* Total Employer Contributions - 1X (SA); 1.175X (LNG)	Hours	\$8.684				\$9.512					
* Total Employer Contributions - 1.5X (S	SA); 1.75X (LNG)	OT Hours		\$	11.049			\$	12.232			
* Total Employer Contributions - 2X OT	Hours			\$	13.414			\$	13.414			

^{1.} Pre-Apprentice - Vacation & Holiday Pay is 8%. Employer Contributions do not apply. Health Contribution applies after 800 hours; for first 800 hours, the Employer will provide BC Medical.

^{2.} Journeyperson Welder and Welder Classifications are not entitled to the tool allowance.

^{3.} Sheet Metal Industry Fund includes GST.

		April 28, 2024									
Employee Deductions		Hourly Dues	Local 280 Council Fund	Local 280 Promotion Fund	Rehabilitation Fund						
		W	W	W	W						
II Classes other than Pre-Apprentice		\$0.25	\$0.12	\$0.03	\$0.04						
Pre-Apprentice Classifications		\$0.25	n/a	n/a	n/a						
		Te	otal Employee Ded	uctions							
		Straight Time Hours	1.5X Overtime Hours	2X Overtime Hours							
All Classes other than Pre-Apprentice		\$0.44	\$0.44	\$0.44							
Pre-Apprentice Classifications		\$0.25	\$0.25	\$0.25							

Employer Contributions and Employee Deductions marked "E" paid/deducted based on hours Earned Employer Contributions and Employee Deductions marked "W" paid/deducted based on hours Worked *Hourly Dues increase to \$0.25 effective July 1, 2023



Steel Erection Agreement - <u>LNG Canada Project ONLY</u> Schedule "A": Rates of Pay

		29-Oct-23			28-Apr-24	
	Wages	Holiday Pay (12%)	Wages & HP	Wages	Holiday Pay (12%)	Wages & HP
Group #1 - Crane Operator Rates - Conventional						
Under 20 Ton	\$55.41	\$6.65	\$62.06	\$57.48	\$6.90	\$64.38
20 - 50 Ton	\$56.46	\$6.78	\$63.24	\$58.58	\$7.03	\$65.61
51-99 Ton	\$57.04	\$6.84	\$63.88	\$59.18	\$7.10	\$66.28
100-149 Ton	\$57.61	\$6.91	\$64.52	\$59.77	\$7.17	\$66.94
150-199 Ton	\$58.21	\$6.99	\$65.20	\$60.39	\$7.25	\$67.64
200-249 Ton	\$58.81	\$7.06	\$65.87	\$61.03	\$7.32	\$68.35
250-299 Ton	\$59.34	\$7.12	\$66.46	\$61.57	\$7.39	\$68.96
300-349 Ton	\$61.33	\$7.36	\$68.69	\$63.65	\$7.64	\$71.29
350-300 Ton	\$63.32	\$7.60	\$70.92	\$65.72	\$7.89	\$73.61
400-449 Ton	\$65.28	\$7.83	\$73.11	\$67.76	\$8.13	\$75.89
450-499 Ton	\$67.26	\$8.07	\$75.33	\$69.81	\$8.38	\$78.19
Group #2 - Crane Operator Rates - Hydraulic						
Under 20 Ton	\$54.11	\$6.49	\$60.60	\$56.13	\$6.74	\$62.87
20 - 50 Ton	\$55.18	\$6.62	\$61.80	\$57.25	\$6.87	\$64.12
51-99 Ton	\$55.75	\$6.69	\$62.44	\$57.85	\$6.94	\$64.79
100-149 Ton	\$56.35	\$6.76	\$63.11	\$58.46	\$7.02	\$65.48
150-199 Ton	\$56.94	\$6.83	\$63.77	\$59.08	\$7.09	\$66.17
200-249 Ton	\$57.93	\$6.95	\$64.88	\$60.10	\$7.21	\$67.31
250-299 Ton	\$58.89	\$7.07	\$65.96	\$61.11	\$7.33	\$68.44
300-349 Ton	\$60.85	\$7.30	\$68.15	\$63.15	\$7.58	\$70.73
350-399 Ton	\$62.76	\$7.53	\$70.29	\$65.14	\$7.82	\$72.96
400-449 Ton	\$64.72	\$7.77	\$72.49	\$67.18	\$8.06	\$75.24
450-499 Ton	\$66.67	\$8.00	\$74.67	\$69.20	\$8.30	\$77.50

Schedule of Total Employer/Employee Contributions

	29-Oct-23	28-Apr-24
Employer Contributions		
Benefits Plan	\$2.85	\$2.90
Pension Plan	\$6.80	\$6.90
IUOETA Local 115 Training Association	\$0.85	\$0.85
Tool Allowance Fund	\$0.06	\$0.06
Rehabilitation Fund	\$0.04	\$0.04
Jurisdictional Assignment Plan Fund	\$0.01	\$0.01
OE Advancement Fund	\$0.17	\$0.17
CLR Contract Administration Fund	\$0.13	\$0.13
Mobile Crane Owners Association Fund ¹	n/a	n/a
BCBCBTU Fund	\$0.05	\$0.05
D&A Society	\$0.01	\$0.01
Total Employer Contributions	\$10.97	\$11.12
Employee Deductions		
Working Dues	\$1.16	\$1.20
BCBT Fund	\$0.07	\$0.07
Canadian Building Trades Fund	\$0.01	\$0.01
Coalition of BC Building Trades Fund	n/a	n/a
Rehabilitation Fund	\$0.04	\$0.04
Total Employee Deductions	\$1.28	\$1.32
Total Remittances		
Total Remittance ST	\$12.25	\$12.44
Total Remittance 1.5X	\$15.650	\$15.890
Total Remittance 2X	\$19.05	\$19.34

^{1.} Effective Oct 4, 2016 the Mobile Crane Owners Association Fund has been suspended.



Steel Erection Agreement

		29-Oct-23			28-Apr-24			
	Magas	Holiday Pay	Wages &	Magas	Holiday Pay	Wages &		
	\$49.47 \$50.41 \$50.93 \$51.44 \$51.97 \$52.51 \$52.98 \$54.76 \$56.54 \$58.29 \$60.05 \$48.31 \$49.27 \$49.78 \$50.31 \$50.84 \$51.72 \$52.58 \$54.33 \$56.04 \$57.79 \$59.53	(12%)	HP	Wages	(12%)	HP		
Group #1 - Crane Operator Rates - Conventional								
Under 20 Ton	\$49.47	\$5.94	\$55.41	\$51.32	\$6.16	\$57.48		
20 - 50 Ton	\$50.41	\$6.05	\$56.46	\$52.30	\$6.28	\$58.58		
51-99 Ton	\$50.93	\$6.11	\$57.04	\$52.84	\$6.34	\$59.18		
100-149 Ton	\$51.44	\$6.17	\$57.61	\$53.37	\$6.40	\$59.77		
150-199 Ton	\$51.97	\$6.24	\$58.21	\$53.92	\$6.47	\$60.39		
200-249 Ton	\$52.51	\$6.30	\$58.81	\$54.49	\$6.54	\$61.03		
250-299 Ton	\$52.98	\$6.36	\$59.34	\$54.97	\$6.60	\$61.57		
300-349 Ton	\$54.76	\$6.57	\$61.33	\$56.83	\$6.82	\$63.65		
350-300 Ton	\$56.54	\$6.78	\$63.32	\$58.68	\$7.04	\$65.72		
400-449 Ton	\$58.29	\$6.99	\$65.28	\$60.50	\$7.26	\$67.76		
450-499 Ton	\$60.05	\$7.21	\$67.26	\$62.33	\$7.48	\$69.81		
Group #2 - Crane Operator Rates - Hydraulic								
Under 20 Ton	\$48.31	\$5.80	\$54.11	\$50.12	\$6.01	\$56.13		
20 - 50 Ton	\$49.27	\$5.91	\$55.18	\$51.12	\$6.13	\$57.25		
51-99 Ton	\$49.78	\$5.97	\$55.75	\$51.65	\$6.20	\$57.85		
100-149 Ton	\$50.31	\$6.04	\$56.35	\$52.20	\$6.26	\$58.46		
150-199 Ton	\$50.84	\$6.10	\$56.94	\$52.75	\$6.33	\$59.08		
200-249 Ton	\$51.72	\$6.21	\$57.93	\$53.66	\$6.44	\$60.10		
250-299 Ton	\$52.58	\$6.31	\$58.89	\$54.56	\$6.55	\$61.11		
300-349 Ton	\$54.33	\$6.52	\$60.85	\$56.38	\$6.77	\$63.15		
350-399 Ton	\$56.04	\$6.72	\$62.76	\$58.16	\$6.98	\$65.14		
400-449 Ton	\$57.79	\$6.93	\$64.72	\$59.98	\$7.20	\$67.18		
450-499 Ton	\$59.53	\$7.14	\$66.67	\$61.79	\$7.41	\$69.20		

Schedule of Total Employer/Employee Contributions

	29-Oct-23	28-Apr-24
Employer Contributions	-	Employer Contributions
Benefits Plan	\$2.85	\$2.90
Pension Plan	\$6.80	\$6.90
IUOETA Local 115 Training Association	\$0.85	\$0.85
Tool Allowance Fund	\$0.06	\$0.06
Rehabilitation Fund	\$0.04	\$0.04
Jurisdictional Assignment Plan Fund	\$0.01	\$0.01
OE Advancement Fund	\$0.17	\$0.17
CLR Contract Administration Fund	\$0.13	\$0.13
Mobile Crane Owners Association Fund ¹	n/a	n/a
BCBCBTU Fund	\$0.05	\$0.05
D&A Society	\$0.01	\$0.01
Total Employer Contributions	\$10.97	\$11.12
Employee Deductions		Employee Deductions
Working Dues	\$1.03	\$1.07
BCBT Fund	\$0.07	\$0.07
Canadian Building Trades Fund	\$0.01	\$0.01
Coalition of BC Building Trades Fund	n/a	n/a
Rehabilitation Fund	\$0.04	\$0.04
Total Employee Deductions	\$1.15	\$1.19
Total Remittances		Total Remittances
Total Remittance ST	\$12.12	\$12.31
Total Remittance 1.5X	\$15.52	\$15.76
Total Remittance 2X	\$18.92	\$19.21

^{1.} Effective Oct 4, 2016 the Mobile Crane Owners Association Fund has been suspended.

Teamsters - CI Wage Schedule - 2023-2026 - 28 April 2024

Schedule "A1"

Minimum Straight Time Hourly Wage Rates and Breakdown of Monetary Package
Inside Lower Mainland/Fraser Valley

Effective: April 28, 2024

						Emp	loyer Contribu	tions				•
Group Number	Minimum ST Hourly Wage Rate	Vacation/ Holiday Pay (8%)	H/W Plan	Pension	CLR Dues	CIRP	D&A Society	JAPlan	BCBCBTU Fund	Training Trust Fund	BRL Fund	Total Package
1	\$37.60	\$3.01	\$3.20	\$5.38	\$0.13	\$0.04	\$0.01	\$0.01	\$0.05	\$0.52	\$0.10	\$50.04
2	\$36.34	\$2.91	\$3.20	\$5.38	\$0.13	\$0.04	\$0.01	\$0.01	\$0.05	\$0.52	\$0.10	\$48.69
3	\$35.97	\$2.88	\$3.20	\$5.38	\$0.13	\$0.04	\$0.01	\$0.01	\$0.05	\$0.52	\$0.10	\$48.29
4	\$35.78	\$2.86	\$3.20	\$5.38	\$0.13	\$0.04	\$0.01	\$0.01	\$0.05	\$0.52	\$0.10	\$48.08
5	\$35.60	\$2.85	\$3.20	\$5.38	\$0.13	\$0.04	\$0.01	\$0.01	\$0.05	\$0.52	\$0.10	\$47.89
6	\$35.49	\$2.84	\$3.20	\$5.38	\$0.13	\$0.04	\$0.01	\$0.01	\$0.05	\$0.52	\$0.10	\$47.77
7	\$35.22	\$2.82	\$3.20	\$5.38	\$0.13	\$0.04	\$0.01	\$0.01	\$0.05	\$0.52	\$0.10	\$47.48
8	\$34.93	\$2.79	\$3.20	\$5.38	\$0.13	\$0.04	\$0.01	\$0.01	\$0.05	\$0.52	\$0.10	\$47.16
9	\$28.41	\$2.27	\$3.20	\$5.38	\$0.13	\$0.04	\$0.01	\$0.01	\$0.05	\$0.52	\$0.10	\$40.12

Effective: October 29, 2023

						Emp	loyer Contribu	tions				
Group Number	Minimum ST Hourly Wage Rate	Vacation/ Holiday Pay (8%)	H/W Plan	Pension	CLR Dues	CIRP	D&A Society	JAPlan	BCBCBTU Fund	Training Trust Fund	BRL Fund	Total Package
1	\$36.10	\$2.89	\$3.20	\$5.38	\$0.13	\$0.04	\$0.01	\$0.01	\$0.05	\$0.52	\$0.10	\$48.42
2	\$35.52	\$2.84	\$3.20	\$5.38	\$0.13	\$0.04	\$0.01	\$0.01	\$0.05	\$0.52	\$0.10	\$47.80
3	\$35.16	\$2.81	\$3.20	\$5.38	\$0.13	\$0.04	\$0.01	\$0.01	\$0.05	\$0.52	\$0.10	\$47.41
4	\$34.97	\$2.80	\$3.20	\$5.38	\$0.13	\$0.04	\$0.01	\$0.01	\$0.05	\$0.52	\$0.10	\$47.21
5	\$34.79	\$2.78	\$3.20	\$5.38	\$0.13	\$0.04	\$0.01	\$0.01	\$0.05	\$0.52	\$0.10	\$47.01
6	\$34.68	\$2.77	\$3.20	\$5.38	\$0.13	\$0.04	\$0.01	\$0.01	\$0.05	\$0.52	\$0.10	\$46.89
7	\$34.42	\$2.75	\$3.20	\$5.38	\$0.13	\$0.04	\$0.01	\$0.01	\$0.05	\$0.52	\$0.10	\$46.61
8	\$34.14	\$2.73	\$3.20	\$5.38	\$0.13	\$0.04	\$0.01	\$0.01	\$0.05	\$0.52	\$0.10	\$46.31
9	\$27.77	\$2.22	\$3.20	\$5.38	\$0.13	\$0.04	\$0.01	\$0.01	\$0.05	\$0.52	\$0.10	\$39.43

Schedule "A2"

Minimum Straight Time Hourly Wage Rates and Breakdown of Monetary Package
Outside Lower Mainland/Fraser Valley

Effective: April 28, 2024

						Emp	loyer Contribu	tions				
Group Number	Minimum ST Hourly Wage Rate	Vacation/ Holiday Pay (8%)	H/W Plan	Pension	CLR Dues	CIRP	D&A Society	JAPlan	BCBCBTU Fund	Training Trust Fund	BRL Fund	Total Package
1	\$36.47	\$2.92	\$3.20	\$5.38	\$0.13	\$0.04	\$0.01	\$0.01	\$0.05	\$0.52	\$0.10	\$48.82
2	\$35.21	\$2.82	\$3.20	\$5.38	\$0.13	\$0.04	\$0.01	\$0.01	\$0.05	\$0.52	\$0.10	\$47.47
3	\$34.85	\$2.79	\$3.20	\$5.38	\$0.13	\$0.04	\$0.01	\$0.01	\$0.05	\$0.52	\$0.10	\$47.08
4	\$34.66	\$2.77	\$3.20	\$5.38	\$0.13	\$0.04	\$0.01	\$0.01	\$0.05	\$0.52	\$0.10	\$46.87
5	\$34.46	\$2.76	\$3.20	\$5.38	\$0.13	\$0.04	\$0.01	\$0.01	\$0.05	\$0.52	\$0.10	\$46.66
6	\$34.36	\$2.75	\$3.20	\$5.38	\$0.13	\$0.04	\$0.01	\$0.01	\$0.05	\$0.52	\$0.10	\$46.55
7	\$34.10	\$2.73	\$3.20	\$5.38	\$0.13	\$0.04	\$0.01	\$0.01	\$0.05	\$0.52	\$0.10	\$46.27
8	\$33.83	\$2.71	\$3.20	\$5.38	\$0.13	\$0.04	\$0.01	\$0.01	\$0.05	\$0.52	\$0.10	\$45.98
9	\$27.52	\$2.20	\$3.20	\$5.38	\$0.13	\$0.04	\$0.01	\$0.01	\$0.05	\$0.52	\$0.10	\$39.16

Effective: October 29, 2023

				Employer Contributions									
Group Number	Minimum ST Hourly Wage Rate	Vacation/ Holiday Pay (8%)	H/W Plan	Pension	CLR Dues	CIRP	D&A Society	JAPlan	BCBCBTU Fund	Training Trust Fund	BRL Fund	Total Package	
1	\$35.00	\$2.80	\$3.20	\$5.38	\$0.13	\$0.04	\$0.01	\$0.01	\$0.05	\$0.52	\$0.10	\$47.24	
2	\$34.41	\$2.75	\$3.20	\$5.38	\$0.13	\$0.04	\$0.01	\$0.01	\$0.05	\$0.52	\$0.10	\$46.60	
3	\$34.06	\$2.72	\$3.20	\$5.38	\$0.13	\$0.04	\$0.01	\$0.01	\$0.05	\$0.52	\$0.10	\$46.22	
4	\$33.87	\$2.71	\$3.20	\$5.38	\$0.13	\$0.04	\$0.01	\$0.01	\$0.05	\$0.52	\$0.10	\$46.02	
5	\$33.68	\$2.69	\$3.20	\$5.38	\$0.13	\$0.04	\$0.01	\$0.01	\$0.05	\$0.52	\$0.10	\$45.81	
6	\$33.58	\$2.69	\$3.20	\$5.38	\$0.13	\$0.04	\$0.01	\$0.01	\$0.05	\$0.52	\$0.10	\$45.71	
7	\$33.33	\$2.67	\$3.20	\$5.38	\$0.13	\$0.04	\$0.01	\$0.01	\$0.05	\$0.52	\$0.10	\$45.44	
8	\$33.06	\$2.64	\$3.20	\$5.38	\$0.13	\$0.04	\$0.01	\$0.01	\$0.05	\$0.52	\$0.10	\$45.14	
9	\$26.90	\$2.15	\$3.20	\$5.38	\$0.13	\$0.04	\$0.01	\$0.01	\$0.05	\$0.52	\$0.10	\$38.49	

Schedule "B1"

Employer Contributions and Employee Deductions
Province Wide

Schedule "B1" shall apply to all Commercial/Institutional Projects, province-wide

Employer Contributions	April 30, 2023	May 28, 2023	October 29, 2023	April 28, 2024	May 4, 2025
Health & Welfare Plan	\$3.10	\$3.20	\$3.20	\$3.20	\$3.20
Pension Plan	\$4.88	\$5.38	\$5.38	\$5.38	\$5.38
CLR Dues	\$0.13	\$0.13	\$0.13	\$0.13	\$0.13
Construction Industry Rehab Plan (CIRP)	\$0.04	\$0.04	\$0.04	\$0.04	\$0.04
Drug & Alcohol Policy Fund (D&A)	\$0.01	\$0.01	\$0.01	\$0.01	\$0.01
Jurisdictional Assignment Plan (JAPlan)	\$0.01	\$0.01	\$0.01	\$0.01	\$0.01
BCBCBTU Fund	\$0.05	\$0.05	\$0.05	\$0.05	\$0.05
Training Trust Fund	\$0.32	\$0.52	\$0.52	\$0.52	\$0.52
Building, Recreation & Legal Fund	\$0.10	\$0.10	\$0.10	\$0.10	\$0.10
Total Employer Contributions	\$8.64	\$9.44	\$9.44	\$9.44	\$9.44
Employee Deductions					
CIRP	\$0.04	\$0.04	\$0.04	\$0.04	\$0.04
Working Dues	\$0.75	\$0.75	\$0.75	\$0.75	\$0.75
BCYT Fund	\$0.10	\$0.10	\$0.10	\$0.10	\$0.10
Total Employee Deductions	\$0.89	\$0.89	\$0.89	\$0.89	\$0.89
Total Employer Hourly Remittances: ST	\$9.53	\$10.33	\$10.33	\$10.33	\$10.33
1.5X OT	\$9.53	\$10.33	\$10.33	\$10.33	\$10.33
2x OT	\$9.53	\$10.33	\$10.33	\$10.33	\$10.33

Notes:

All funds calculated using hours worked

Employer contributions to the Pension Plan for employee(s) classified as Warehouse Trainee Class IV shall be 80% of the required amount

Schedule "B2"

Employer Contributions & Employee Deductions – Dependant Contractors

Province Wide

Schedule "B2" shall apply to dependant contractors on all Commercial/institutional projects province-wide.

Employer Contributions		April 30, 2023	May 28, 2023	October 29, 2023	April 28, 2024	May 4, 2025
CLR Dues		\$0.13	\$0.13	\$0.13	\$0.13	\$0.13
Construction Industry Rehab Plan (CIRP)		\$0.04	\$0.04	\$0.04	\$0.04	\$0.04
Drug & Alcohol Policy Fund (D&A)		\$0.01	\$0.01	\$0.01	\$0.01	\$0.01
BCBCBTU Fund		\$0.05	\$0.05	\$0.05	\$0.05	\$0.05
Training Trust Fund		\$0.32	\$0.52	\$0.52	\$0.52	\$0.52
Building, Recreation & Legal Fund		\$0.10	\$0.10	\$0.10	\$0.10	\$0.10
Total Employer Contributions		\$0.65	\$0.85	\$0.85	\$0.85	\$0.85
Employee Deductions						
CIRP		\$0.04	\$0.04	\$0.04	\$0.04	\$0.04
Working Dues		\$0.75	\$0.75	\$0.75	\$0.75	\$0.75
BCYT Fund		\$0.10	\$0.10	\$0.10	\$0.10	\$0.10
Total Employee Deductions		\$0.89	\$0.89	\$0.89	\$0.89	\$0.89
Total Employer Hourly Remittances:	ST	\$1.54	\$1.74	\$1.74	\$1.74	\$1.74
	1.5X OT	\$1.54	\$1.74	\$1.74	\$1.74	\$1.74
	2x OT	\$1.54	\$1.74	\$1.74	\$1.74	\$1.74

Notes:

Pension Plan is calculated as hours earned, all other funds calculated using hours worked

Employer contributions to the Pension Plan for employee(s) classified as Warehouse Trainee Class IV shall be 80% of the required amount



Schedule "A2"

Minimum Straight Time Hourly Wage Rates and Breakdown of Monetary Package
Outside Lower Mainland/Fraser Valley

Effective: April 28, 2024 LNG Canada Project ONLY

				Employer Contributions										
Group Number	Minimum ST Hourly Wage Rate	Vacation/ Holiday Pay (12%)	H&W Plan	Pension	CLR Dues	CIRP	D&A Society	JA Plan	BCBCBTU Fund	Training Trust Fund	BRL Fund	Total Package		
1	47.37	\$5.68	\$3.20	\$6.25	\$0.13	\$0.04	\$0.01	\$0.01	\$0.05	\$0.52	\$0.10	\$63.36		
2	45.73	\$5.49	\$3.20	\$6.25	\$0.13	\$0.04	\$0.01	\$0.01	\$0.05	\$0.52	\$0.10	\$61.53		
3	45.23	\$5.43	\$3.20	\$6.25	\$0.13	\$0.04	\$0.01	\$0.01	\$0.05	\$0.52	\$0.10	\$60.97		
4	44.79	\$5.37	\$3.20	\$6.25	\$0.13	\$0.04	\$0.01	\$0.01	\$0.05	\$0.52	\$0.10	\$60.47		
5	44.62	\$5.35	\$3.20	\$6.25	\$0.13	\$0.04	\$0.01	\$0.01	\$0.05	\$0.52	\$0.10	\$60.28		
6	44.58	\$5.35	\$3.20	\$6.25	\$0.13	\$0.04	\$0.01	\$0.01	\$0.05	\$0.52	\$0.10	\$60.24		
7	44.03	\$5.28	\$3.20	\$6.25	\$0.13	\$0.04	\$0.01	\$0.01	\$0.05	\$0.52	\$0.10	\$59.62		
8	43.64	\$5.24	\$3.20	\$6.25	\$0.13	\$0.04	\$0.01	\$0.01	\$0.05	\$0.52	\$0.10	\$59.19		
9	35.01	\$4.20	\$3.20	\$6.25	\$0.13	\$0.04	\$0.01	\$0.01	\$0.05	\$0.52	\$0.10	\$49.52		

Effective: October 29, 2023 LNG Canada Project ONLY

				Employer Contributions									
Group Number	Minimum ST Hourly Wage Rate	Vacation/ Holiday Pay (12%)	H&W Plan	Pension	CLR Dues	CIRP	D&A Society	JA Plan	BCBCBTU Fund	Training Trust Fund	BRL Fund	Total Package	
1	45.54	\$5.46	\$3.20	\$6.25	\$0.13	\$0.04	\$0.01	\$0.01	\$0.05	\$0.52	\$0.10	\$61.31	
2	44.73	\$5.37	\$3.20	\$6.25	\$0.13	\$0.04	\$0.01	\$0.01	\$0.05	\$0.52	\$0.10	\$60.41	
3	44.24	\$5.31	\$3.20	\$6.25	\$0.13	\$0.04	\$0.01	\$0.01	\$0.05	\$0.52	\$0.10	\$59.86	
4	43.80	\$5.26	\$3.20	\$6.25	\$0.13	\$0.04	\$0.01	\$0.01	\$0.05	\$0.52	\$0.10	\$59.37	
5	43.65	\$5.24	\$3.20	\$6.25	\$0.13	\$0.04	\$0.01	\$0.01	\$0.05	\$0.52	\$0.10	\$59.20	
6	43.60	\$5.23	\$3.20	\$6.25	\$0.13	\$0.04	\$0.01	\$0.01	\$0.05	\$0.52	\$0.10	\$59.14	
7	43.06	\$5.17	\$3.20	\$6.25	\$0.13	\$0.04	\$0.01	\$0.01	\$0.05	\$0.52	\$0.10	\$58.54	
8	42.68	\$5.12	\$3.20	\$6.25	\$0.13	\$0.04	\$0.01	\$0.01	\$0.05	\$0.52	\$0.10	\$58.11	
9	34.25	\$4.11	\$3.20	\$6.25	\$0.13	\$0.04	\$0.01	\$0.01	\$0.05	\$0.52	\$0.10	\$48.67	



Schedule "A1"

Minimum Straight Time Hourly Wage Rates and Breakdown of Monetary Package
Inside Lower Mainland/Fraser Valley

Effective	April 28	, 2024		Employer Contributions								
Group Number	Minimum ST Hourly Wage Rate	Vacation/ Holiday Pay (12%)	H/W Plan	Pension	CLR Dues	CIRP	D&A Society	JA Plan	BCBCBTU Fund	Training Trust Fund	BRL Fund	Total Package
1	\$43.06	\$5.17	\$3.20	\$6.25	\$0.13	\$0.04	\$0.01	\$0.01	\$0.05	\$0.52	\$0.10	\$58.53
2	\$41.57	\$4.99	\$3.20	\$6.25	\$0.13	\$0.04	\$0.01	\$0.01	\$0.05	\$0.52	\$0.10	\$56.87
3	\$41.13	\$4.94	\$3.20	\$6.25	\$0.13	\$0.04	\$0.01	\$0.01	\$0.05	\$0.52	\$0.10	\$56.38
4	\$40.73	\$4.89	\$3.20	\$6.25	\$0.13	\$0.04	\$0.01	\$0.01	\$0.05	\$0.52	\$0.10	\$55.93
5	\$40.58	\$4.87	\$3.20	\$6.25	\$0.13	\$0.04	\$0.01	\$0.01	\$0.05	\$0.52	\$0.10	\$55.76
6	\$40.53	\$4.86	\$3.20	\$6.25	\$0.13	\$0.04	\$0.01	\$0.01	\$0.05	\$0.52	\$0.10	\$55.70
7	\$40.07	\$4.81	\$3.20	\$6.25	\$0.13	\$0.04	\$0.01	\$0.01	\$0.05	\$0.52	\$0.10	\$55.19
8	\$39.72	\$4.77	\$3.20	\$6.25	\$0.13	\$0.04	\$0.01	\$0.01	\$0.05	\$0.52	\$0.10	\$54.80
9	\$31.87	\$3.82	\$3.20	\$6.25	\$0.13	\$0.04	\$0.01	\$0.01	\$0.05	\$0.52	\$0.10	\$46.00

Effective	October 2	29, 2023				Emp	loyer Contribu	tions				
Group Number	Minimum ST Hourly Wage Rate	Vacation/ Holiday Pay (12%)	H/W Plan	Pension	CLR Dues	CIRP	D&A Society	JA Plan	BCBCBTU Fund	Training Trust Fund	BRL Fund	Total Package
1	\$41.40	\$4.97	\$3.20	\$6.25	\$0.13	\$0.04	\$0.01	\$0.01	\$0.05	\$0.52	\$0.10	\$56.67
2	\$40.66	\$4.88	\$3.20	\$6.25	\$0.13	\$0.04	\$0.01	\$0.01	\$0.05	\$0.52	\$0.10	\$55.85
3	\$40.23	\$4.83	\$3.20	\$6.25	\$0.13	\$0.04	\$0.01	\$0.01	\$0.05	\$0.52	\$0.10	\$55.37
4	\$39.84	\$4.78	\$3.20	\$6.25	\$0.13	\$0.04	\$0.01	\$0.01	\$0.05	\$0.52	\$0.10	\$54.93
5	\$39.70	\$4.76	\$3.20	\$6.25	\$0.13	\$0.04	\$0.01	\$0.01	\$0.05	\$0.52	\$0.10	\$54.77
6	\$39.65	\$4.76	\$3.20	\$6.25	\$0.13	\$0.04	\$0.01	\$0.01	\$0.05	\$0.52	\$0.10	\$54.72
7	\$39.19	\$4.70	\$3.20	\$6.25	\$0.13	\$0.04	\$0.01	\$0.01	\$0.05	\$0.52	\$0.10	\$54.20
8	\$38.85	\$4.66	\$3.20	\$6.25	\$0.13	\$0.04	\$0.01	\$0.01	\$0.05	\$0.52	\$0.10	\$53.82
9	\$31.17	\$3.74	\$3.20	\$6.25	\$0.13	\$0.04	\$0.01	\$0.01	\$0.05	\$0.52	\$0.10	\$45.22

Minimum Straight Time Hourly Wage Rates and Breakdown of Monetary Package
Outside Lower Mainland/Fraser Valley

Effective	April 28	, 2024		Employer Contributions								
Group Number	Minimum ST Hourly Wage Rate	Vacation/ Holiday Pay (12%)	H/W Plan	Pension	CLR Dues	CIRP	D&A Society	JA Plan	BCBCBTU Fund	Training Trust Fund	BRL Fund	Total Package
1	\$42.30	\$5.08	\$3.20	\$6.25	\$0.13	\$0.04	\$0.01	\$0.01	\$0.05	\$0.52	\$0.10	\$57.68
2	\$40.83	\$4.90	\$3.20	\$6.25	\$0.13	\$0.04	\$0.01	\$0.01	\$0.05	\$0.52	\$0.10	\$56.04
3	\$40.38	\$4.85	\$3.20	\$6.25	\$0.13	\$0.04	\$0.01	\$0.01	\$0.05	\$0.52	\$0.10	\$55.54
4	\$39.99	\$4.80	\$3.20	\$6.25	\$0.13	\$0.04	\$0.01	\$0.01	\$0.05	\$0.52	\$0.10	\$55.10
5	\$39.84	\$4.78	\$3.20	\$6.25	\$0.13	\$0.04	\$0.01	\$0.01	\$0.05	\$0.52	\$0.10	\$54.93
6	\$39.80	\$4.78	\$3.20	\$6.25	\$0.13	\$0.04	\$0.01	\$0.01	\$0.05	\$0.52	\$0.10	\$54.89
7	\$39.31	\$4.72	\$3.20	\$6.25	\$0.13	\$0.04	\$0.01	\$0.01	\$0.05	\$0.52	\$0.10	\$54.34
8	\$38.96	\$4.68	\$3.20	\$6.25	\$0.13	\$0.04	\$0.01	\$0.01	\$0.05	\$0.52	\$0.10	\$53.95
9	\$31.26	\$3.75	\$3.20	\$6.25	\$0.13	\$0.04	\$0.01	\$0.01	\$0.05	\$0.52	\$0.10	\$45.32

Effective	October 2	29, 2023				Emp	loyer Contribu	tions				
Group Number	Minimum ST Hourly Wage Rate	Vacation/ Holiday Pay (12%)	H/W Plan	Pension	CLR Dues	CIRP	D&A Society	JA Plan	BCBCBTU Fund	Training Trust Fund	BRL Fund	Total Package
1	\$40.66	\$4.88	\$3.20	\$6.25	\$0.13	\$0.04	\$0.01	\$0.01	\$0.05	\$0.52	\$0.10	\$55.85
2	\$39.94	\$4.79	\$3.20	\$6.25	\$0.13	\$0.04	\$0.01	\$0.01	\$0.05	\$0.52	\$0.10	\$55.04
3	\$39.50	\$4.74	\$3.20	\$6.25	\$0.13	\$0.04	\$0.01	\$0.01	\$0.05	\$0.52	\$0.10	\$54.55
4	\$39.11	\$4.69	\$3.20	\$6.25	\$0.13	\$0.04	\$0.01	\$0.01	\$0.05	\$0.52	\$0.10	\$54.11
5	\$38.97	\$4.68	\$3.20	\$6.25	\$0.13	\$0.04	\$0.01	\$0.01	\$0.05	\$0.52	\$0.10	\$53.96
6	\$38.93	\$4.67	\$3.20	\$6.25	\$0.13	\$0.04	\$0.01	\$0.01	\$0.05	\$0.52	\$0.10	\$53.91
7	\$38.45	\$4.61	\$3.20	\$6.25	\$0.13	\$0.04	\$0.01	\$0.01	\$0.05	\$0.52	\$0.10	\$53.37
8	\$38.11	\$4.57	\$3.20	\$6.25	\$0.13	\$0.04	\$0.01	\$0.01	\$0.05	\$0.52	\$0.10	\$52.99
9	\$30.58	\$3.67	\$3.20	\$6.25	\$0.13	\$0.04	\$0.01	\$0.01	\$0.05	\$0.52	\$0.10	\$44.56

Schedule "B1"

Employer Contributions and Employee Deductions
Province Wide

Schedule "B1" shall apply to all Industrial Projects, province-wide

Employer Contributions	April 30, 2023	May 28, 2023	October 29, 2023	April 28, 2024	May 4, 2025
Health & Welfare Plan	\$3.10	\$3.20	\$3.20	\$3.20	\$3.20
Pension Plan	\$5.75	\$6.25	\$6.25	\$6.25	\$6.25
CLR Dues	\$0.13	\$0.13	\$0.13	\$0.13	\$0.13
Construction Industry Rehab Plan (CIRP)	\$0.04	\$0.04	\$0.04	\$0.04	\$0.04
Drug & Alcohol Policy Fund (D&A)	\$0.01	\$0.01	\$0.01	\$0.01	\$0.01
Jurisdictional Assignment Plan (JAPlan)	\$0.01	\$0.01	\$0.01	\$0.01	\$0.01
BCBCBTU Fund	\$0.05	\$0.05	\$0.05	\$0.05	\$0.05
Training Trust Fund	\$0.32	\$0.52	\$0.52	\$0.52	\$0.52
Building, Recreation & Legal Fund	\$0.10	\$0.10	\$0.10	\$0.10	\$0.10
Total Employer Contributions	\$9.51	\$10.31	\$10.31	\$10.31	\$10.31
Employee Deductions					
CIRP	\$0.04	\$0.04	\$0.04	\$0.04	\$0.04
Working Dues	\$0.75	\$0.75	\$0.75	\$0.75	\$0.75
BCYT Fund	\$0.10	\$0.10	\$0.10	\$0.10	\$0.10
Total Employee Deductions	\$0.89	\$0.89	\$0.89	\$0.89	\$0.89
Total Employer Hourly Remittances: ST	\$10.40	\$11.20	\$11.20	\$11.20	\$11.20
1.5X OT	\$13.28	\$14.08	\$14.08	\$14.08	\$14.08
2x OT	\$16.15	\$16.95	\$16.95	\$16.95	\$16.95

Notes:

Pension Plan is calculated as hours earned, all other funds calculated using hours worked

Employer contributions to the Pension Plan for employee(s) classified as Warehouse Trainee Class IV shall be 80% of the required amount

Schedule "B2"

Employer Contributions & Employee Deductions – Dependant Contractors
Province Wide

Schedule "B2" shall apply to dependant contractors on all Industrial projects province-wide.

Employer Contributions	April 30, 2023	May 28, 2023	October 29, 2023	April 28, 2024	May 4, 2025
CLR Dues	\$0.13	\$0.13	\$0.13	\$0.13	\$0.13
Construction Industry Rehab Plan (CIRP)	\$0.04	\$0.04	\$0.04	\$0.04	\$0.04
Drug & Alcohol Policy Fund (D&A)	\$0.01	\$0.01	\$0.01	\$0.01	\$0.01
BCBCBTU Fund	\$0.05	\$0.05	\$0.05	\$0.05	\$0.05
Training Trust Fund	\$0.32	\$0.52	\$0.52	\$0.52	\$0.52
Building, Recreation & Legal Fund	\$0.10	\$0.10	\$0.10	\$0.10	\$0.10
Total Employer Contributions	\$0.65	\$0.85	\$0.85	\$0.85	\$0.85
Employee Deductions					
CIRP	\$0.04	\$0.04	\$0.04	\$0.04	\$0.04
Working Dues	\$0.75	\$0.75	\$0.75	\$0.75	\$0.75
BCYT Fund	\$0.10	\$0.10	\$0.10	\$0.10	\$0.10
Total Employee Deductions	\$0.89	\$0.89	\$0.89	\$0.89	\$0.89
Total Employer Hourly Remittances: ST	\$1.54	\$1.74	\$1.74	\$1.74	\$1.74
1.5X OT	\$1.54	\$1.74	\$1.74	\$1.74	\$1.74
2x OT	\$1.54	\$1.74	\$1.74	\$1.74	\$1.74

Notes:

All funds calculated using hours worked

Employer contributions to the Pension Plan for employee(s) classified as Warehouse Trainee Class IV shall be 80% of the required amount



SCHEDULE "A1.3"

MINIMUM STRAIGHT TIME HOURLY WAGE RATES AND BREAKDOWN OF MONETARY PACKAGE

Schedule "A1.3" shall apply to projects NOT subject to an Industrial PLA

All Projects NOT Subject to an Industrial PLA

Effective April 28, 2024

						Emplo	yer Contr	ibutions			
Employee Classifications:	%	Wage Rate	VP/SHP (10%)	B&M Welfare Plan	B&M Pension Fund	CAF	CIRP	JA Plan	всвсвти	D&A Society	Total Monetary Package
"A" Foreperson (AFP)	115%	43.06	4.31	3.00	5.28	0.13	0.04	0.01	0.05	0.01	55.89
"B" Foreperson (BFP)	100% + \$1.00	38.44	3.84	3.00	5.28	0.13	0.04	0.01	0.05	0.01	50.80
Terrazzo Mechanic (TM)	100%	37.44	3.74	3.00	5.28	0.13	0.04	0.01	0.05	0.01	49.70
Helper (HP)	85%	31.82	3.18	3.00	5.28	0.13	0.04	0.01	0.05	0.01	43.52
6 th Term Apprentice (A6)	90%	33.70	3.37	3.00	5.28	0.13	0.04	0.01	0.05	0.01	45.59
5 th Term Apprentice (A5)	80%	29.95	3.00	3.00	5.28	0.13	0.04	0.01	0.05	0.01	41.47
4 th Term Apprentice (A4)	70%	26.21	2.62	3.00	5.28	0.13	0.04	0.01	0.05	0.01	37.35
3 rd Term Apprentice (A3)	65%	24.34	2.43	3.00	5.28	0.13	0.04	0.01	0.05	0.01	35.29
2 nd Term Apprentice (A2)	60%	22.46	2.25	3.00	5.28	0.13	0.04	0.01	0.05	0.01	33.23
1 st Term Apprentice (A1)	55%	20.59	2.06	3.00	5.28	0.13	0.04	0.01	0.05	0.01	31.17
Pre-Apprentice (PAP)	50%	18.72	1.87	3.00	n/a	0.13	0.04	0.01	0.05	0.01	23.83
Pre-Apprentice first 3 Months (PAP3)	50%	18.72	1.87	n/a	n/a	0.13	0.04	0.01	0.05	0.01	20.83

SCHEDULE "A2.3"

MINIMUM STRAIGHT TIME HOURLY WAGE RATES AND BREAKDOWN OF MONETARY PACKAGE

Schedule A2.3 shall apply to all projects subject to an Industrial PLA.

Industrial PLA Projects Effective April 28, 2024

						Emplo	yer Contri	butions			
Employee Classifications:	%	Wage Rate	VP/SHP (10%)	B&M Welfare Plan	B&M Pension Fund	CAF	CIRP	JA Plan	всвсвти	D&A Society	Total Monetary Package
"A" Foreperson (AFP)	115%	48.66	4.87	3.00	5.05	0.13	0.04	0.01	0.05	0.01	61.82
"B" Foreperson (BFP)	100% + \$1.00	43.31	4.33	3.00	5.05	0.13	0.04	0.01	0.05	0.01	55.93
Terrazzo Mechanic (TM)	100%	42.31	4.23	3.00	5.05	0.13	0.04	0.01	0.05	0.01	54.83
Helper (HP)	85%	35.96	3.60	3.00	5.05	0.13	0.04	0.01	0.05	0.01	47.85
6 th Term Apprentice (A6)	90%	38.08	3.81	3.00	5.05	0.13	0.04	0.01	0.05	0.01	50.18
5 th Term Apprentice (A5)	80%	33.85	3.39	3.00	5.05	0.13	0.04	0.01	0.05	0.01	45.53
4 th Term Apprentice (A4)	70%	29.62	2.96	3.00	5.05	0.13	0.04	0.01	0.05	0.01	40.87
3 rd Term Apprentice (A3)	65%	27.50	2.75	3.00	5.05	0.13	0.04	0.01	0.05	0.01	38.54
2 nd Term Apprentice (A2)	60%	25.39	2.54	3.00	5.05	0.13	0.04	0.01	0.05	0.01	36.22
1 st Term Apprentice (A1)	55%	23.27	2.33	3.00	5.05	0.13	0.04	0.01	0.05	0.01	33.89
Pre-Apprentice (PAP)	50%	21.16	2.12	3.00	n/a	0.13	0.04	0.01	0.05	0.01	26.52
Pre-Apprentice first 3 Months (PAP3)	50%	21.16	2.12	n/a	n/a	0.13	0.04	0.01	0.05	0.01	23.52

SCHEDULE "B1.3"

EMPLOYER CONTRIBUTION AND EMPLOYEE DEDUCTIONS

APPLICABLE ON ALL PROJECTS NOT SUBJECT TO AN INDUSTRIAL PLA

All Dua	inche NOT	r chiaai	 dustrial PLA
All Pro	neas no.	20110112101	HUSHIAI PLA

Effective April 28, 2024

	Employee Classifications											
Employer Contributions	AFP	BFP	TM	HEL	A6	A5	A4	А3	A2	A1	PAP	PAP3
Bricklayers and Masons Welfare Plan	3.00	3.00	3.00	3.00	3.00	3.00	3.00	3.00	3.00	3.00	3.00	n/a
Bricklayers and Masons Pension Fund	5.28	5.28	5.28	5.28	5.28	5.28	5.28	5.28	5.28	5.28	n/a	n/a
CAF (Contract Administration Fund)	0.13	0.13	0.13	0.13	0.13	0.13	0.13	0.13	0.13	0.13	0.13	0.13
CIRP (Rehabilitation Plan)	0.04	0.04	0.04	0.04	0.04	0.04	0.04	0.04	0.04	0.04	0.04	0.04
JA Plan (BC Jurisdictional Assignment Plan)	0.01	0.01	0.01	0.01	0.01	0.01	0.01	0.01	0.01	0.01	0.01	0.01
BCBCBTU Fund	0.05	0.05	0.05	0.05	0.05	0.05	0.05	0.05	0.05	0.05	0.05	0.05
D&A Society	0.01	0.01	0.01	0.01	0.01	0.01	0.01	0.01	0.01	0.01	0.01	0.01
Total Employer Contributions	8.52	8.52	8.52	8.52	8.52	8.52	8.52	8.52	8.52	8.52	3.24	0.24
Employee Deductions - Hourly												
Union Pension Plan	2.50	2.50	2.50	2.50	2.50	2.50	2.50	2.50	2.50	2.50	2.50	n/a
BCBT Fund	0.085	0.085	0.085	0.085	0.085	0.085	0.085	0.085	0.085	0.085	n/a	n/a
SkillPlan	0.02	0.02	0.02	0.02	0.02	0.02	0.02	0.02	0.02	0.02	0.02	0.02
Canadian Building Trades	0.01	0.01	0.01	0.01	0.01	0.01	0.01	0.01	0.01	0.01	0.01	0.01
CIRP (Rehabilitation Plan)	0.04	0.04	0.04	0.04	0.04	0.04	0.04	0.04	0.04	0.04	0.04	0.04
Total Employee Deductions - Hourly	2.655	2.655	2.655	2.655	2.655	2.655	2.655	2.655	2.655	2.655	2.570	0.070
Total Hourly Remittance (Excluding Field Dues)	11.175	11.175	11.175	11.175	11.175	11.175	11.175	11.175	11.175	11.175	5.810	0.310

[‡] Employee Deductions - Field Dues

>>> Calculated on the basis of 2.5% of total Monetary Package <<<

Total Hourly Remittances which need to be submitted are the "Total Hourly Remittances (Excluding Field Dues)" amounts listed above plus the Field Dues.

Monthly Counter Dues	30.00	30.00	30.00	30.00	30.00	30.00	30.00	30.00	30.00	30.00	30.00	30.00
----------------------	-------	-------	-------	-------	-------	-------	-------	-------	-------	-------	-------	-------

[‡] Employers are reminded that the Employee Deduction for Field Dues should be calculated on the basis of 2.5% of the total Monetary Package (i.e. wage rate + VP/SHP + employer contributions + applicable premiums). As a result, in the event premiums (e.g. Acid Proof and Refractory Premium, Shift Premium, etc.) are payable pursuant to the Agreement, the Field Dues shown above will need to be recalculated using the adjusted Monetary Package total. Please contact CLR or the Union for clarification if/as required. Refer also to Article 7.100.

SCHEDULE "B1.3"

EMPLOYER CONTRIBUTION AND EMPLOYEE DEDUCTIONS

APPLICABLE ON ALL PROJECTS SUBJECT TO AN INDUSTRIAL PLA

All Projects Subject to an Industrial PLA

Effective April 28, 2024

					En	nployee C	lassificatio	ns				
Employer Contributions	AFP	BFP	TM	HEL	A6	A5	A4	А3	A2	A1	PAP	PAP3
Bricklayers and Masons Welfare Plan	3.00	3.00	3.00	3.00	3.00	3.00	3.00	3.00	3.00	3.00	3.00	n/a
Bricklayers and Masons Pension Fund	5.05	5.05	5.05	5.05	5.05	5.05	5.05	5.05	5.05	5.05	n/a	n/a
CAF (Contract Administration Fund)	0.13	0.13	0.13	0.13	0.13	0.13	0.13	0.13	0.13	0.13	0.13	0.13
CIRP (Rehabilitation Plan)	0.04	0.04	0.04	0.04	0.04	0.04	0.04	0.04	0.04	0.04	0.04	0.04
JA Plan (BC Jurisdictional Assignment Plan)	0.01	0.01	0.01	0.01	0.01	0.01	0.01	0.01	0.01	0.01	0.01	0.01
BCBCBTU Fund	0.05	0.05	0.05	0.05	0.05	0.05	0.05	0.05	0.05	0.05	0.05	0.05
D&A Society	0.01	0.01	0.01	0.01	0.01	0.01	0.01	0.01	0.01	0.01	0.01	0.01
Total Employer Contributions	8.29	8.29	8.29	8.29	8.29	8.29	8.29	8.29	8.29	8.29	3.24	0.24
Employee Deductions - Hourly												
Union Pension Plan	2.50	2.50	2.50	2.50	2.50	2.50	2.50	2.50	2.50	2.50	2.50	n/a
BCBT Fund	0.085	0.085	0.085	0.085	0.085	0.085	0.085	0.085	0.085	0.085	n/a	n/a
SkillPlan	0.02	0.02	0.02	0.02	0.02	0.02	0.02	0.02	0.02	0.02	0.02	0.02
Canadian Building Trades	0.01	0.01	0.01	0.01	0.01	0.01	0.01	0.01	0.01	0.01	0.01	0.01
CIRP (Rehabilitation Plan)	0.04	0.04	0.04	0.04	0.04	0.04	0.04	0.04	0.04	0.04	0.04	0.04
Total Employee Deductions - Hourly	2.655	2.655	2.655	2.655	2.655	2.655	2.655	2.655	2.655	2.655	2.570	0.070
Total Hourly Remittance (Excluding Field Dues)	10.945	10.945	10.945	10.945	10.945	10.945	10.945	10.945	10.945	10.945	5.810	0.310

[‡] Employee Deductions - Field Dues

>>> Calculated on the basis of 2.5% of total Monetary Package <<<

Total Hourly Remittances which need to be submitted are the "Total Hourly Remittances (Excluding Field Dues)" amounts listed above plus the Field Dues.

Monthly Counter Dues	30.00	30.00	30.00	30.00	30.00	30.00	30.00	30.00	30.00	30.00	30.00	30.00
----------------------	-------	-------	-------	-------	-------	-------	-------	-------	-------	-------	-------	-------

[‡] Employers are reminded that the Employee Deduction for Field Dues should be calculated on the basis of 2.5% of the total Monetary Package (i.e. wage rate + VP/SHP + employer contributions + applicable premiums). As a result, in the event premiums (e.g. Acid Proof and Refractory Premium, Shift Premium, etc.) are payable pursuant to the Agreement, the Field Dues shown above will need to be recalculated using the adjusted Monetary Package total. Please contact CLR or the Union for clarification if/as required. Refer also to Article 7.100.

SCHEDULE "A3.3"

MINIMUM STRAIGHT TIME HOURLY WAGE RATES AND BREAKDOWN OF MONETARY PACKAGE

Schedule A3.3 shall apply to the LNG Canada Project ONLY

LNG Canada Project ONLY Effective April 28, 2024

						Emplo	yer Contri	butions			1
Employee Classifications:	%	Wage Rate	VP/SHP (10%)	B&M Welfare Plan	B&M Pension Fund	CAF	CIRP	JA Plan	всвсвти	D&A Society	Total Monetary Package
"A" Foreperson (AFP)	115%	54.50	5.45	3.00	5.05	0.13	0.04	0.01	0.05	0.01	68.24
"B" Foreperson (BFP)	100% + \$1.00	48.39	4.84	3.00	5.05	0.13	0.04	0.01	0.05	0.01	61.52
Terrazzo Mechanic (TM)	100%	47.39	4.74	3.00	5.05	0.13	0.04	0.01	0.05	0.01	60.42
Helper (HP)	85%	40.28	4.03	3.00	5.05	0.13	0.04	0.01	0.05	0.01	52.60
6 th Term Apprentice (A6)	90%	42.65	4.27	3.00	5.05	0.13	0.04	0.01	0.05	0.01	55.21
5 th Term Apprentice (A5)	80%	37.91	3.79	3.00	5.05	0.13	0.04	0.01	0.05	0.01	49.99
4 th Term Apprentice (A4)	70%	33.17	3.32	3.00	5.05	0.13	0.04	0.01	0.05	0.01	44.78
3 rd Term Apprentice (A3)	65%	30.80	3.08	3.00	5.05	0.13	0.04	0.01	0.05	0.01	42.17
2 nd Term Apprentice (A2)	60%	28.43	2.84	3.00	5.05	0.13	0.04	0.01	0.05	0.01	39.56
1 st Term Apprentice (A1)	55%	26.06	2.61	3.00	5.05	0.13	0.04	0.01	0.05	0.01	36.96
Pre-Apprentice (PAP)	50%	23.70	2.37	3.00	n/a	0.13	0.04	0.01	0.05	0.01	29.31
Pre-Apprentice first 3 Months (PAP3)	50%	23.70	2.37	n/a	n/a	0.13	0.04	0.01	0.05	0.01	26.31



SCHEDULE "A1.3"

MINIMUM STRAIGHT TIME HOURLY WAGE RATES AND BREAKDOWN OF MONETARY PACKAGE

Schedule "A1.3" shall apply to projects NOT subject to an Industrial PLA which are located inside the Lower Mainland.

"Inside" Lower Mainland Effective April 28, 2024

						Emplo	yer Contri	ibutions			
Employee Classifications:	%	Wage Rate	VP/SHP (10%)	B&M Welfare Plan	CT Pension Plan	CAF	CIRP	JA Plan	всвсвти	D&A Society	Total Monetary Package
"A" Foreperson (AFP)	115%	43.06	4.31	3.00	3.96	0.13	0.04	0.01	0.05	0.01	54.57
"B" Foreperson (BFP)	100% + \$1.00	38.44	3.84	3.00	3.96	0.13	0.04	0.01	0.05	0.01	49.48
Journeyperson with TQ (JPTQ)	100%	37.44	3.74	3.00	3.96	0.13	0.04	0.01	0.05	0.01	48.38
Jouneyperson without TQ (JP)	90%	33.70	3.37	3.00	3.96	0.13	0.04	0.01	0.05	0.01	44.27
Improver (IMP)	85%	31.82	3.18	3.00	3.96	0.13	0.04	0.01	0.05	0.01	42.20
6 th Term Apprentice (A6)	90%	33.70	3.37	3.00	3.96	0.13	0.04	0.01	0.05	0.01	44.27
5 th Term Apprentice (A5)	80%	29.95	3.00	3.00	3.96	0.13	0.04	0.01	0.05	0.01	40.15
4 th Term Apprentice (A4)	70%	26.21	2.62	3.00	3.96	0.13	0.04	0.01	0.05	0.01	36.03
3 rd Term Apprentice (A3)	65%	24.34	2.43	3.00	3.96	0.13	0.04	0.01	0.05	0.01	33.97
2 nd Term Apprentice (A2)	60%	22.46	2.25	3.00	3.96	0.13	0.04	0.01	0.05	0.01	31.91
1 st Term Apprentice (A1)	55%	20.59	2.06	3.00	3.96	0.13	0.04	0.01	0.05	0.01	29.85
Pre-Apprentice (PAP)	50%	18.72	1.87	3.00	n/a	0.13	0.04	0.01	0.05	0.01	23.83
Pre-Apprentice first 3 Months (PAP3)	50%	18.72	1.87	n/a	n/a	0.13	0.04	0.01	0.05	0.01	20.83

SCHEDULE "A2.3"

MINIMUM STRAIGHT TIME HOURLY WAGE RATES AND BREAKDOWN OF MONETARY PACKAGE

Schedule "A2.3" shall apply to projects NOT subject to an Industrial PLA which are located outside the Lower Mainland.

"Outside" Lower Mainland Effective April 28, 2024

						Emplo	yer Contri	butions			•
Employee Classifications:	%	Wage Rate	VP/SHP (10%)	B&M Welfare Plan	CT Pension Plan	CAF	CIRP	JA Plan	всвсвти	D&A Society	Total Monetary Package
"A" Foreperson (AFP)	115%	41.80	4.18	3.00	3.92	0.13	0.04	0.01	0.05	0.01	53.14
"B" Foreperson (BFP)	100% + \$1.00	37.35	3.74	3.00	3.92	0.13	0.04	0.01	0.05	0.01	48.25
Journeyperson with TQ (JPTQ)	100%	36.35	3.64	3.00	3.92	0.13	0.04	0.01	0.05	0.01	47.15
Jouneyperson without TQ (JP)	90%	32.72	3.27	3.00	3.92	0.13	0.04	0.01	0.05	0.01	43.15
Improver (IMP)	85%	30.90	3.09	3.00	3.92	0.13	0.04	0.01	0.05	0.01	41.15
6 th Term Apprentice (A6)	90%	32.72	3.27	3.00	3.92	0.13	0.04	0.01	0.05	0.01	43.15
5 th Term Apprentice (A5)	80%	29.08	2.91	3.00	3.92	0.13	0.04	0.01	0.05	0.01	39.15
4 th Term Apprentice (A4)	70%	25.45	2.55	3.00	3.92	0.13	0.04	0.01	0.05	0.01	35.16
3 rd Term Apprentice (A3)	65%	23.63	2.36	3.00	3.92	0.13	0.04	0.01	0.05	0.01	33.15
2 nd Term Apprentice (A2)	60%	21.81	2.18	3.00	3.92	0.13	0.04	0.01	0.05	0.01	31.15
1 st Term Apprentice (A1)	55%	19.99	2.00	3.00	3.92	0.13	0.04	0.01	0.05	0.01	29.15
Pre-Apprentice (PAP)	50%	18.18	1.82	3.00	n/a	0.13	0.04	0.01	0.05	0.01	23.24
Pre-Apprentice first 3 Months (PAP3)	50%	18.18	1.82	n/a	n/a	0.13	0.04	0.01	0.05	0.01	20.24

SCHEDULE "A3.3"

MINIMUM STRAIGHT TIME HOURLY WAGE RATES AND BREAKDOWN OF MONETARY PACKAGE

Schedule "A3.3" shall apply to all projects subject to an industrial PLA which are located inside the Lower Mainland.

'Inside" Lower Mainland Effective April 28, 2024

						Emplo	yer Contri	butions			•
Employee Classifications:	%	Wage Rate	VP/SHP (10%)	B&M Welfare Plan	CT Pension Plan	CAF	CIRP	JA Plan	всвсвти	D&A Society	Total Monetary Package
"A" Foreperson (AFP)	115%	48.66	4.87	3.00	4.00	0.13	0.04	0.01	0.05	0.01	60.77
"B" Foreperson (BFP)	100% + \$1.00	43.31	4.33	3.00	4.00	0.13	0.04	0.01	0.05	0.01	54.88
Journeyperson with TQ (JPTQ)	100%	42.31	4.23	3.00	4.00	0.13	0.04	0.01	0.05	0.01	53.78
Jouneyperson without TQ (JP)	90%	38.08	3.81	3.00	4.00	0.13	0.04	0.01	0.05	0.01	49.13
Improver (IMP)	85%	35.96	3.60	3.00	4.00	0.13	0.04	0.01	0.05	0.01	46.80
6 th Term Apprentice (A6)	90%	38.08	3.81	3.00	4.00	0.13	0.04	0.01	0.05	0.01	49.13
5 th Term Apprentice (A5)	80%	33.85	3.39	3.00	4.00	0.13	0.04	0.01	0.05	0.01	44.48
4 th Term Apprentice (A4)	70%	29.62	2.96	3.00	4.00	0.13	0.04	0.01	0.05	0.01	39.82
3 rd Term Apprentice (A3)	65%	27.50	2.75	3.00	4.00	0.13	0.04	0.01	0.05	0.01	37.49
2 nd Term Apprentice (A2)	60%	25.39	2.54	3.00	4.00	0.13	0.04	0.01	0.05	0.01	35.17
1 st Term Apprentice (A1)	55%	23.27	2.33	3.00	4.00	0.13	0.04	0.01	0.05	0.01	32.84
Pre-Apprentice (PAP)	50%	21.16	2.12	3.00	n/a	0.13	0.04	0.01	0.05	0.01	26.52
Pre-Apprentice first 3 Months (PAP3)	50%	21.16	2.12	n/a	n/a	0.13	0.04	0.01	0.05	0.01	23.52

SCHEDULE "A4.3"

MINIMUM STRAIGHT TIME HOURLY WAGE RATES AND BREAKDOWN OF MONETARY PACKAGE

Schedule "A4.3" shall apply to all projects subject to an industrial PLA which are located outside the Lower Mainland.

"Outside" Lower Mainland Effective April 28, 2024

				Employer Contributions							
Employee Classifications:	%	Wage Rate	VP/SHP (10%)	B&M Welfare Plan	CT Pension Plan	CAF	CIRP	JA Plan	всвсвти	D&A Society	Total Monetary Package
"A" Foreperson (AFP)	115%	47.40	4.74	3.00	3.96	0.13	0.04	0.01	0.05	0.01	59.34
"B" Foreperson (BFP)	100% + \$1.00	42.22	4.22	3.00	3.96	0.13	0.04	0.01	0.05	0.01	53.64
Journeyperson with TQ (JPTQ)	100%	41.22	4.12	3.00	3.96	0.13	0.04	0.01	0.05	0.01	52.54
Jouneyperson without TQ (JP)	90%	37.10	3.71	3.00	3.96	0.13	0.04	0.01	0.05	0.01	48.01
Improver (IMP)	85%	35.04	3.50	3.00	3.96	0.13	0.04	0.01	0.05	0.01	45.74
6 th Term Apprentice (A6)	90%	37.10	3.71	3.00	3.96	0.13	0.04	0.01	0.05	0.01	48.01
5 th Term Apprentice (A5)	80%	32.98	3.30	3.00	3.96	0.13	0.04	0.01	0.05	0.01	43.48
4 th Term Apprentice (A4)	70%	28.85	2.89	3.00	3.96	0.13	0.04	0.01	0.05	0.01	38.94
3 rd Term Apprentice (A3)	65%	26.79	2.68	3.00	3.96	0.13	0.04	0.01	0.05	0.01	36.67
2 nd Term Apprentice (A2)	60%	24.73	2.47	3.00	3.96	0.13	0.04	0.01	0.05	0.01	34.40
1 st Term Apprentice (A1)	55%	22.67	2.27	3.00	3.96	0.13	0.04	0.01	0.05	0.01	32.14
Pre-Apprentice (PAP)	50%	20.61	2.06	3.00	n/a	0.13	0.04	0.01	0.05	0.01	25.91
Pre-Apprentice first 3 Months (PAP3)	50%	20.61	2.06	n/a	n/a	0.13	0.04	0.01	0.05	0.01	22.91

SCHEDULE "B1.3"

EMPLOYER CONTRIBUTIONS AND EMPLOYEE DEDUCTIONS APPLICABLE ON ALL PROJECTS NOT SUBJECT TO AN INDUSTRIAL PLA

All Proiects NOT Subiec	A A a a a a la direkuial DLA	Ulmaidall Aba Lauran N	1-:
TAIL PROJECTS NULL SIIDIEC	T TO AN INGUISTRIAL PLA	Inside the lower iv	

Effective April 28, 2024

	Employee Classifications												
Employer Contributions	AFP	BFP	JPTQ	JP	IMP	Α6	A5	A4	А3	A2	A1	PAP	PAP3
Bricklayers and Masons Welfare Plan	3.00	3.00	3.00	3.00	3.00	3.00	3.00	3.00	3.00	3.00	3.00	3.00	n/a
Ceramic Tile Workers Pension Plan	3.96	3.96	3.96	3.96	3.96	3.96	3.96	3.96	3.96	3.96	3.96	n/a	n/a
CAF (Contract Administration Fund)	0.13	0.13	0.13	0.13	0.13	0.13	0.13	0.13	0.13	0.13	0.13	0.13	0.13
CIRP (Rehabilitation Plan)	0.04	0.04	0.04	0.04	0.04	0.04	0.04	0.04	0.04	0.04	0.04	0.04	0.04
JA Plan (BC Jurisdictional Assignment Plan)	0.01	0.01	0.01	0.01	0.01	0.01	0.01	0.01	0.01	0.01	0.01	0.01	0.01
BCBCBTU Fund	0.05	0.05	0.05	0.05	0.05	0.05	0.05	0.05	0.05	0.05	0.05	0.05	0.05
D&A Society	0.01	0.01	0.01	0.01	0.01	0.01	0.01	0.01	0.01	0.01	0.01	0.01	0.01
Total Employer Contributions	7.20	7.20	7.20	7.20	7.20	7.20	7.20	7.20	7.20	7.20	7.20	7.20	7.20
Employee Deductions - Hourly													
Union Pension Plan	1.70	1.70	1.70	1.70	1.70	1.70	1.70	1.70	1.70	1.70	1.70	n/a	n/a
BCBT Fund	0.085	0.085	0.085	0.085	0.085	0.085	0.085	0.085	0.085	0.085	0.085	0.085	0.085
SkillPlan	0.02	0.02	0.02	0.02	0.02	0.02	0.02	0.02	0.02	0.02	0.02	0.02	0.02
Canadian Building Trades	0.01	0.01	0.01	0.01	0.01	0.01	0.01	0.01	0.01	0.01	0.01	0.01	0.01
CIRP (Rehabilitation Plan)	0.04	0.04	0.04	0.04	0.04	0.04	0.04	0.04	0.04	0.04	0.04	0.04	0.04
Tilesetters Promotion Fund	0.22	0.22	0.22	0.22	0.22	0.22	0.22	0.22	0.22	0.22	0.22	0.22	0.22
Total Employee Deductions - Hourly	2.075	2.075	2.075	2.075	2.075	2.075	2.075	2.075	2.075	2.075	2.075	0.375	0.375
Total Hourly Remittance (Excluding Field Dues)	9.275	9.275	9.275	9.275	9.275	9.275	9.275	9.275	9.275	9.275	9.275	7.575	7.575

[‡] Employee Deductions - Field Dues

Total Hourly Remittances which need to be submitted are the "Total Hourly Remittances (Excluding Field Dues)" amounts listed above plus the Field Dues.

Monthly Counter Dues	30.00	30.00	30.00	30.00	30.00	30.00	30.00	30.00	30.00	30.00	30.00	30.00	30.00
Widiting Counter Dues	30.00	30.00	30.00	30.00	30.00	30.00	30.00	30.00	30.00	30.00	30.00	30.00	30.00

[‡] Employers are reminded that the Employee Deduction for Field Dues should be calculated on the basis of 2.5% of the total Monetary Package (i.e. wage rate + VP/SHP + employer contributions + applicable premiums). As a result, in the event premiums (e.g. Acid Proof and Refractory Premium, Shift Premium, etc.) are payable pursuant to the Agreement, the Field Dues will need to be recalculated using the adjusted Monetary Package. Please contact CLR or the Union for clarification if/as required. Refer also to Article 7.100.

>>> Calculated on the basis of 2.5% of total Monetary Package <<<

SCHEDULE "B2.3"

Monthly Counter Dues

EMPLOYER CONTRIBUTIONS AND EMPLOYEE DEDUCTIONS

APPLICABLE ON ALL PROJECTS NOT SUBJECT TO AN INDUSTRIAL PLA

All Projects NOT Subject to an Industrial PLA "Ou	tside" the	Lower N	/lainland								Effec	tive April	28, 2024
						Employ	ee Classif	ications					
Employer Contributions	AFP	BFP	JPTQ	JP	IMP	A6	A5	A4	А3	A2	A1	PAP	PAP3
Bricklayers and Masons Welfare Plan	3.00	3.00	3.00	3.00	3.00	3.00	3.00	3.00	3.00	3.00	3.00	3.00	n/a
Ceramic Tile Workers Pension Plan	3.96	3.96	3.96	3.96	3.96	3.96	3.96	3.96	3.96	3.96	3.96	n/a	n/a
CAF (Contract Administration Fund)	0.13	0.13	0.13	0.13	0.13	0.13	0.13	0.13	0.13	0.13	0.13	0.13	0.13
CIRP (Rehabilitation Plan)	0.04	0.04	0.04	0.04	0.04	0.04	0.04	0.04	0.04	0.04	0.04	0.04	0.04
JA Plan (BC Jurisdictional Assignment Plan)	0.01	0.01	0.01	0.01	0.01	0.01	0.01	0.01	0.01	0.01	0.01	0.01	0.01
BCBCBTU Fund	0.05	0.05	0.05	0.05	0.05	0.05	0.05	0.05	0.05	0.05	0.05	0.05	0.05
D&A Society	0.01	0.01	0.01	0.01	0.01	0.01	0.01	0.01	0.01	0.01	0.01	0.01	0.01
Total Employer Contributions	7.20	7.20	7.20	7.20	7.20	7.20	7.20	7.20	7.20	7.20	7.20	7.20	7.20
Employee Deductions - Hourly													
Union Pension Plan	1.70	1.70	1.70	1.70	1.70	1.70	1.70	1.70	1.70	1.70	1.70	n/a	n/a
BCBT Fund	0.085	0.085	0.085	0.085	0.085	0.085	0.085	0.085	0.085	0.085	0.085	0.085	0.085
SkillPlan	0.02	0.02	0.02	0.02	0.02	0.02	0.02	0.02	0.02	0.02	0.02	0.02	0.02
Canadian Building Trades	0.01	0.01	0.01	0.01	0.01	0.01	0.01	0.01	0.01	0.01	0.01	0.01	0.01
CIRP (Rehabilitation Plan)	0.04	0.04	0.04	0.04	0.04	0.04	0.04	0.04	0.04	0.04	0.04	0.04	0.04
Tilesetters Promotion Fund	0.22	0.22	0.22	0.22	0.22	0.22	0.22	0.22	0.22	0.22	0.22	0.22	0.22
Total Employee Deductions - Hourly	2.075	2.075	2.075	2.075	2.075	2.075	2.075	2.075	2.075	2.075	2.075	0.375	0.375
Total Hourly Remittance (Excluding Field Dues)	9.275	9.275	9.275	9.275	9.275	9.275	9.275	9.275	9.275	9.275	9.275	7.575	7.575
‡ Employee Deductions - Field Dues			>	>> Calcul	ated on t	he basis o	of 2.5% of	total Mo	netary Pa	ackage <<	<<		
Total Hourly Remittances which need to be subm	Fotal Hourly Remittances which need to be submitted are the "Total Hourly Remittances (Excluding Field Dues)" amounts listed above plus the Field Dues.												

30.00

30.00

30.00

30.00

30.00

30.00

30.00

30.00

30.00

30.00

30.00

30.00

30.00

[‡] Employers are reminded that the Employee Deduction for Field Dues should be calculated on the basis of 2.5% of the total Monetary Package (i.e. wage rate + VP/SHP + employer contributions + applicable premiums). As a result, in the event premiums (e.g. Acid Proof and Refractory Premium, Shift Premium, etc.) are payable pursuant to the Agreement, the Field Dues will need to be recalculated using the adjusted Monetary Package. Please contact CLR or the Union for clarification if/as required. Refer also to Article 7.100.

SCHEDULE "B3.3"

EMPLOYER CONTRIBUTIONS AND EMPLOYEE DEDUCTIONS APPLICABLE ON ALL PROJECTS SUBJECT TO AN INDUSTRIAL PLA

Projects Subject to an Industrial PLA "Inside" the Lower Mainland

Effective April 28, 2024

						_							
						Employ	ee Classif	ications					
Employer Contributions	AFP	BFP	JPTQ	JP	IMP	A6	A5	A4	А3	A2	A1	PAP	PAP3
Bricklayers and Masons Welfare Plan	3.00	3.00	3.00	3.00	3.00	3.00	3.00	3.00	3.00	3.00	3.00	3.00	n/a
Ceramic Tile Workers Pension Plan	4.00	4.00	4.00	4.00	4.00	4.00	4.00	4.00	4.00	4.00	4.00	n/a	n/a
CAF (Contract Administration Fund)	0.13	0.13	0.13	0.13	0.13	0.13	0.13	0.13	0.13	0.13	0.13	0.13	0.13
CIRP (Rehabilitation Plan)	0.04	0.04	0.04	0.04	0.04	0.04	0.04	0.04	0.04	0.04	0.04	0.04	0.04
JA Plan (BC Jurisdictional Assignment Plan)	0.01	0.01	0.01	0.01	0.01	0.01	0.01	0.01	0.01	0.01	0.01	0.01	0.01
BCBCBTU Fund	0.05	0.05	0.05	0.05	0.05	0.05	0.05	0.05	0.05	0.05	0.05	0.05	0.05
D&A Society	0.01	0.01	0.01	0.01	0.01	0.01	0.01	0.01	0.01	0.01	0.01	0.01	0.01
Total Employer Contributions	7.24	7.24	7.24	7.24	7.24	7.24	7.24	7.24	7.24	7.24	7.24	3.24	0.24
Employee Deductions - Hourly													
Union Pension Plan	1.70	1.70	1.70	1.70	1.70	1.70	1.70	1.70	1.70	1.70	1.70	n/a	n/a
BCBT Fund	0.085	0.085	0.085	0.085	0.085	0.085	0.085	0.085	0.085	0.085	0.085	0.085	0.085
SkillPlan	0.02	0.02	0.02	0.02	0.02	0.02	0.02	0.02	0.02	0.02	0.02	0.02	0.02
Canadian Building Trades	0.01	0.01	0.01	0.01	0.01	0.01	0.01	0.01	0.01	0.01	0.01	0.01	0.01
CIRP (Rehabilitation Plan)	0.04	0.04	0.04	0.04	0.04	0.04	0.04	0.04	0.04	0.04	0.04	0.04	0.04
Tilesetters Promotion Fund	0.22	0.22	0.22	0.22	0.22	0.22	0.22	0.22	0.22	0.22	0.22	0.22	0.22
Total Employee Deductions - Hourly	2.075	2.075	2.075	2.075	2.075	2.075	2.075	2.075	2.075	2.075	2.075	0.375	0.375
Total Hourly Remittance (Excluding Field Dues)	9.315	9.315	9.315	9.315	9.315	9.315	9.315	9.315	9.315	9.315	9.315	3.615	0.615
‡ Employee Deductions - Field Dues			>	>> Calcul	ated on t	he basis o	of 2.5% of	f total Mo	netary P	ackage <<	<		

Total Hourly Remittances which need to be submitted are the "Total Hourly Remittances (Excluding Field Dues)" amounts listed above plus the Field Dues.

Monthly Counter Dues	30.00	30.00	30.00	30.00	30.00	30.00	30.00	30.00	30.00	30.00	30.00	30.00	30.00
Widiting Counter Dues	30.00	30.00	30.00	30.00	30.00	30.00	30.00	30.00	30.00	30.00	30.00	30.00	30.00

[‡] Employers are reminded that the Employee Deduction for Field Dues should be calculated on the basis of 2.5% of the total Monetary Package (i.e. wage rate + VP/SHP + employer contributions + applicable premiums). As a result, in the event premiums (e.g. Acid Proof and Refractory Premium, Shift Premium, etc.) are payable pursuant to the Agreement, the Field Dues will need to be recalculated using the adjusted Monetary Package. Please contact CLR or the Union for clarification if/as required. Refer also to Article 7.100.

SCHEDULE "B4.3"

SkillPlan

Canadian Building Trades

CIRP (Rehabilitation Plan)

Tilesetters Promotion Fund

Projects Subject to an Industrial PLA "Outside" the Lower Mainland

EMPLOYER CONTRIBUTIONS AND EMPLOYEE DEDUCTIONS APPLICABLE ON ALL PROJECTS SUBJECT TO AN INDUSTRIAL PLA

Effective April 28, 2024

Employee Classifications													
Employer Contributions	AFP	BFP	JPTQ	JP	IMP	A6	A5	A4	А3	A2	A1	PAP	PAP3
Bricklayers and Masons Welfare Plan	3.00	3.00	3.00	3.00	3.00	3.00	3.00	3.00	3.00	3.00	3.00	3.00	n/a
Ceramic Tile Workers Pension Plan	4.00	4.00	4.00	4.00	4.00	4.00	4.00	4.00	4.00	4.00	4.00	n/a	n/a
CAF (Contract Administration Fund)	0.13	0.13	0.13	0.13	0.13	0.13	0.13	0.13	0.13	0.13	0.13	0.13	0.13
CIRP (Rehabilitation Plan)	0.04	0.04	0.04	0.04	0.04	0.04	0.04	0.04	0.04	0.04	0.04	0.04	0.04
JA Plan (BC Jurisdictional Assignment Plan)	0.01	0.01	0.01	0.01	0.01	0.01	0.01	0.01	0.01	0.01	0.01	0.01	0.01
BCBCBTU Fund	0.05	0.05	0.05	0.05	0.05	0.05	0.05	0.05	0.05	0.05	0.05	0.05	0.05
D&A Society	0.01	0.01	0.01	0.01	0.01	0.01	0.01	0.01	0.01	0.01	0.01	0.01	0.01
Total Employer Contributions	7.24	7.24	7.24	7.24	7.24	7.24	7.24	7.24	7.24	7.24	7.24	3.24	0.24
Employee Deductions - Hourly													
Union Pension Plan	1.70	1.70	1.70	1.70	1.70	1.70	1.70	1.70	1.70	1.70	1.70	n/a	n/a
BCBT Fund	0.085	0.085	0.085	0.085	0.085	0.085	0.085	0.085	0.085	0.085	0.085	0.085	0.085

0.02

0.01

0.04

0.22

2.075

9.315

0.02

0.01

0.04

0.22

2.075

9.315

0.02

0.01

0.04

0.22

2.075

9.315

Total Employee Deductions - Hourly

Total Hourly Remittance (Excluding Field Dues)

0.02

0.01

0.04

0.22

2.075

9.315

0.02

0.01

0.04

0.22

2.075

9.315

0.02

0.01

0.04

0.22

2.075

9.315

0.02

0.01

0.04

0.22

2.075

9.315

0.02

0.01

0.04

0.22

2.075

9.315

0.02

0.01

0.04

0.22

0.375

3.615

0.02

0.01

0.04

0.22

0.375

0.615

Total Hourly Remittances which need to be submitted are the "Total Hourly Remittances (Excluding Field Dues)" amounts listed above plus the Field Dues.

0.02

0.01

0.04

0.22

2.075

9.315

0.02

0.01

0.04

0.22

2.075

9.315

0.02

0.01

0.04

0.22

2.075

9.315

Monthly Counter Dues 30.00 30.00 30.00 30.00 30.00 30.00 30.00 30.00 30.00 30.00 30.00 30.00 30.00

[‡] Employee Deductions - Field Dues

>>> Calculated on the basis of 2.5% of total Monetary Package <<<

[‡] Employers are reminded that the Employee Deduction for Field Dues should be calculated on the basis of 2.5% of the total Monetary Package (i.e. wage rate + VP/SHP + employer contributions + applicable premiums). As a result, in the event premiums (e.g. Acid Proof and Refractory Premium, Shift Premium, etc.) are payable pursuant to the Agreement, the Field Dues will need to be recalculated using the adjusted Monetary Package. Please contact CLR or the Union for clarification if/as required. Refer also to Article 7.100.

SCHEDULE "A5.3"

MINIMUM STRAIGHT TIME HOURLY WAGE RATES AND BREAKDOWN OF MONETARY PACKAGE

Schedule A5.3 shall apply to the LNG Canada Project ONLY

LNG Canada Project ONLY Effective April 28, 2024

				Employer Contributions							
Employee Classifications:	%	Wage Rate	VP/SHP (10%)	B&M Welfare Plan	CT Pension Plan	CAF	CIRP	JA Plan	всвсвти	D&A Society	Total Monetary Package
"A" Foreperson (AFP)	115%	53.10	5.31	3.00	3.96	0.13	0.04	0.01	0.05	0.01	65.61
"B" Foreperson (BFP)	100% + \$1.00	47.17	4.72	3.00	3.96	0.13	0.04	0.01	0.05	0.01	59.09
Journeyperson with TQ (JPTQ)	100%	46.17	4.62	3.00	3.96	0.13	0.04	0.01	0.05	0.01	57.99
Jouneyperson without TQ (JP)	90%	41.55	4.16	3.00	3.96	0.13	0.04	0.01	0.05	0.01	52.91
Improver (IMP)	85%	39.24	3.92	3.00	3.96	0.13	0.04	0.01	0.05	0.01	50.36
6 th Term Apprentice (A6)	90%	41.55	4.16	3.00	3.96	0.13	0.04	0.01	0.05	0.01	52.91
5 th Term Apprentice (A5)	80%	36.94	3.69	3.00	3.96	0.13	0.04	0.01	0.05	0.01	47.83
4 th Term Apprentice (A4)	70%	32.32	3.23	3.00	3.96	0.13	0.04	0.01	0.05	0.01	42.75
3 rd Term Apprentice (A3)	65%	30.01	3.00	3.00	3.96	0.13	0.04	0.01	0.05	0.01	40.21
2 nd Term Apprentice (A2)	60%	27.70	2.77	3.00	3.96	0.13	0.04	0.01	0.05	0.01	37.67
1 st Term Apprentice (A1)	55%	25.39	2.54	3.00	3.96	0.13	0.04	0.01	0.05	0.01	35.13
Pre-Apprentice (PAP)	50%	23.09	2.31	3.00	n/a	0.13	0.04	0.01	0.05	0.01	28.64
Pre-Apprentice first 3 Months (PAP3)	50%	23.09	2.31	n/a	n/a	0.13	0.04	0.01	0.05	0.01	25.64



UA Local 170 Standard ICI Agreement - Commercial/Institutional Projects

				October 29, 2023	3		April 28, 2024							
Breakdown of Monetary	y Package	Straight Time Hourly Wage Rate	Vacation & Holiday Pay (12%)	Pension	Total Employer Contributions	Total Monetary Package	Straight Time Hourly Wage Rate	Vacation & Holiday Pay (12%)	Pension	Total Employer Contributions	Total Monetary Package			
General Foreman	120%	\$54.88	\$6.59	\$5.50	\$4.64	\$71.61	\$56.81	\$6.82	\$5.75	\$4.64	\$74.02			
Foreman	115%	\$52.59	\$6.31	\$5.50	\$4.64	\$69.04	\$54.44	\$6.53	\$5.75	\$4.64	\$71.36			
Journeyperson	100%	\$45.73	\$5.49	\$5.50	\$4.64	\$61.36	\$47.34	\$5.68	\$5.75	\$4.64	\$63.41			
Building Trades Helper	86.9%	\$39.74	\$4.77	\$5.50	\$4.64	\$54.65	\$41.14	\$4.94	\$5.75	\$4.64	\$56.47			
Apprentices:														
8 th 6 months	85%	\$38.87	\$4.66	\$4.68	\$4.64	\$52.85	\$40.24	\$4.83	\$4.89	\$4.64	\$54.60			
7 th 6 months	80%	\$36.58	\$4.39	\$4.40	\$4.64	\$50.01	\$37.87	\$4.54	\$4.60	\$4.64	\$51.65			
6 th 6 months	75%	\$34.30	\$4.12	\$4.13	\$4.64	\$47.19	\$35.51	\$4.26	\$4.31	\$4.64	\$48.72			
5 th 6 months	70%	\$32.01	\$3.84	\$3.85	\$4.64	\$44.34	\$33.14	\$3.98	\$4.03	\$4.64	\$45.79			
4 th 6 months	65%	\$29.72	\$3.57	\$3.58	\$4.64	\$41.51	\$30.77	\$3.69	\$3.74	\$4.64	\$42.84			
3 rd 6 months	60%	\$27.44	\$3.29	\$3.30	\$4.64	\$38.67	\$28.40	\$3.41	\$3.45	\$4.64	\$39.90			
2 nd 6 months	55%	\$25.15	\$3.02	\$3.03	\$4.64	\$35.84	\$26.04	\$3.12	\$3.16	\$4.64	\$36.96			
1 st 6 months	55%	\$25.15	\$3.02	\$3.03	\$4.64	\$35.84	\$26.04	\$3.12	\$3.16	\$4.64	\$36.96			
Employer Contribut	tions		(October 29, 2023	3		April 28, 2024							
Union Benefit Plan	E			\$2.67			\$2.67							
CLR Dues	W			\$0.13					\$0.13					
Rehabilitation Fund	W			\$0.04					\$0.04					
JA Plan	W			\$0.01					\$0.01					
BCBCBTU Fund	W			\$0.05					\$0.05					
D&A Society	W			\$0.01					\$0.01					
PIAB Fund	W			\$0.83			\$0.83							
JTIP Fund (GST to be added)	W			\$0.10					\$0.10					
MIRA (GST to be added)	W			\$0.17					\$0.17					
SUB	W			\$0.10			\$0.10							
CIBF (Affiliation/Benefit Fund) *	W			\$0.18			\$0.18							
Industry Enhancement Fund	W		\$0.10					\$0.10						
Job Ready Dispatch	W			\$0.20					\$0.20					
Canadian Training Fund	W			\$0.05			\$0.05							

\$4.64

\$5.975

\$7.31

\$4.64

\$5.975

\$7.31

Note:

Total Employer Contributions - Straight Time Hours

Total Employer Contributions - 1.5X Overtime Hours

Total Employer Contributions - 2X Overtime Hours

Employer Contributions marked "E" paid based on hours Earned, those marked "W" paid based on hours Worked
Union Remittance form combines CIBF, JAPlan, Rehabilitation Fund, D&A and BCBCBTU into a single remittance of \$0.29 titled CIBF.

1. Pre-Apprentice Classification - Vacation and Stat Holiday Pay is 8%, Employer also pays MSP premiums.

UA Local 170 Standard ICI Agreement - Commercial/Institutional Projects

	October 29, 2023 Hourly Dues Canadian DC Duilding Market Canadian Debah Halman									А	pril 28, 2024			
Employee Deductions	Hourly Dues (2.5% of Straight Time Hourly Wage Rate)	Canadian Building Trades	BC Building Trades	Market Recovery & Area Training	Canadian Political Action Fund	Rehab Fund	Helmets to Hardhats	Hourly Dues (2.5% of Straight Time Hourly Wage Rate)	Canadian Building Trades	BC Building Trades	Market Recovery & Area Training	Canadian Political Action Fund	Rehab Fund	Helmets to Hardhats
	Е	E	E	E	Е	W	W	E	Е	Е	Е	E	W	W
General Foreperson	\$1.37	\$0.01	\$0.085	\$1.00	\$0.01	\$0.04	\$0.01	\$1.42	\$0.01	\$0.085	\$1.00	\$0.01	\$0.04	\$0.01
Foreperson	\$1.31	\$0.01	\$0.085	\$1.00	\$0.01	\$0.04	\$0.01	\$1.36	\$0.01	\$0.085	\$1.00	\$0.01	\$0.04	\$0.01
Journeyperson	\$1.14	\$0.01	\$0.085	\$1.00	\$0.01	\$0.04	\$0.01	\$1.18	\$0.01	\$0.085	\$1.00	\$0.01	\$0.04	\$0.01
Building Trades Helper	\$0.99	\$0.01	\$0.085	\$1.00	\$0.01	\$0.04	\$0.01	\$1.03	\$0.01	\$0.085	\$1.00	\$0.01	\$0.04	\$0.01
Apprentices:														
8th 6 months	\$0.9718	\$0.01	\$0.085	\$0.775	\$0.01	\$0.04	\$0.01	\$1.01	\$0.01	\$0.085	\$0.775	\$0.01	\$0.04	\$0.01
7th 6 months	\$0.91	\$0.01	\$0.085	\$0.775	\$0.01	\$0.04	\$0.01	\$0.95	\$0.01	\$0.085	\$0.775	\$0.01	\$0.04	\$0.01
6th 6 months	\$0.86	\$0.01	\$0.085	\$0.775	\$0.01	\$0.04	\$0.01	\$0.89	\$0.01	\$0.085	\$0.775	\$0.01	\$0.04	\$0.01
5th 6 months	\$0.80	\$0.01	\$0.085	\$0.65	\$0.01	\$0.04	\$0.01	\$0.83	\$0.01	\$0.085	\$0.65	\$0.01	\$0.04	\$0.01
4th 6 months	\$0.74	\$0.01	\$0.085	\$0.65	\$0.01	\$0.04	\$0.01	\$0.77	\$0.01	\$0.085	\$0.65	\$0.01	\$0.04	\$0.01
3rd 6 months	\$0.69	\$0.01	\$0.085	\$0.65	\$0.01	\$0.04	\$0.01	\$0.71	\$0.01	\$0.085	\$0.65	\$0.01	\$0.04	\$0.01
2nd 6 months	\$0.63	\$0.01	\$0.085	\$0.65	\$0.01	\$0.04	\$0.01	\$0.65	\$0.01	\$0.085	\$0.65	\$0.01	\$0.04	\$0.01
1st 6 months	\$0.63	\$0.01	\$0.085	\$0.65	\$0.01	\$0.04	\$0.01	\$0.65	\$0.01	\$0.085	\$0.65	\$0.01	\$0.04	\$0.01

	Total Employee Deductions								
	Straight Time Hours	1.5X Overtime Hours	2X Overtime Hours						
General Foreperson	\$2.53	\$3.77	\$5.00						
Foreperson	\$2.47	\$3.68	\$4.89						
Journeyperson	\$2.30	\$3.42	\$4.55						
Building Trades Helper	\$2.15	\$3.20	\$4.25						
Apprentices:									
8th 6 months	\$1.90	\$2.83	\$3.75						
7th 6 months	\$1.84	\$2.74	\$3.64						
6th 6 months	\$1.79	\$2.66	\$3.53						
5th 6 months	\$1.61	\$2.38	\$3.16						
4th 6 months	\$1.55	\$2.30	\$3.05						
3rd 6 months	\$1.49	\$2.21	\$2.93						
2nd 6 months	\$1.43	\$2.13	\$2.82						
1st 6 months	\$1.43	\$2.13	\$2.82						

Total Employee Deductions									
Straight Time Hours	1.5X Overtime Hours	2X Overtime Hours							
\$2.58	\$3.84	\$5.10							
\$2.52	\$3.75	\$4.98							
\$2.34	\$3.47	\$4.62							
\$2.19	\$3.25	\$4.33							
\$1.95	\$2.89	\$3.84							
\$1.89	\$2.81	\$3.72							
\$1.83	\$2.71	\$3.60							
\$1.64	\$2.44	\$3.22							
\$1.58	\$2.34	\$3.10							
\$1.52	\$2.25	\$2.98							
\$1.46	\$2.16	\$2.86							
\$1.46	\$2.16	\$2.86							

Note:

Employee deductions marked "E" deducted based on hours Earned, those marked "W" deducted based on hours Worked Market Recovery & Area Training is split 80/20



UA Local 170 Standard ICI Agreement - LNG CANADA PROJECT ONLY

			(October 29, 202	3		April 28, 2024				
Breakdown of Monetary Package		Straight Time Hourly Wage Rate	Vacation & Holiday Pay (12%)	Pension	Total Employer Contributions	Total Monetary Package	Straight Time Hourly Wage Rate	Vacation & Holiday Pay (12%)	Pension	Total Employer Contributions	Total Monetary Package
General Foreperson	120%	\$69.55	\$8.35	\$5.50	\$4.44	\$87.84	\$72.05	\$8.65	\$5.75	\$4.44	\$90.89
Foreperson	115%	\$66.65	\$8.00	\$5.50	\$4.44	\$84.59	\$69.05	\$8.29	\$5.75	\$4.44	\$87.53
Journeyperson	100%	\$57.96	\$6.96	\$5.50	\$4.44	\$74.86	\$60.04	\$7.20	\$5.75	\$4.44	\$77.43
Building Trades Helper	86.9%	\$50.37	\$6.04	\$5.50	\$4.44	\$66.35	\$52.17	\$6.26	\$5.75	\$4.44	\$68.62
Apprentices:											
8 th 6 months	85%	\$49.27	\$5.91	\$4.68	\$4.44	\$64.30	\$51.03	\$6.12	\$4.89	\$4.44	\$66.48
7 th 6 months	80%	\$46.37	\$5.56	\$4.40	\$4.44	\$60.77	\$48.03	\$5.76	\$4.60	\$4.44	\$62.83
6 th 6 months	75%	\$43.47	\$5.22	\$4.13	\$4.44	\$57.26	\$45.03	\$5.40	\$4.31	\$4.44	\$59.18
5 th 6 months	70%	\$40.57	\$4.87	\$3.85	\$4.44	\$53.73	\$42.03	\$5.04	\$4.03	\$4.44	\$55.54
4 th 6 months	65%	\$37.67	\$4.52	\$3.58	\$4.44	\$50.21	\$39.03	\$4.68	\$3.74	\$4.44	\$51.89
3 rd 6 months	60%	\$34.78	\$4.17	\$3.30	\$4.44	\$46.69	\$36.02	\$4.32	\$3.45	\$4.44	\$48.23
2 nd 6 months	55%	\$31.88	\$3.83	\$3.03	\$4.44	\$43.18	\$33.02	\$3.96	\$3.16	\$4.44	\$44.58
1 st 6 months	55%	\$31.88	\$3.83	\$3.03	\$4.44	\$43.18	\$33.02	\$3.96	\$3.16	\$4.44	\$44.58

Employer Contributions		October 29, 2023	April 28, 2024		
Union Benefit Plan	W	\$2.67	\$2.67		
CLR Dues	W	\$0.13	\$0.13		
Rehabilitation Fund	W	\$0.04	\$0.04		
JA Plan	W	\$0.01	\$0.01		
BCBCBTU Fund	W	\$0.05	\$0.05		
D&A Society	W	\$0.01	\$0.01		
PIAB Fund	W	\$0.83	\$0.83		
JTIP Fund (GST to be added)	W	\$0.10	\$0.10		
MIRA (GST to be added)	W	\$0.17	\$0.17		
SUB	W	\$0.10	\$0.10		
CIBF (Affiliation/Benefit Fund)	W	\$0.18	\$0.18		
Industry Enhancement Fund	W	\$0.10	\$0.10		
Canadian Training Fund	W	\$0.05	\$0.05		
* Total Employer Contributions - Straight Time Hours		\$4.44	\$4.44		
* Total Employer Contributions - 1.5X Overtime Hours		\$4.44	\$4.44		
* Total Employer Contributions - 2X Overtime Hours		\$4.44	\$4.44		

Note:

Employer Contributions marked "E" paid based on hours Earned, those marked "W" paid based on hours Worked Union Remittance form combines CIBF, JAPlan, Rehabilitation Fund, D&A and BCBCBTU into a single remittance of \$0.29 titled CIBF.

UA Local 170 Standard ICI Agreement - Industrial Projects

			Oct	ober 29, 2023		April 28, 2024								
Employee Deductions	Hourly Dues (2.5% of Straight Time Hourly Wage Rate)	Canadian Building Trades	BC Building Trades	Market Recovery & Area Training	Canadian Political Action Fund	Rehab Fund	Helmets to Hardhats	Hourly Dues (2.5% of Straight Time Hourly Wage Rate)	Canadian Building Trades	BC Building Trades	Market Recovery & Area Training	Canadian Political Action Fund	Rehab Fund	Helmets to Hardhats
	E	E	Е	E	E	W	W	E	E	Е	E	E	W	W
General Foreperson	\$1.55	\$0.01	\$0.085	\$1.00	\$0.01	\$0.04	\$0.01	\$1.61	\$0.01	\$0.085	\$1.00	\$0.01	\$0.04	\$0.01
Foreperson	\$1.49	\$0.01	\$0.085	\$1.00	\$0.01	\$0.04	\$0.01	\$1.54	\$0.01	\$0.085	\$1.00	\$0.01	\$0.04	\$0.01
Journeyperson	\$1.29	\$0.01	\$0.085	\$1.00	\$0.01	\$0.04	\$0.01	\$1.34	\$0.01	\$0.085	\$1.00	\$0.01	\$0.04	\$0.01
Building Trades Helper	\$1.12	\$0.01	\$0.085	\$1.00	\$0.01	\$0.04	\$0.01	\$1.16	\$0.01	\$0.085	\$1.00	\$0.01	\$0.04	\$0.01
Apprentices:														
8th 6 months	\$1.10	\$0.01	\$0.085	\$0.775	\$0.01	\$0.04	\$0.01	\$1.14	\$0.01	\$0.085	\$0.775	\$0.01	\$0.04	\$0.01
7th 6 months	\$1.04	\$0.01	\$0.085	\$0.775	\$0.01	\$0.04	\$0.01	\$1.07	\$0.01	\$0.085	\$0.775	\$0.01	\$0.04	\$0.01
6th 6 months	\$0.97	\$0.01	\$0.085	\$0.775	\$0.01	\$0.04	\$0.01	\$1.01	\$0.01	\$0.085	\$0.775	\$0.01	\$0.04	\$0.01
5th 6 months	\$0.91	\$0.01	\$0.085	\$0.65	\$0.01	\$0.04	\$0.01	\$0.94	\$0.01	\$0.085	\$0.65	\$0.01	\$0.04	\$0.01
4th 6 months	\$0.84	\$0.01	\$0.085	\$0.65	\$0.01	\$0.04	\$0.01	\$0.87	\$0.01	\$0.085	\$0.65	\$0.01	\$0.04	\$0.01
3rd 6 months	\$0.78	\$0.01	\$0.085	\$0.65	\$0.01	\$0.04	\$0.01	\$0.80	\$0.01	\$0.085	\$0.65	\$0.01	\$0.04	\$0.01
2nd 6 months	\$0.71	\$0.01	\$0.085	\$0.65	\$0.01	\$0.04	\$0.01	\$0.74	\$0.01	\$0.085	\$0.65	\$0.01	\$0.04	\$0.01
1st 6 months	\$0.71	\$0.01	\$0.085	\$0.65	\$0.01	\$0.04	\$0.01	\$0.74	\$0.01	\$0.085	\$0.65	\$0.01	\$0.04	\$0.01

	Total Employee Deductions							
	Ctualaht Tima	1.5X	2X					
	Straight Time Hours	Overtime	Overtime					
	Hours	Hours	Hours					
General Foreperson	\$2.71	\$4.03	\$5.36					
Foreperson	\$2.65	\$3.94	\$5.24					
Journeyperson	\$2.45	\$3.64	\$4.84					
Building Trades Helper	\$2.28	\$3.39	\$4.50					
Apprentices:								
8th 6 months	\$2.03	\$3.02	\$4.01					
7th 6 months	\$1.97	\$2.93	\$3.89					
6th 6 months	\$1.90	\$2.83	\$3.75					
5th 6 months	\$1.72	\$2.55	\$3.38					
4th 6 months	\$1.65	\$2.44	\$3.24					
3rd 6 months	\$1.59	\$2.35	\$3.12					
2nd 6 months	\$1.52	\$2.25	\$2.98					
1st 6 months	\$1.52	\$2.25	\$2.98					

Total Employee Deductions									
Straight Time Hours	1.5X Overtime Hours	2X Overtime Hours							
\$2.77	\$4.12	\$5.48							
\$2.70	\$4.02	\$5.34							
\$2.50	\$3.72	\$4.94							
\$2.32	\$3.45	\$4.58							
\$2.07	\$3.08	\$4.09							
\$2.00	\$2.98	\$3.95							
\$1.94	\$2.89	\$3.83							
\$1.75	\$2.59	\$3.44							
\$1.68	\$2.49	\$3.30							
\$1.61	\$2.38	\$3.16							
\$1.55	\$2.29	\$3.04							
\$1.55	\$2.29	\$3.04							

Note:

Employee deductions marked "E" deducted based on hours Earned, those marked "W" deducted based on hours Worked Market Recovery & Area Training is split 80/20



UA Local 170 Standard ICI Agreement - Industrial Projects

				October 29, 202	3		April 28, 2024				
Breakdown of Monetary Package		Straight Time Hourly Wage Rate	Vacation & Holiday Pay (12%)	Pension	Total Employer Contributions	Total Monetary Package	Straight Time Hourly Wage Rate	Vacation & Holiday Pay (12%)	Pension	Total Employer Contributions	Total Monetary Package
General Foreman	120%	\$62.10	\$7.45	\$5.50	\$4.44	\$79.49	\$64.33	\$7.72	\$5.75	\$4.44	\$82.24
Foreman	115%	\$59.51	\$7.14	\$5.50	\$4.44	\$76.59	\$61.65	\$7.40	\$5.75	\$4.44	\$79.24
Journeyperson	100%	\$51.75	\$6.21	\$5.50	\$4.44	\$67.90	\$53.61	\$6.43	\$5.75	\$4.44	\$70.23
Building Trades Helper	86.9%	\$44.97	\$5.40	\$5.50	\$4.44	\$60.31	\$46.59	\$5.59	\$5.75	\$4.44	\$62.37
Apprentices:											
8 th 6 months	85%	\$43.99	\$5.28	\$4.68	\$4.44	\$58.39	\$45.57	\$5.47	\$4.89	\$4.44	\$60.37
7 th 6 months	80%	\$41.40	\$4.97	\$4.40	\$4.44	\$55.21	\$42.89	\$5.15	\$4.60	\$4.44	\$57.08
6 th 6 months	75%	\$38.81	\$4.66	\$4.13	\$4.44	\$52.04	\$40.21	\$4.83	\$4.31	\$4.44	\$53.79
5 th 6 months	70%	\$36.23	\$4.35	\$3.85	\$4.44	\$48.87	\$37.53	\$4.50	\$4.03	\$4.44	\$50.50
4 th 6 months	65%	\$33.64	\$4.04	\$3.58	\$4.44	\$45.70	\$34.85	\$4.18	\$3.74	\$4.44	\$47.21
3 rd 6 months	60%	\$31.05	\$3.73	\$3.30	\$4.44	\$42.52	\$32.17	\$3.86	\$3.45	\$4.44	\$43.92
2 nd 6 months	55%	\$28.46	\$3.42	\$3.03	\$4.44	\$39.35	\$29.49	\$3.54	\$3.16	\$4.44	\$40.63
1 st 6 months	55%	\$28.46	\$3.42	\$3.03	\$4.44	\$39.35	\$29.49	\$3.54	\$3.16	\$4.44	\$40.63

Employer Contributions		October 29, 2023	April 28, 2024		
Union Benefit Plan	Е	\$2.67	\$2.67		
CLR Dues	W	\$0.13	\$0.13		
Rehabilitation Fund	W	\$0.04	\$0.04		
JA Plan	W	\$0.01	\$0.01		
BCBCBTU Fund	W	\$0.05	\$0.05		
D&A Society	W	\$0.01	\$0.01		
PIAB Fund	W	\$0.83	\$0.83		
JTIP Fund (GST to be added)	W	\$0.10	\$0.10		
MIRA (GST to be added)	W	\$0.17	\$0.17		
SUB	W	\$0.10	\$0.10		
CIBF (Affiliation/Benefit Fund)	W	\$0.18	\$0.18		
Industry Enhancement Fund	W	\$0.10	\$0.10		
Canadian Training Fund	W	\$0.05	\$0.05		
* Total Employer Contributions - Straight Tim	e Hours	\$4.44	\$4.44		
* Total Employer Contributions - 1.5X Overtin	ne Hours	\$5.775	\$5.775		
* Total Employer Contributions - 2X Overtime	e Hours	\$7.11	\$7.11		

Note:

Employer Contributions marked "E" paid based on hours Earned, those marked "W" paid based on hours Worked Union Remittance form combines CIBF, JAPlan, Rehabilitation Fund, D&A and BCBCBTU into a single remittance of \$0.29 titled CIBF.

UA Local 170 Standard ICI Agreement - Industrial Projects

			Oct	ober 29, 2023		April 28, 2024								
Employee Deductions	Hourly Dues (2.5% of Straight Time Hourly Wage Rate)	Canadian Building Trades	BC Building Trades	Market Recovery & Area Training	Canadian Political Action Fund	Rehab Fund	Helmets to Hardhats	Hourly Dues (2.5% of Straight Time Hourly Wage Rate)	Canadian Building Trades	BC Building Trades	Market Recovery & Area Training	Canadian Political Action Fund	Rehab Fund	Helmets to Hardhats
	E	E	Е	E	E	W	W	E	E	Е	E	E	W	W
General Foreperson	\$1.55	\$0.01	\$0.085	\$1.00	\$0.01	\$0.04	\$0.01	\$1.61	\$0.01	\$0.085	\$1.00	\$0.01	\$0.04	\$0.01
Foreperson	\$1.49	\$0.01	\$0.085	\$1.00	\$0.01	\$0.04	\$0.01	\$1.54	\$0.01	\$0.085	\$1.00	\$0.01	\$0.04	\$0.01
Journeyperson	\$1.29	\$0.01	\$0.085	\$1.00	\$0.01	\$0.04	\$0.01	\$1.34	\$0.01	\$0.085	\$1.00	\$0.01	\$0.04	\$0.01
Building Trades Helper	\$1.12	\$0.01	\$0.085	\$1.00	\$0.01	\$0.04	\$0.01	\$1.16	\$0.01	\$0.085	\$1.00	\$0.01	\$0.04	\$0.01
Apprentices:														
8th 6 months	\$1.10	\$0.01	\$0.085	\$0.775	\$0.01	\$0.04	\$0.01	\$1.14	\$0.01	\$0.085	\$0.775	\$0.01	\$0.04	\$0.01
7th 6 months	\$1.04	\$0.01	\$0.085	\$0.775	\$0.01	\$0.04	\$0.01	\$1.07	\$0.01	\$0.085	\$0.775	\$0.01	\$0.04	\$0.01
6th 6 months	\$0.97	\$0.01	\$0.085	\$0.775	\$0.01	\$0.04	\$0.01	\$1.01	\$0.01	\$0.085	\$0.775	\$0.01	\$0.04	\$0.01
5th 6 months	\$0.91	\$0.01	\$0.085	\$0.65	\$0.01	\$0.04	\$0.01	\$0.94	\$0.01	\$0.085	\$0.65	\$0.01	\$0.04	\$0.01
4th 6 months	\$0.84	\$0.01	\$0.085	\$0.65	\$0.01	\$0.04	\$0.01	\$0.87	\$0.01	\$0.085	\$0.65	\$0.01	\$0.04	\$0.01
3rd 6 months	\$0.78	\$0.01	\$0.085	\$0.65	\$0.01	\$0.04	\$0.01	\$0.80	\$0.01	\$0.085	\$0.65	\$0.01	\$0.04	\$0.01
2nd 6 months	\$0.71	\$0.01	\$0.085	\$0.65	\$0.01	\$0.04	\$0.01	\$0.74	\$0.01	\$0.085	\$0.65	\$0.01	\$0.04	\$0.01
1st 6 months	\$0.71	\$0.01	\$0.085	\$0.65	\$0.01	\$0.04	\$0.01	\$0.74	\$0.01	\$0.085	\$0.65	\$0.01	\$0.04	\$0.01

	Total Employee Deductions							
	Ctualaht Tima	1.5X	2X					
	Straight Time Hours	Overtime	Overtime					
	Hours	Hours	Hours					
General Foreperson	\$2.71	\$4.03	\$5.36					
Foreperson	\$2.65	\$3.94	\$5.24					
Journeyperson	\$2.45	\$3.64	\$4.84					
Building Trades Helper	\$2.28	\$3.39	\$4.50					
Apprentices:								
8th 6 months	\$2.03	\$3.02	\$4.01					
7th 6 months	\$1.97	\$2.93	\$3.89					
6th 6 months	\$1.90	\$2.83	\$3.75					
5th 6 months	\$1.72	\$2.55	\$3.38					
4th 6 months	\$1.65	\$2.44	\$3.24					
3rd 6 months	\$1.59	\$2.35	\$3.12					
2nd 6 months	\$1.52	\$2.25	\$2.98					
1st 6 months	\$1.52	\$2.25	\$2.98					

Total Emp	Total Employee Deductions								
Straight Time Hours	1.5X Overtime Hours	2X Overtime Hours							
\$2.77	\$4.12	\$5.48							
\$2.70	\$4.02	\$5.34							
\$2.50	\$3.72	\$4.94							
\$2.32	\$3.45	\$4.58							
\$2.07	\$3.08	\$4.09							
\$2.00	\$2.98	\$3.95							
\$1.94	\$2.89	\$3.83							
\$1.75	\$2.59	\$3.44							
\$1.68	\$2.49	\$3.30							
\$1.61	\$2.38	\$3.16							
\$1.55	\$2.29	\$3.04							
\$1.55	\$2.29	\$3.04							

Note:

Employee deductions marked "E" deducted based on hours Earned, those marked "W" deducted based on hours Worked Market Recovery & Area Training is split 80/20



UA Local 324 Commercial Institutional Agreement

April 28, 2024

\$6.67

\$8.79

May 1, 2023

Rate ¹ 6 \$51.52 6 \$49.37 6 \$47.22 6 \$42.93	\$6.18 \$5.92	\$0.30 \$0.30	\$5.60	\$4.55					(12%) ¹			Package
6 \$47.22		¢n an		\$4.55	\$68.15		\$51.52	\$6.18	\$0.30	\$5.60	\$4.55	\$68.15
1	4	ŞU.3U	\$5.60	\$4.55	\$65.74		\$49.37	\$5.92	\$0.30	\$5.60	\$4.55	\$65.74
¢42.02	\$5.67	\$0.30	\$5.60	\$4.55	\$63.34		\$47.22	\$5.67	\$0.30	\$5.60	\$4.55	\$63.34
o 342.93	\$5.15	\$0.30	\$5.60	\$4.55	\$58.53		\$43.73	\$5.25	\$0.30	\$5.60	\$4.55	\$59.43
6 \$42.93	\$5.15	\$0.30	\$5.60	\$4.55	\$58.53		\$43.73	\$5.25	\$0.30	\$5.60	\$4.55	\$59.43
6 \$38.64	\$4.64	\$0.30	\$5.04	\$4.55	\$53.17		\$39.36	\$4.72	\$0.30	\$5.04	\$4.55	\$53.97
6 \$34.34	\$4.12	\$0.30	\$4.48	\$4.55	\$47.79		\$34.98	\$4.20	\$0.30	\$4.48	\$4.55	\$48.51
6 \$32.20	\$3.86	\$0.30	\$4.20	\$4.55	\$45.11		\$32.80	\$3.94	\$0.30	\$4.20	\$4.55	\$45.79
6 \$30.05	\$3.61	\$0.30	\$3.92	\$4.55	\$42.43		\$30.61	\$3.67	\$0.30	\$3.92	\$4.55	\$43.05
6 \$27.90	\$3.35	\$0.30	\$3.64	\$4.55	\$39.74		\$28.42	\$3.41	\$0.30	\$3.64	\$4.55	\$40.32
6 \$25.76	\$3.09	\$0.30	\$3.36	\$4.55	\$37.06		\$26.24	\$3.15	\$0.30	\$3.36	\$4.55	\$37.60
6 \$23.61	\$2.83	\$0.30	\$3.08	\$4.55	\$34.37		\$24.05	\$2.89	\$0.30	\$3.08	\$4.55	\$34.87
6 \$21.47	\$2.58	\$0.30	\$2.80	\$4.55	\$31.70		\$21.87	\$2.62	\$0.30	\$2.80	\$4.55	\$32.14
\$19.32	\$2.32	\$0.30	\$2.52	\$4.55	\$29.01		\$19.68	\$2.36	\$0.30	\$2.52	\$4.55	\$29.41
		May	1, 2023		April 28, 2024							
		\$	3.00				\$3.00					
		\$	0.13			\$0.13						
		\$	0.08						\$	80.08		
		\$	0.01						\$	0.01		
		\$	0.05						\$	0.05		
		\$	0.01						\$	0.01		
	\$0.60								\$	0.60		
E \$0.18 \$0.18			\$0.18									
E \$0.05 \$0.05			\$0.05									
	\$0.41								Ş	50.41		
	\$0.03								Ş	50.03		
	\$4.55								\$	4.55		
9 9 9	\$38.64 \$34.34 \$32.20 \$30.05 \$27.90 \$25.76 \$23.61 \$21.47	% \$38.64 \$4.64 % \$34.34 \$4.12 % \$32.20 \$3.86 % \$30.05 \$3.61 % \$27.90 \$3.35 % \$25.76 \$3.09 % \$23.61 \$2.83 % \$21.47 \$2.58	% \$38.64 \$4.64 \$0.30 % \$34.34 \$4.12 \$0.30 % \$32.20 \$3.86 \$0.30 % \$30.05 \$3.61 \$0.30 % \$27.90 \$3.35 \$0.30 % \$25.76 \$3.09 \$0.30 % \$23.61 \$2.83 \$0.30 % \$21.47 \$2.58 \$0.30 % \$19.32 \$2.32 \$0.30 May \$\$ \$\$ \$\$ \$\$ \$\$ \$\$ \$\$ \$\$ \$\$	% \$38.64 \$4.64 \$0.30 \$5.04 % \$34.34 \$4.12 \$0.30 \$4.48 % \$32.20 \$3.86 \$0.30 \$4.20 % \$30.05 \$3.61 \$0.30 \$3.92 % \$27.90 \$3.35 \$0.30 \$3.64 % \$25.76 \$3.09 \$0.30 \$3.36 % \$23.61 \$2.83 \$0.30 \$3.08 % \$21.47 \$2.58 \$0.30 \$2.80 % \$19.32 \$2.32 \$0.30 \$2.52 May 1, 2023 \$0.08 \$0.01 \$0.05 \$0.01 \$0.05 \$0.01 \$0.60 \$0.18 \$0.05 \$0.41 \$0.03	% \$38.64 \$4.64 \$0.30 \$5.04 \$4.55 % \$34.34 \$4.12 \$0.30 \$4.48 \$4.55 % \$32.20 \$3.86 \$0.30 \$4.20 \$4.55 % \$30.05 \$3.61 \$0.30 \$3.92 \$4.55 % \$27.90 \$3.35 \$0.30 \$3.64 \$4.55 % \$25.76 \$3.09 \$0.30 \$3.36 \$4.55 % \$23.61 \$2.83 \$0.30 \$3.08 \$4.55 % \$21.47 \$2.58 \$0.30 \$2.80 \$4.55 % \$19.32 \$2.32 \$0.30 \$2.52 \$4.55 \$0.08 \$0.01 \$0.08 \$0.01 \$0.05 \$0.01 \$0.60 \$0.18 \$0.05 \$0.41 \$0.03 \$0.03 \$0.03	% \$38.64 \$4.64 \$0.30 \$5.04 \$4.55 \$53.17 % \$34.34 \$4.12 \$0.30 \$4.48 \$4.55 \$47.79 % \$32.20 \$3.86 \$0.30 \$4.20 \$4.55 \$45.11 % \$30.05 \$3.61 \$0.30 \$3.92 \$4.55 \$42.43 % \$27.90 \$3.35 \$0.30 \$3.64 \$4.55 \$39.74 % \$25.76 \$3.09 \$0.30 \$3.36 \$4.55 \$37.06 % \$23.61 \$2.83 \$0.30 \$3.08 \$4.55 \$34.37 % \$21.47 \$2.58 \$0.30 \$2.80 \$4.55 \$31.70 % \$19.32 \$2.32 \$0.30 \$2.52 \$4.55 \$29.01 May 1, 2023 \$0.08 \$0.01 \$0.60 \$0.05 \$0.01 \$0.60 \$0.18 \$0.05 \$0.41 \$0.03 \$0.03 \$0.03	% \$38.64 \$4.64 \$0.30 \$5.04 \$4.55 \$53.17 % \$34.34 \$4.12 \$0.30 \$4.48 \$4.55 \$47.79 % \$32.20 \$3.86 \$0.30 \$4.20 \$4.55 \$45.11 % \$30.05 \$3.61 \$0.30 \$3.92 \$4.55 \$42.43 % \$27.90 \$3.35 \$0.30 \$3.64 \$4.55 \$39.74 % \$25.76 \$3.09 \$0.30 \$3.36 \$4.55 \$37.06 % \$23.61 \$2.83 \$0.30 \$3.08 \$4.55 \$34.37 % \$21.47 \$2.58 \$0.30 \$2.80 \$4.55 \$31.70 % \$19.32 \$2.32 \$0.30 \$2.52 \$4.55 \$29.01 May 1, 2023 \$0.08 \$0.01 \$0.05 \$0.01 \$0.05 \$0.01 \$0.05 \$0.01 \$0.05 \$0.41 \$0.03	% \$38.64 \$4.64 \$0.30 \$5.04 \$4.55 \$53.17 \$39.36 % \$34.34 \$4.12 \$0.30 \$4.48 \$4.55 \$47.79 \$34.98 % \$32.20 \$3.86 \$0.30 \$4.20 \$4.55 \$45.11 \$32.80 % \$30.05 \$3.61 \$0.30 \$3.92 \$4.55 \$42.43 \$30.61 % \$27.90 \$3.35 \$0.30 \$3.64 \$4.55 \$39.74 \$28.42 % \$25.76 \$3.09 \$0.30 \$3.36 \$4.55 \$37.06 \$26.24 % \$23.61 \$2.83 \$0.30 \$3.08 \$4.55 \$34.37 \$24.05 % \$21.47 \$2.58 \$0.30 \$2.80 \$4.55 \$31.70 \$21.87 % \$19.32 \$2.32 \$0.30 \$2.52 \$4.55 \$29.01 \$19.68 **May 1, 2023 **Since Since Sin	% \$38.64 \$4.64 \$0.30 \$5.04 \$4.55 \$53.17 \$39.36 \$4.72 \$6.34.34 \$4.12 \$0.30 \$4.48 \$4.55 \$47.79 \$34.98 \$4.20 \$6.30 \$34.34 \$4.12 \$0.30 \$4.48 \$4.55 \$47.79 \$34.98 \$4.20 \$6.30 \$32.20 \$3.86 \$0.30 \$4.20 \$4.55 \$45.11 \$32.80 \$3.94 \$6.30.5 \$3.61 \$0.30 \$3.92 \$4.55 \$42.43 \$30.61 \$3.67 \$3.67 \$32.790 \$3.35 \$0.30 \$3.64 \$4.55 \$39.74 \$28.42 \$3.41 \$3.67 \$32.80 \$3.94 \$3.35 \$0.30 \$3.64 \$4.55 \$39.74 \$28.42 \$3.41 \$3.67 \$32.80 \$3.36 \$4.55 \$39.74 \$28.42 \$3.41 \$3.15 \$32.80 \$3.36 \$4.55 \$39.74 \$28.42 \$3.15 \$32.60 \$32.61 \$2.83 \$0.30 \$3.36 \$4.55 \$37.06 \$26.24 \$3.15 \$28.31 \$23.61 \$2.83 \$0.30 \$3.08 \$4.55 \$34.37 \$24.05 \$2.89 \$34.37 \$24.05 \$24.0	% \$38.64 \$4.64 \$0.30 \$5.04 \$4.55 \$53.17 \$39.36 \$4.72 \$0.30 % \$34.34 \$4.12 \$0.30 \$4.48 \$4.55 \$47.79 \$34.98 \$4.20 \$0.30 % \$32.20 \$3.86 \$0.30 \$4.20 \$4.55 \$45.11 \$32.80 \$3.94 \$0.30 % \$30.05 \$3.61 \$0.30 \$3.92 \$4.55 \$42.43 \$30.61 \$3.67 \$0.30 % \$27.90 \$3.35 \$0.30 \$3.64 \$4.55 \$39.74 \$28.42 \$3.41 \$0.30 % \$22.576 \$3.09 \$0.30 \$3.36 \$4.55 \$37.06 \$26.24 \$3.15 \$0.30 % \$23.61 \$2.83 \$0.30 \$3.08 \$4.55 \$34.37 \$24.05 \$2.89 \$0.30 % \$21.47 \$2.58 \$0.30 \$2.80 \$4.55 \$31.70 \$21.87 \$2.62 \$0.30 \$0.08 \$0.09 \$0.30 \$2.52 \$4.55 \$29.01 \$19.68 \$2.36 \$0.30	% \$38.64 \$4.64 \$0.30 \$5.04 \$4.55 \$53.17 \$39.36 \$4.72 \$0.30 \$5.04 % \$34.34 \$4.12 \$0.30 \$4.48 \$4.55 \$47.79 \$34.98 \$4.20 \$0.30 \$4.48 % \$32.20 \$3.86 \$0.30 \$4.20 \$4.55 \$45.11 \$32.80 \$3.94 \$0.30 \$4.20 % \$30.05 \$3.61 \$0.30 \$3.92 \$4.55 \$42.43 \$30.61 \$3.67 \$0.30 \$3.92 \$27.90 \$3.35 \$0.30 \$3.64 \$4.55 \$39.74 \$28.42 \$3.41 \$0.30 \$3.64 \$257.60 \$3.09 \$0.30 \$3.36 \$4.55 \$37.06 \$26.24 \$3.15 \$0.30 \$3.36 \$23.61 \$2.83 \$0.30 \$3.08 \$4.55 \$34.37 \$24.05 \$2.89 \$0.30 \$3.08 \$21.47 \$2.58 \$0.30 \$2.80 \$4.55 \$31.70 \$21.87 \$2.62 \$0.30 \$2.80 \$0.13 \$0.01 \$0.01 \$0.01 \$0.01<	% \$38.64 \$4.64 \$0.30 \$5.04 \$4.55 \$53.17 \$39.36 \$4.72 \$0.30 \$5.04 \$4.55 % \$34.34 \$4.12 \$0.30 \$4.48 \$4.55 \$47.79 \$34.98 \$4.20 \$0.30 \$4.48 \$4.55 % \$32.20 \$3.86 \$0.30 \$4.20 \$4.55 \$45.11 \$32.80 \$3.94 \$0.30 \$4.20 \$4.55 % \$30.05 \$3.61 \$0.30 \$3.92 \$4.55 \$42.43 \$30.61 \$3.67 \$0.30 \$3.92 \$4.55 % \$27.90 \$3.35 \$0.30 \$3.64 \$4.55 \$39.74 \$28.42 \$3.41 \$0.30 \$3.36 \$4.55 % \$27.90 \$3.35 \$0.30 \$3.36 \$4.55 \$37.06 \$26.24 \$3.15 \$0.30 \$3.36 \$4.55 % \$23.61 \$2.83 \$0.30 \$3.08 \$4.55 \$34.37 \$24.05 \$2.89 \$0.30 \$3.08 \$4.55 % \$21.47 \$2.58 \$0.30 \$2.52 \$4.55 \$3

\$6.67

\$8.79

Total Employer Contributions – 1.5X Overtime Hours

Total Employer Contributions – 2X Overtime Hours

^{1.} All Employer Contributions marked "E" calculated based on Hours Earned, Employer Contributions marked "W" calculated based on Hours Worked.

^{2.} Apprentices who obtained 5700 hours by June 15, 2021 shall remain at 85%

^{3.} Although not listed in the schedule, Material Handler rate is 40%

^{4.} Vacation and Holiday Pay is not applicable to the Tool & Clothing Allowance

UA Local 324 Commercial Institutional Agreement

	1	May 1, 2023	В		April 28, 2024	ı
Employee Deductions ²	Hourly Dues (1.25% of ST Hourly rate)	STAB	Building Trust Fund	Hourly Dues (1.25% of ST Hourly rate)	STAB	Building Trust Fund
	E	W	E	E	W	E
"A" Foreperson	\$0.64	\$1.00	\$0.52	\$0.64	\$1.00	\$0.52
"B" Foreperson	\$0.62	\$1.00	\$0.49	\$0.62	\$1.00	\$0.49
"C" Foreperson	\$0.59	\$1.00	\$0.47	\$0.59	\$1.00	\$0.47
Journeyperson	\$0.54	\$1.00	\$0.43	\$0.54	\$1.00	\$0.43
Apprentices:						
7600 Hours	\$0.54	\$1.00	\$0.43	\$0.54	\$1.00	\$0.43
6650 Hours	\$0.48	\$0.90	\$0.39	\$0.48	\$0.90	\$0.39
5700 Hours ¹	\$0.43	\$0.80	\$0.34	\$0.43	\$0.80	\$0.34
4750 Hours	\$0.40	\$0.75	\$0.32	\$0.40	\$0.75	\$0.32
3800 Hours	\$0.38	\$0.70	\$0.30	\$0.38	\$0.70	\$0.30
2850 Hours	\$0.35	\$0.65	\$0.28	\$0.35	\$0.65	\$0.28
1900 Hours	\$0.32	\$0.60	\$0.26	\$0.32	\$0.60	\$0.26
951 Hours	\$0.30	\$0.55	\$0.24	\$0.30	\$0.55	\$0.24
0 – 950 Hours	\$0.27	\$0.50	\$0.21	\$0.27	\$0.50	\$0.21
Negative 950 to 0 hours	\$0.24	\$0.45	\$0.19	\$0.24	\$0.45	\$0.19

	1	May 1, 2023			April 28, 2024	
	Total En	nployee Ded	luctions	Total I	Employee Ded	uctions
Employee Deductions	Straight Time Hours	1.5X Overtime Hours	2X Overtime Hours	Straight Time Hours	1.5X Overtime Hours	2X Overtime Hours
"A" Foreperson	\$2.16	\$2.74	\$3.32	\$2.16	\$2.74	\$3.32
"B" Foreperson	\$2.11	\$2.67	\$3.22	\$2.11	\$2.67	\$3.22
"C" Foreperson	\$2.06	\$2.59	\$3.12	\$2.06	\$2.59	\$3.12
Journeyperson	\$1.97	\$2.46	\$2.94	\$1.97	\$2.45	\$2.93
Apprentices:						
7600 Hours	\$1.97	\$2.46	\$2.94	\$1.97	\$2.45	\$2.93
6650 Hours	\$1.77	\$2.21	\$2.64	\$1.77	\$2.20	\$2.64
5700 Hours ¹	\$1.57	\$1.96	\$2.34	\$1.57	\$1.96	\$2.35
4750 Hours	\$1.47	\$1.83	\$2.19	\$1.47	\$1.84	\$2.20
3800 Hours	\$1.38	\$1.72	\$2.06	\$1.38	\$1.71	\$2.05
2850 Hours	\$1.28	\$1.60	\$1.91	\$1.28	\$1.59	\$1.91
1900 Hours	\$1.18	\$1.47	\$1.76	\$1.18	\$1.47	\$1.76
951 Hours	\$1.09	\$1.36	\$1.64	\$1.08	\$1.35	\$1.61
0 – 950 Hours	\$0.98	\$1.22	\$1.46	\$0.98	\$1.22	\$1.47
Negative 950 to 0 hours	\$0.88	\$1.10	\$1.31	\$0.88	\$1.10	\$1.32

^{1.} Apprentices who obtained 5700 hours by June 15, 2021 shall remain at 85%



^{2.} All Employee Deductions marked "E" calculated based on Hours Earned, Employee Deductions marked "W" calculated based on Hours Worked.



UA Local 324 Industrial Agreement

		Octo	3	April 28, 2024							
Breakdown of Monetary Package		Straight Time Hourly Wage Rate	Vacation & Holiday Pay (12%)	Pension	Total Employer Contributions*	Total Monetary Package	Straight Time Hourly Wage Rate	Vacation & Holiday Pay (12%)	Pension	Total Employer Contributions*	Total Monetary Package
General Foreperson	120%	\$60.90	\$7.31	\$5.60	\$4.02	\$77.83	\$63.35	\$7.60	\$5.60	\$4.02	\$80.57
Foreperson	115%	\$58.36	\$7.00	\$5.60	\$4.02	\$74.98	\$60.71	\$7.29	\$5.60	\$4.02	\$77.62
Journeyperson	100%	\$50.75	\$6.09	\$5.60	\$4.02	\$66.46	\$52.79	\$6.33	\$5.60	\$4.02	\$68.74
Apprentices:											
7600 Hours	100%	\$50.75	\$6.09	\$5.60	\$4.02	\$66.46	\$52.79	\$6.33	\$5.60	\$4.02	\$68.74
6650 Hours	90%	\$45.68	\$5.48	\$5.04	\$4.02	\$60.22	\$47.51	\$5.70	\$5.04	\$4.02	\$62.27
5000 Hours (5700 Hours and 80% effective May 28, 2023)	85%	\$40.60	\$4.87	\$4.48	\$4.02	\$53.97	\$42.23	\$5.07	\$4.48	\$4.02	\$55.80
4750 Hours	75%	\$38.06	\$4.57	\$4.20	\$4.02	\$50.85	\$39.59	\$4.75	\$4.20	\$4.02	\$52.56
3800 Hours	70%	\$35.53	\$4.26	\$3.92	\$4.02	\$47.73	\$36.95	\$4.43	\$3.92	\$4.02	\$49.32
2850 Hours	65%	\$32.99	\$3.96	\$3.64	\$4.02	\$44.61	\$34.31	\$4.12	\$3.64	\$4.02	\$46.09
1900 Hours	60%	\$30.45	\$3.65	\$3.36	\$4.02	\$41.48	\$31.67	\$3.80	\$3.36	\$4.02	\$42.85
951 Hours	55%	\$27.91	\$3.35	\$3.08	\$4.02	\$38.36	\$29.03	\$3.48	\$3.08	\$4.02	\$39.61
0 - 950 Hours (50% effective May 28, 2023)	45%	\$25.38	\$3.05	\$2.80	\$4.02	\$35.25	\$23.76	\$2.85	\$2.52	\$4.02	\$33.15

Employer Contributions ¹		October 29, 2023	April 28, 2024
Health Benefit Fund	Е	\$3.00	\$3.00
CLR Dues	W	\$0.13	\$0.13
Rehabilitation Fund	W	\$0.04	\$0.04
JAPlan	W	\$0.01	\$0.01
BCBCBTU Fund	W	\$0.05	\$0.05
D&A Policy	W	\$0.01	\$0.01
Apprenticeship (Including Canadian Training Fund)	W	\$0.60	\$0.60
MTPF (GST to be added)	W	\$0.18	\$0.18
* Total Employer Contributions - Straight Time Hours		\$4.02	\$4.02
* Total Employer Contributions - 1.5X Overtime Hours		\$5.52	\$5.52
* Total Employer Contributions - 2X Overtime Hours		\$7.02	\$7.02

All Employer Contributions marked "E" calculated based on Hours Earned, Employer Contributions marked "W" calculated based on Hours Worked.

UA Local 324 Industrial Agreement

		October 29, 2023						April 28, 2024				
Employee Deductions	Hourly Dues (1.25% of ST Hourly Rate)	STAB	Building Trust Fund	Marketing Fund	Rehab Fund	Hourly Dues (1.25% of ST Hourly Rate)	STAB	Building Trust Fund	Marketing Fund	Rehab Fund		
	E	W	E	W	W	Е	W	Е	W	W		
General Foreperson	\$0.76	\$1.00	\$0.61	\$0.305	\$0.04	\$0.79	\$1.00	\$0.63	\$0.305	\$0.04		
Foreperson	\$0.73	\$1.00	\$0.58	\$0.305	\$0.04	\$0.76	\$1.00	\$0.61	\$0.305	\$0.04		
Journeyperson	\$0.63	\$1.00	\$0.51	\$0.305	\$0.04	\$0.66	\$1.00	\$0.53	\$0.305	\$0.04		
Apprentices:												
7600 Hours	\$0.63	\$1.00	\$0.51	\$0.305	\$0.04	\$0.66	\$1.00	\$0.53	\$0.305	\$0.04		
6650 Hours	\$0.57	\$0.90	\$0.46	\$0.305	\$0.04	\$0.59	\$0.90	\$0.48	\$0.305	\$0.04		
5000 Hours	\$0.51	\$0.80	\$0.41	\$0.305	\$0.04	\$0.53	\$0.80	\$0.42	\$0.305	\$0.04		
4750 Hours	\$0.48	\$0.75	\$0.38	\$0.305	\$0.04	\$0.49	\$0.75	\$0.40	\$0.305	\$0.04		
3800 Hours	\$0.44	\$0.70	\$0.36	\$0.305	\$0.04	\$0.46	\$0.70	\$0.37	\$0.305	\$0.04		
2850 Hours	\$0.41	\$0.65	\$0.33	\$0.305	\$0.04	\$0.43	\$0.65	\$0.34	\$0.305	\$0.04		
1900 Hours	\$0.38	\$0.60	\$0.30	\$0.305	\$0.04	\$0.40	\$0.60	\$0.32	\$0.305	\$0.04		
951 Hours	\$0.35	\$0.55	\$0.28	\$0.305	\$0.04	\$0.36	\$0.55	\$0.29	\$0.305	\$0.04		
0 - 950 Hours	\$0.32	\$0.50	\$0.25	\$0.305	\$0.04	\$0.30	\$0.45	\$0.24	\$0.305	\$0.04		
Monthly Dues		n/a					n/a					

	Total Er	Total Employee Deductions					
	Straight Time Hours	1.5X Overtime Hours	2X Overtime Hours				
General Foreperson	\$2.715	\$3.400	\$4.085				
Foreperson	\$2.655	\$3.310	\$3.965				
Journeyperson	\$2.485	\$3.055	\$3.625				
Apprentices:							
7600 Hours	\$2.485	\$3.055	\$3.625				
6650 Hours	\$2.275	\$2.790	\$3.305				
5000 Hours	\$2.065	\$2.525	\$2.985				
4750 Hours	\$1.955	\$2.385	\$2.815				
3800 Hours	\$1.845	\$2.245	\$2.645				
2850 Hours	\$1.735	\$2.105	\$2.475				
1900 Hours	\$1.625	\$1.965	\$2.305				
951 Hours	\$1.525	\$1.840	\$2.155				
0 - 950 Hours	\$1.415	\$1.700	\$1.985				

Total En	nployee Ded	uctions
Straight Time Hours	1.5X Overtime Hours	2X Overtime Hours
\$2.765	\$3.475	\$4.185
\$2.715	\$3.400	\$4.085
\$2.535	\$3.130	\$3.725
\$2.535	\$3.130	\$3.725
\$2.315	\$2.850	\$3.385
\$2.095	\$2.570	\$3.045
\$1.985	\$2.430	\$2.875
\$1.875	\$2.290	\$2.705
\$1.765	\$2.150	\$2.535
\$1.665	\$2.025	\$2.385
\$1.545	\$1.870	\$2.195
\$1.335	\$1.605	\$1.875

All Employee Deductions marked "E" calculated based on Hours Earned, Employee Deductions marked "W" calculated based on Hours Worked.