# cleanBC

# \* Clean Government Team



Nafiseh Arghandehpour Policy Analyst



Agustin Falco Senior Technical Advisor



David Gill Senior Policy Analyst



Claire Grant Policy Analyst



Krysia Matthews Senior Policy Analyst



Adrian Mohareb Senior Policy Analyst



Natasha Staffeldt-Jost Manager, Reporting and Assessment



Casey Pescod Senior Policy Analyst



Aliya Schwabe Project Coordinator



Burke Van Drimmelen Director



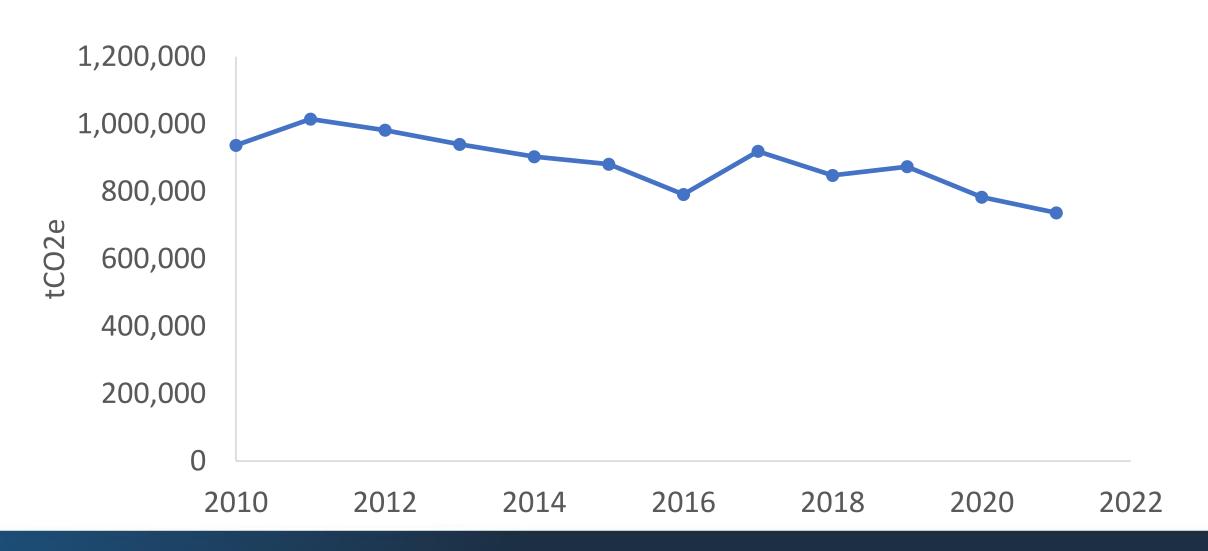
NATASHA STAFFELDT-JOST, A/MANAGER REPORTING AND ASSESSMENT, CLEAN

2021 CARBON NEUTRAL GOVERNMENT REPORTING RESULTS

GOVERNMENT

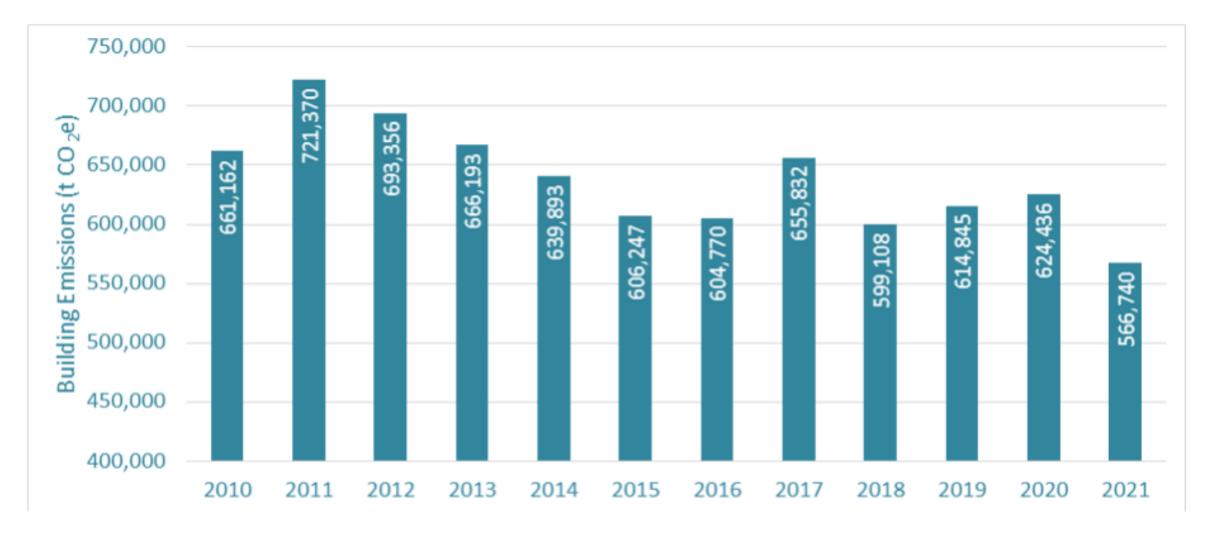
### **TOTAL EMISSIONS**





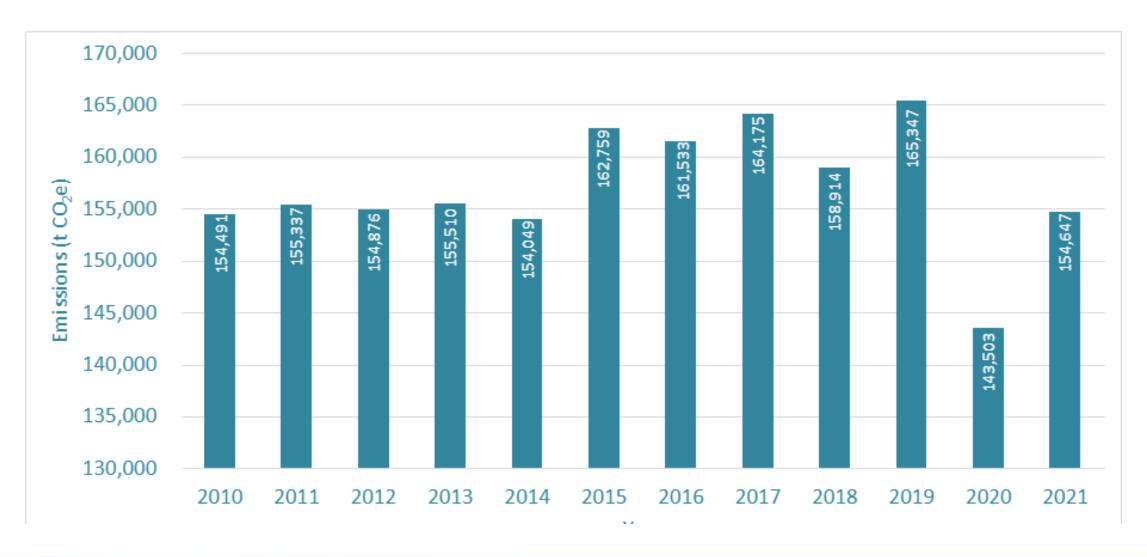
#### 2010-2021 BUILDING EMISSIONS





#### 2010-2021 TRANSPORTATION EMISSIONS





#### **2021 SURVEY HIGHLIGHTS**





- 94% PSOs undergoing retrofits
- 10 LEED certifications



- 90%+ of vehicles use gasoline or diesel
- 9% of PSOs have a Clean Fleet Plan



- Additional trees/shrubs adjacent to pathways
- Solar panels



- More examples and templates
- Climate change adaptation training
- Knowledge-sharing opportunities



## **QUESTIONS?**



DAVID GILL
SENIOR POLICY ANALYST, CLEAN
GOVERNMENT

**EMISSION FACTOR UPDATES** 



# EMISSION FACTOR UPDATES


An **emission factor** (EF) is a value that describes the rate at which a given activity releases greenhouse gases (GHGs) into the atmosphere.

#### **EMISSION FACTOR UPDATES**






Fleet



Global Warming Potentials



Electricity Emissions Factor

#### **FLEET UPDATES**



#### What's changing?





- Reducing the Emissions Factor for gasoline light duty vehicles and light duty trucks.
- Hindcasting to 2016

#### Why is it changing?

- Align with Federal regulations and reports, and age of fleets
- Increase accuracy

#### What does this mean for you?

Slightly lower fleet emissions

#### **GLOBAL WARMING POTENTIALS**





A **Global Warming Potential** is a measure of how much energy the emissions of 1 tonne of a greenhouse gas will absorb over a given period of time, relative to the emissions of 1 tonne of carbon dioxide (CO2)



## **QUESTIONS?**



KRYSIA MATTHEWS
SENIOR POLICY ANALYST,
CLEAN GOVERNMENT

NEW POSITIONS IN THE CLEAN GOVERNMENT REPORTING TOOL (CGRT)

#### **CONTEXT**



A position is a location in CGRT where data is stored



**Fleet:** PSOs are using electricity and renewable natural gas (RNG)



**Paper:** PSOs are using non-wood fibre paper

CGRT does not have positions for:

- ➤ Mobile RNG
- ➤ Mobile electricity
- ➤ Alternative paper types

#### WHAT WE HEARD



 Imminent need for accurate reporting of offset-exempt emissions from electric buses and RNG buses



- Mobile electricity:
  - Challenges in distinguishing from stationary electricity
  - Excellent questions on accounting, implementation in CGRT

• Interest in more accurate reporting of alternative paper types





#### **NEW POSITIONS**

- Mobile Energy Use
  - Natural Gas Mobile Use (existing category)
    - Mobile Natural Gas (R100)
  - Electricity Mobile Use (new category)
    - Mobile electricity BC Integrated Grid BC Hydro
    - Mobile electricity BC Fort Nelson Grid

#### **SOURCES OF EMISSIONS**



#### **Stationary Consumption (Buildings)**

- Direct Emissions
- Indirect Energy Emissions

#### **Mobile Consumption (Fleet)**

Direct Emissions

Electricity

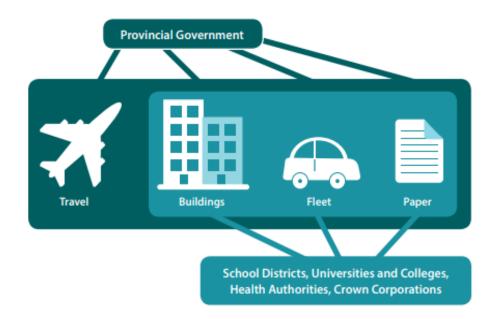
**Indirect Energy Emissions** 

#### **Procurement (Paper)**

Indirect Emissions

#### **Fugitive Emissions**

Direct Emissions (Refrigerants)



# PILOT PROJECT: REPORTING 2022 EMISSIONS FROM ELECTRIC BUSES



- Working with school districts to accurately report emissions from electric buses
- Need to accurately account for offset-exempt emissions

Not a School District but interested in participating in the pilot?

Please email us: <u>Carbon.Neutral@gov.bc.ca</u>



#### **CONTACT INFORMATION**

Thank You!

Clean Government Team

Carbon.Neutral@gov.bc.ca