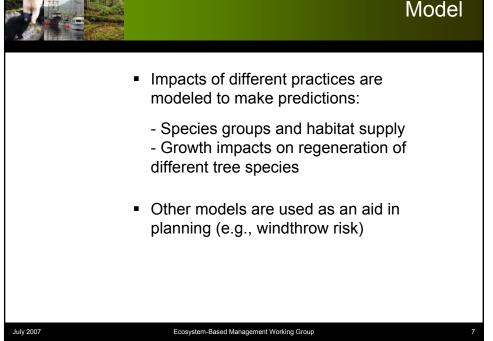
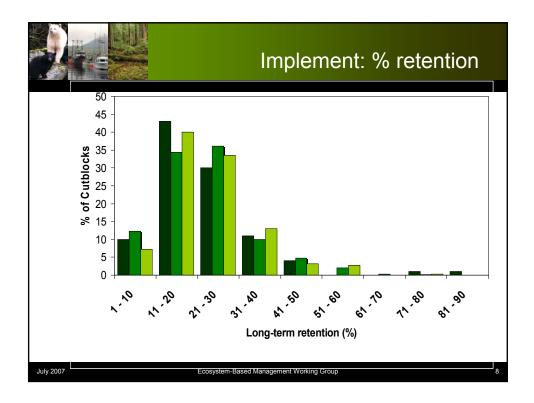
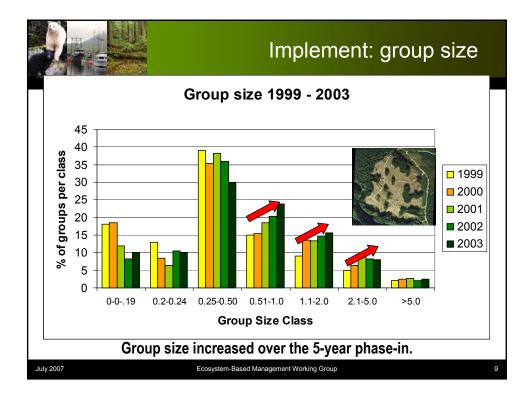


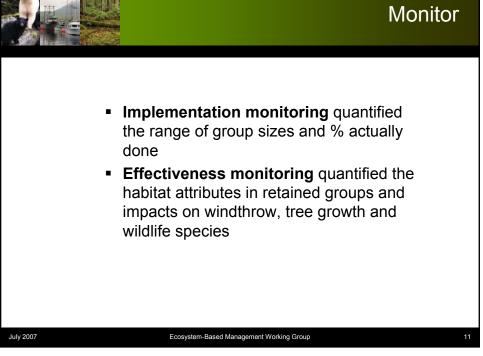
Model

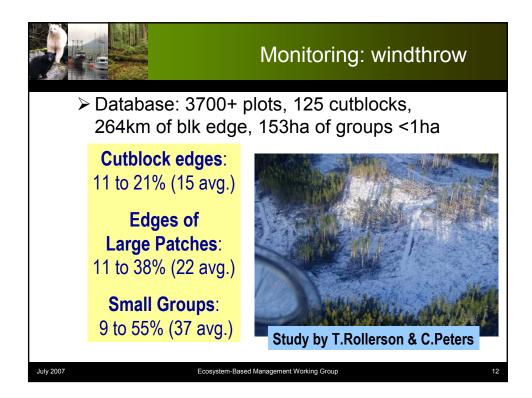





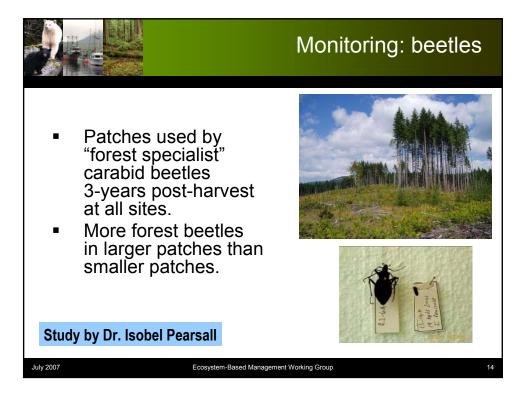


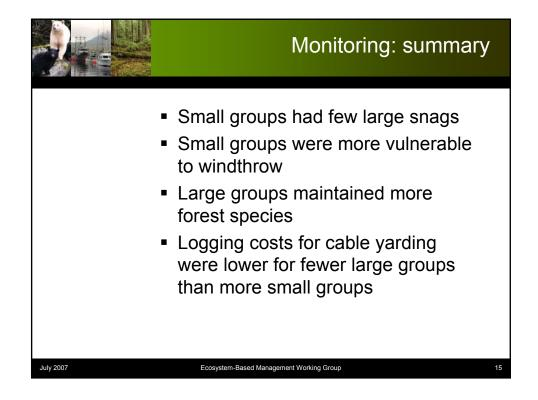
	Implement: stand attributes				
 Gro Gro Gro Gro Gro 	erage group size: oups with snags: oups with deciduous: oups on riparian: oups on rock outcrops: oups on scrubby trees:	0.9 - 1.1 ha 63 - 80% 7 - 16% 21 - 43% 14 - 16% 6 - 16%			
July 2007	Ecosystem-Based Management Wor	Total Groups sampled: 1591 2000: 489 2001: 426 2002: 302 2003: 374			











		ŀ	Assess and Adjust		
	Feedback monitodecision making decisions about	frameworl	k to inform		
	Objectives	Large Group	Small Group	Dispersed	
	Old forest species	+++	++	+	
	Large snags	++	+	-	
	Windthrow	-			
	Cost	-			
	¥	¥	*		
July 2007	Ecosystem-Base	ed Management Working	Group		

