Appendix 2. Field Guidelines for the Selection of Free Growing Stands to Space (FS 448)

Introduction

These field guidelines incorporate forest health considerations into the decision-making process for selecting free growing stands suitable for spacing. These guidelines address biological, financial and forest health factors that can affect the success of a spacing activity and the subsequent growth, yield and value of a spaced stand.

Remember: the decision key and forest health matrices are only guidelines to assist field personnel in selecting stands for spacing. They are structured to provide a logical process for selecting free growing stands for spacing; not to limit decision making in the field. In certain cases, local knowledge and experience, or other tools may be more accurate or appropriate than these guidelines.

How to use the Field Guidelines

These guidelines are a simple tool to assist field personnel in selecting stands for spacing. There are always exceptions (e.g., when a stand is eliminated from spacing through the decision key process but is still considered for spacing).

The process of working through these guidelines is as follows:

- The guidelines are separated into coast and interior because different species and conditions exist.
 Determine whether your stand is under coastal or interior conditions (e.g., if in a transition area) and use the appropriate set of guidelines.
- 2. Candidate stands are first run through the biological decision key to eliminate the least desirable stands for spacing (e.g., too old, too young, poor site productivity). Key stand data (e.g., species, height, functional live crown ratio, stems/ha, site index) collected through various surveys are compared to appropriate biological criteria within the decision key to determine the eligibility of a stand for spacing. Compare stand data on a criterion-by-criterion basis until the stand is either eliminated by one or more biological criteria or is determined to be acceptable for spacing.

If a stand is eliminated by specific biological criteria, consider carefully whether the stand might be suitable for spacing at a later date.

Stands selected for spacing through this decision key process are then reviewed for forest health concerns. For guidance on spacing treatment options, the level of pest incidence in the stand is compared to the current incidence thresholds within the appropriate pest agent matrix. Stands with low pest incidence (minimal) may be spaced normally with brush or chain saw without concern for forest health. Where incidence increases (alternative or intensive), however, the matrices provide guidance on what options are available for carrying out a spacing activity.

Coastal





COASTAL

INTERIM FIELD GUIDELINES FOR THE SELECTION OF FREE GROWING STANDS TO SPACE

These decision keys were made to assist new field personnel in selecting candidate free growing stands for spacing. This decision key process can be adapted to each species and localized where more species-specific information is required. Before using this decision key, you should collect as much information as possible from the following documents; the Silviculture Prescription (formerly Pre-Harvest Silviculture Prescription) for the stand, any silviculture surveys completed for the stand, and if possible, the pre-stand tending survey.

IF THIS INFORMATION IS NOT AVAILABLE, STOP NOW AND COLLECT IT.

DECISION KEY FOR THE PRESCRIPTION OF SPACING FREE GROWING

STANDS FOR COASTAL BI	RESCRIPTION OF SPACING FREE GROWING RITISH COLUMBIA
	: western hemlock, a true fir, western redcedar, Douglas-fir or Sitka stal mountains and islands physiographic region go to 2
2. What will be the average heig	ht of the crop or leave trees after spacing?
	target height requirement as specified in the Silviculture Harvest Silviculture Prescription (PHSP) to be considered to be too young for treatment
• >12 m	low priority
greater than minimum targ	get height but less than 12 m go to 3
3. What is the average functiona	I live crown ratio for the 800 best crop or leave trees per hectare?
• <30%	do not treat
• ≥30%	go to 4
What will be the average height planned residual stand after the	nt to diameter ratio in similar units (i.e., Ht (cm); DBH (cm)) for the he spacing treatment?
• >100	do not treat
• 90–100 (show caution in I	nigh wind or snow areas) low priority
• <90	go to 5
5. What is the number of total co	oniferous trees per hectare?
• <900	do not treat
• 900–1500	low priority
• >1500	go to 6
6. What is the site index for the	target crop tree species in the stand?
 site index <20 m 	do not treat
 site index ≥20 m 	go to the Coastal Forest Health Decision Key and Matrices





COASTAL FOREST HEALTH DECISION KEY MATRICES

The important forest health agents on the coast that you should be able to recognize are:

Root Diseases

Armillaria root disease – damage agent code DRA Black stain root disease – DRB Laminated root rot – DRL Annosus root disease – DRN

· Dwarf mistletoe

Western hemlock dwarf mistletoe - DMH

Insect

Spruce (white pine) weevil - IWS

· Stem rust

White pine blister rust - DSB

This decision key and the attached host-forest health agent threshold matrices are intended to be used in conjunction with the spacing decision key. This key is only applicable to those stands or strata of a stand that are being considered for spacing free growing stands. It is the purpose of this key to quickly place stands into a category of disease risk level. Any density control intended to fulfill the obligations of basic silviculture (e.g., to meet free growing) should be prescribed only after consulting the recommendations given in the Forest Health guidebooks.

STEP 1: Does the most recent survey for the candidate stand identify the presence of any of the above important forest health agents?

STEP 2: Are you working in a high hazard biogeoclimatic unit for the planned crop tree species and an important forest health agent? (Use the Forest Health guidebooks or other sources.)

STEP 3:

Apply the Minimal Disease Treatment Level instructions:

There are no restrictions on stand management operations. However, unless root disease is completely absent from the stand, consideration should be given, where possible, to favouring tolerant or moderately susceptible tree species as crop trees where ecologically appropriate. Treat other health factors by selectively removing affected host trees during the spacing or removing infected parts.

STEP 4: Which of the following statements best describes the most recent stand survey information about the current stands forest health condition?

No information exists:

Then conduct a pre-stand tending survey or a silviculture survey so that you can properly assess stand damage and the forest agent responsible (and re-do STEP 4).

Survey data indicate:

NO occurrence of DRA or DRL root disease or less than 10 infected trees per hectare,

or

NO overtopping residual hemlock trees infected with dwarf mistletoe that jeopardize the health of the young trees,

n

Little or no hazard from spruce weevil due to the geographical location of the stand.

If All Are True

Apply the Minimal Disease Treatment Level instructions:

There are no restrictions on stand management operations. However, unless root disease is completely absent from the stand, consideration should be given, where possible, to favouring tolerant or moderately susceptible tree species as crop trees where ecologically appropriate. Treat other health factors by selectively removing affected host trees during the spacing or removing infected parts.

If No — The survey data indicate:

There is a good reason to believe that the incidence of a forest health agent constitutes a pest and is therefore a risk to achieving resource management objectives. **Go to STEP 5**.

STEP 5: The resource management objectives for the stand or strata are primarily directed at the timber resource?

If YES go to STEP $\boldsymbol{6}$

If NO, consult the appropriate forest health guidebook for options and advice to achieve other resource management objectives and to lessen the risk from specific forest health agents. Evaluate the need for a forest health survey.

- STEP 6: Determine the forest health agent's incidence level as per the survey techniques described in the appropriate forest health guidebooks. Go to STEP 7.
- STEP 7: Consult the forest health agent incidence class-host susceptibility decision matrix or the general technical advice before implementing spacing. Make a note of the disease treatment level from the matrix and evaluate the recommended options for inclusion in the stand management prescription.



COASTAL FOREST HEALTH MATRICES

MATRIX NO. 1

Forest Health Agent: DRL (Laminated root rot) Location: Coast and Transition subzones Incidence level based on: Line Transect survey method

		Incidence of root disease to host based on survey			
Host susceptibility ¹	Tree species	Low < 2%	Medium 2–5%	High > 5%	
Н	Fd, B, Hm	M2	А	I	_
M	Lw, Hw, Ss, Se	М	M	Α	
T	Pw, PI	М	M	M	
I	Cw, Decid.	-	-	_	

¹ Host susceptibility: High, Moderate, Tolerant and Immune

Minimal Disease Treatment Level:

There are no restrictions on stand management operations. However, where laminated root rot is not completely absent from the stand or stratum, one should attempt to favour immune, tolerant or moderately susceptible species as crop trees where ecologically appropriate and accomplishing stand management objectives.

Alternate Disease Treatment Level:

There is a risk when spacing of increasing the problem from laminated root rot by increasing inoculum levels. High susceptibility host species should be restricted to less than 60% of the stand composition.

Strategy 1: is to favour immune or tolerant species especially where they can act as a buffer surrounding an infection centre or tree. Broadleaf tree species maybe the only other choice in areas with high levels of root disease and limited alternative coniferous species.

Strategy 2: to manage the root disease in young stands fall bridge trees concurrent with the spacing treatment and favour alternative tree species that do not suffer mortality or growth loss from this root disease. This strategy of bridge tree removal is accomplished through the felling of what appear to be healthy "bridge trees" adjacent to an infected or symptomatic tree or infection centre. The goal is to impede the under ground fungal pathways for tree-to-tree spread of the disease.

Intensive Disease Treatment Level:

² Disease treatment level: Minimal, Alternative and Intensive

Forest Health Agent: DRA (Armillaria root disease)

Location: Transition subzones

Incidence level based on: Line Transect survey method

		Incidence of root disease to host based on survey			
Host susceptibility ¹	Tree species	Low < 2%	Medium 2-5%	High > 5%	
Н	Fd, B, S	M ²	А	I	
M	Cw, Cy, Hw, Pw	M	M/A	Α	
T		M	M	М	

¹ Host susceptibility: High, Moderate and Tolerant

Minimal Disease Treatment Level:

There are no restrictions on stand management operations. However, where Armillaria root disease is not completely absent from the stand or stratum, one should attempt to favour tolerant or moderately susceptible species as crop trees where ecologically appropriate. The high susceptibility host species should be restricted to less than 20% of the stand composition.

Alternate Disease Treatment Level:

There is a risk when spacing of increasing the problem from the Armillaria root disease by increasing the inoculum levels. The highly susceptible host species should be restricted to less than 20% of the stand composition. Consult your regional forest health specialist for clarification.

Three strategies to manage root disease in young stands are applicable to the Armillaria root disease.

Strategy 1: is to favour moderately susceptible species especially where they can act as a buffer surrounding an infection centre or tree. It is most important to retain these less susceptible tree species when they fall within 5 m of an infected tree or centre. Broadleaf tree species maybe the only other choice in areas with high levels of root disease and limited alternative coniferous species.

Strategy 2: chemical spacing (chemicals that kill root systems rapidly) or bridge tree removal are two additional spacing activities that may be used.

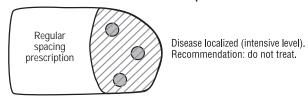
Strategy 3: inoculum removal may be accomplished through "pop-up spacing." Pop-up spacing is still experimental and not yet recommended on an operational basis. It is a method that uses a small feller buncher or excavator to "pop-up" infected trees and roots out of the ground. Factors to consider before prescribing this method on an experimental basis are slope, soil and site sensitivity, and operator skill.

Intensive Disease Treatment Level:

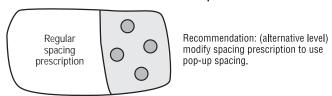
² Disease treatment level: Minimal, Alternative and Intensive

Stratify forest health concerns out

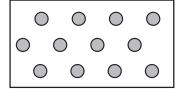
Block A - restratification possible



Block B - restratification possible



Block C - restratification not possible



Evenly spaced over entire block. Recommendation: (Alternative level) modify spacing prescription and space where possible. (Intensive level) consult regional forest health specialist.

Figure 1. Example of restratification.

Restratification of a surveyed block may localize a pest agent problem (e.g., Armillaria) and permit continuation of regular spacing on the remaining portion of the block. Blocks A and B demonstrate that restratification is possible. When Block A was surveyed, armillaria was found to have reached the intensive level. For this block no spacing is recommended in the shaded area. The rest of Block A can be normally spaced.

When Block B was surveyed, Armillaria was found to have reached the alternative level. It was recommended that pop-up spacing be carried out in the shaded area of this block and regular spacing in the remaining part.

It was not possible to re stratify Block C. The distribution of Armillaria was uniform over the entire block. If the incidence of Armillaria was found to have reached the alternative level, the spacing prescription could be modified to carry out pop-up spacing over the entire block. If the incidence level of Armillaria was intensive, the recommendation should be to consult your regional forest health specialist.

MATRIX NO. 2a

Forest Health Agent: DRA (Armillaria root disease)

Location: Coastal subzones

Incidence level based on: Line Transect survey method

Armillaria root disease does not cause significant damage on the coast. Armillaria-caused mortality as single trees or small groups of trees is quite common on young coastal plantations, but mortality ceases at about age 20–25 years. The present problems with Armillaria in young coastal stands are a direct result of reforesting with a single, susceptible species (i.e., Douglas-fir). Future problems can be minimized by mixed planting of two or more species to lower the chances of infections and reduce the impact of mortality on stocking.

MATRIX NO. 3

Forest Health Agent: DRN (Annosus root disease) Location: Coast and Transition subzones

Incidence level based on: n/a

There is currently no formal survey or management thresholds for the annosus root disease (DRN). Survey results for this disease may be recorded in stand opening files, but no treatment options are currently recommended. If this disease is present on your sites, consult with your regional forest pathologist.

The pathogen is an aggressive colonizer of stumps (both clearcut and thinning), but there is no evidence that it causes significant mortality or detectable crown symptoms in spacing-age trees. Damage by Annosus is mainly in the form of butt rot that develops over the life of a stand. Hence, surveys won't detect it even if present. The pathogen is an aggressive invader of large wounds and, once it enters the bole, it can spread very quickly, causing extensive decay.

There are no restrictions on stand management operations where this is the sole root disease affecting the stand. However, where it occurs with one of the other root diseases, consider the total stand incidence level for all the root diseases for disease treatment level instructions.

A note of caution is warranted about being careful during any silviculture activity not to wound residual stems, especially when spacing Hw, B, or Ss.

Host susceptibility ¹		Incidence of root disease to host based on survey		
	Tree species	Low < 2%	Medium 2–5%	High > 5%
Н	Hw, S, A	M1	A1	I
M	Cw, Fd	M	M/A ²	A1
T	PI	M	M	M/A ²
1	Broadleaves	M	M	M

¹ Except transition subzones with Armillaria or Tomentosus, then the next highest treatment level is recommended.

² Check with Root Disease Management Guidebook.

Forest Health Agent: DMH (Hemlock dwarf mistletoe) Location: all coastal western hemlock stands Incidence level based on: any ground survey

Western hemlock dwarf mistletoe significantly affect forests and forest resource management objectives in the coastal western hemlock forest type. The evaluation and a suitable prescription for this disease is required in this situation. The negative effects of dwarf mistletoe include reducing tree growth, lowering wood quality and causing mortality.

Management actions directed at dwarf mistletoe are best taken at the harvesting stage. Cutblock shape can help to minimize the spread of dwarf mistletoe into the young regenerated stand. If any overtopping trees are found with mistletoe infection they should be removed or girdled to create valuable wildlife tree habitat

When spacing an infected stand without any overtopping infected hemlock trees, the recommendation is that all infected stems be cut, even at the risk of creating a temporary void in the stand. If the void size created would be unacceptably large, the infected trees left should have the least amount of crown mistletoe infection or be less than 3 m in height. All young trees with stem infections should be removed

The highest priority for crop tree selection when spacing goes to dominant and co-dominant non-infected host species or acceptable non-susceptible tree species. Non-infected intermediate trees should have medium priority. Lowest priority is assigned to dominant and co-dominant trees with less than one half of the branches in the lower two thirds of the live crown infected with mistletoe.

Forest Health Agent: IWS (Spruce weevil) Location: Coastal and Transition subzones

(throughout the range of Sitka, Engelmann and white spruce but not on the

Queen Charlotte Islands)

Incidence level based on: any ground survey

The spruce weevil attacks and kills the leading shoot of spruce trees. Although this damage causes no direct mortality, it can produce unacceptable growth loss and stem deformation in young spruce. High hazard ecosystems can be identified from observations, surveys and weather data.

There are two methods for identifying ecosystems that may be susceptible to spruce weevil infestations. The first methods uses observations and survey data to delineate known areas of infestation. The second method is based on the developmental requirements of the weevil. The theoretical distribution of the weevil is based on climatic and topographic information. Hazard maps have been produced for some regions.

The Vancouver Forest Region has species selection guidelines for each hazard area. Low hazard areas can have Sitka spruce in accordance with the normal species selection guidelines. Medium hazard areas require caution. Spruce tree species used conservatively (of up to only 20% of the stand composition) is recommended. High hazard areas should have an alternative tree species to spruce grown as the crop tree species and a limit of spruce to 10% maximum of the total stocking.

Spacing in high hazard ecosystems may lead to increased weevil damage. It is recommended in high hazard areas to delay the spacing treatment until the average stand height reaches 12 m or about 25–30 years of age. In previously attacked stands, spacing can be used to remove the most severely deformed weevil attacked trees and allow for the increased radial growth of the residual trees.

MATRIX NO. 6

Forest Health Agent: DSB (white pine blister rust) Location: Coastal and Transition subzones Incidence level based on: silviculture surveys

Where natural wild white pine stock is counted as an acceptable species toward total number of well-spaced stems/ha at free growing, it must be pruned. If Idaho rust resistant stock is counted towards total well spaced stems/ha, pruning is at the discretion of the District Manager.

Management of white pine is not possible if the majority of pine stems have lethal blister rust infections. A lethal infection is defined as either an infection of the stem (canker) or on a branch and within 15 cm of the stem. The sampling for this disease can be either through the usual silviculture survey plot technique or with the use of sample strips of fixed width. The ability to meet the guidelines in Appendix 2 of the *Pine Stem Rust Management* and *Pruning* guidebooks will help to determine if white pine can be managed in a particular stand type.

Interior



INTERIOR INTERIM FIELD GUIDELINES FOR THE SELECTION OF FREE GROWING STANDS TO SPACE

These decision keys were made to assist new field personnel in selecting candidate free growing stands for spacing. This decision key process can be adapted to each species and localized where more species-specific information is required. Before using this decision key, you should collect as much information as possible from the following documents; the Silviculture Prescription (formerly Pre-Harvest Silviculture Prescription) for the stand, any silviculture surveys completed for the stand, and if possible, the pre-stand tending survey.

IF THIS INFORMATION IS NOT AVAILABLE, STOP NOW AND COLLECT IT.

DECISION KEY FOR THE PRESCRIPTION OF SPACING FREE GROWING STANDS FOR INTERIOR BRITISH COLUMBIA

STANDS FOR INTERIOR BRITISH COLUMBIA	
The major crop tree species is: lodgepole pine, ponderosa pine, white spruce, E redcedar, hemlock, western larch, interior Douglas-fir or subalpine fir	
2. What will be the average height of the crop or leave trees after spacing?	
 less than the minimum target height requirement as specified in the Silvic (SP) or Pre-Harvest Silviculture Prescription (PHSP) to be or free growing 	
greater than 10 m	low priority
greater than minimum target height but less than 10 m	go to 3
3. What is the average functional live crown ratio for the 800 best crop or leave	trees per hectare?
• <30%	do not treat
• ≥30%	go to 4
4. What will be the average height to diameter ratio in similar units (i.e., Ht (cm); planned residual stand after the spacing treatment?	DBH (cm)) for the
· >120	do not treat
 100–120 (show caution in high wind or snow areas) 	low priority
• <100	go to 5
5. What is the target crop tree species?	
lodgepole pine, spruce, true fir, wet belt Douglas-fir, redcedar or hemlock	go to 6
dry belt Douglas-fir, Ponderosa pine, white pine or western larch	go to 9
6. The number of total stems per hectare range from:	
• <2500	low priority
• ≥2500	go to 7

<60%		very low priority
• ≥60%		go to 8
3. What is the site index for the	target tree species in the stand?	
• site index <15 m		very low priority
 site index ≥15 m 	go to the Interior Forest Health Decisi	ion Key and Matrices
9. The number of total stems pe	er hectare range from:	
• <1500		low priority
• ≥1500		go to 10
D. What is a visual assessment	for the clumpiness of the stand's stems?	
distinctly clumpy distribu	tion	go to 11
only somewhat clumpy or	r unknown/unsure and with >2500 sph	low priority
unknown, unsure or not or	clumpy and with ≤2500 sph	very low priority
1. What is the site index class for	or the target crop tree species in the stand?	
• site index <15 m		do not treat
 site index ≥15 m 	go to the Interior Forest Health Decisi	ion Key and Matrices



INTERIOR FOREST HEALTH DECISION KEY AND MATRICES

The important forest health agents in the B.C. interior that you should be able to recognize are:

· Root diseases

Armillaria root disease – damage agent code DRA

Laminated root rot - DRL

Tomentosus root rot - DRT

Blackstain root disease - DRB

· Dwarf mistletoes

Lodgepole pine dwarf mistletoe - DMP

Western larch dwarf mistletoe - DML

Douglas-fir dwarf mistletoe – DMF

Insects and animal damage

Spruce (white pine) weevil – IWS

Red squirrel (Tamiasciurus genus) - WS

Stem rusts

White pine blister rust - DSB

Comandra blister rust - DSC

Western gall rust - DSG

Stalactiform blister rust – DSS

This decision key and the attached host-forest health agent threshold matrices are intended to be used in conjunction with the spacing decision key. This key is only applicable to those stands or strata of a stand that are being considered for spacing free growing stands. It is the purpose of this key to quickly place stands into a category of disease risk level. Any density control intended to fulfill the obligations of basic silviculture (e.g., to meet free growing) should be prescribed only after consulting the recommendations given in the Forest Health guidebooks.

STEP 1: Does the most recent survey for the candidate stand identify the presence of any of the above important forest health agents?

If YES go to STEP 4 If NO go to STEP 2

STEP 2: Are you working in a high hazard biogeoclimatic unit for the planned crop tree species and an important forest health agent? (Use the Forest Health guidebooks or other sources.)

If YES go to STEP 4 If NO go to STEP 3

STEP 3: Have the appropriate alternative or intensive disease treatment measures to control and reduce the incidence of the forest health agent been taken?

Apply the Minimal Disease Treatment Level instructions

There are no restrictions on stand management operations. However, unless root disease is completely absent from the stand, consideration should be given, where possible, to favouring tolerant or moderately susceptible tree species as crop trees where ecologically appropriate. Treat other health factors by selectively removing host trees during the spacing or removing infected parts.

STEP 4: Which of the following statements best describes the most recent stand survey information about the current stand's forest health condition?

No information exists:

Then conduct a pre-stand tending survey or a silviculture survey so that you can properly assess stand damage and the forest agent responsible (and re-do STEP 4).

Survey data indicate:

NO occurrence of DRA or DRL root diseases or less than 10 infected trees per hectare, and NO occurrence of DRT root disease or less than 5 infected trees per hectare,

or

NO overtopping residual trees infected with dwarf mistletoe that jeopardize the health of the young trees,

10

NO occurrence or proximate occurrence of insect or animal damage,

٥r

NO occurrence of stem rusts on any portion of the crop trees.

If All Are True

Apply the Minimal Disease Treatment Level instructions

There are no restrictions on stand management operations. However, unless root disease is completely absent from the stand, consideration should be given, where possible, to favouring tolerant or moderately susceptible tree species as crop trees where ecologically appropriate. Treat other health factors by selectively removing host trees during the spacing or removing infected parts.

If No — The survey data indicate:

There is a good reason to believe that the incidence of a forest health agent constitutes a pest and is therefore a risk to achieving resource management objectives. **Go to STEP 5**.

STEP 5: The resource management objectives for the stand or strata are primarily directed at the timber resource?

If YES go to STEP 6

If NO, consult the appropriate forest health guidebook for options and advice to achieve other resource management objectives and to lessen the risk from specific forest health agents. Evaluate the need for a forest health survey.

- STEP 6: Determine the forest health agent's incidence level as per the survey techniques described in the appropriate forest health guidebooks. Go to STEP 7.
- STEP 7: Consult the forest health agent incidence class-host susceptibility decision matrix or the general technical advice before implementing spacing. Make a note of the disease treatment level from the matrix and evaluate the recommended options for inclusion in the stand management prescription.





INTERIOR FOREST HEALTH MATRICES

MATRIX NO. 1

Forest Health Agent: DRA (Armillaria root disease)

Location: Interior subzones

Incidence level based on: Line Transect survey method

		Incider	nce of root disease based on survey	to host
Host susceptibility ¹	Tree species	Low < 2%	Medium 2-5%	High > 5%
Н	S, Fd, B	A ²	I	I
M	Hw, Cw, PI, Pw	M	M	Α
T	Lw, Py, A, E	M	M	М

¹ Host susceptibility: High, Moderate and Tolerant

Minimal Disease Treatment Level:

There are no restrictions on stand management operations. However, where Armillaria is not completely absent from the stand or stratum, one should attempt to favour tolerant or moderately susceptible species as crop trees where ecologically appropriate.

Alternate Disease Treatment Level:

There is a risk when spacing of increasing the problem from Armillaria root disease by increasing the inoculum levels. The highly susceptible host species should be restricted to less than 20% of the stand composition. Consult your regional forest health specialist for clarification.

 $Three \ strategies \ to \ manage \ root \ disease \ in \ young \ stands \ are \ applicable \ to \ the \ Armillaria \ root \ disease.$

Strategy 1: is to favour moderately susceptible species especially where they can act as a buffer surrounding an infection centre or tree. It is most important to retain these less susceptible tree species when they fall within 5 m of an infected tree or centre. Broadleaf tree species maybe the only other choice in areas with high levels of root disease and limited alternative coniferous species.

Strategy 2: chemical spacing (chemicals that kill root systems rapidly) may be used.

Strategy 3: inoculum removal may be accomplished through "pop-up spacing." Pop-up spacing is still experimental and not yet recommended on an operational basis. It is a method that uses a small feller buncher or excavator to "pop-up" infected trees and roots out of the ground. Factors to consider before prescribing this method on an experimental basis are slope, soil and site sensitivity, and operator skill.

Intensive Disease Treatment Level:

² Disease treatment level: Minimal, Alternative and Intensive

Forest Health Agent: DRL (Laminated root rot)

Location: Interior subzones

Incidence level based on: Line Transect survey method

		Incidence of root disease to host based on survey			
Host susceptibility ¹	Tree species	Low < 2%	Medium 2-5%	High > 5%	
Н	Fd	M ²	А	I	
M	Hw, Lw, S	M	M	Α	
T	Pines	M	M	М	
1	Cw, Decid.	-	-	-	

¹ Host susceptibility: High, Moderate, Tolerant and Immune

Minimal Disease Treatment Level:

There are no restrictions on stand management operations. However, where laminated root rot is not completely absent from the stand or stratum, one should attempt to favour immune, tolerant or moderately susceptible species as crop trees where ecologically appropriate and accomplishing stand management objectives.

Alternate Disease Treatment Level:

There is a risk when spacing of increasing the problem from the laminated root rot by increasing the inoculum levels. The high susceptibility host species should be restricted to less than 60% of the stand composition.

Strategy 1: to manage the root disease in young stands fall bridge trees concurrent with the spacing treatment and favour alternative tree species that do not suffer mortality or growth loss from this root disease. This strategy of bridge tree removal is accomplished through the felling of what appear to be healthy "bridge trees" adjacent to an infected or symptomatic tree or infection centre. The goal is to impede the under ground fungal pathways for tree-to-tree spread of the disease.

Strategy 2: is to favour immune or tolerant species especially where they can act as a buffer surrounding an infection centre or tree. Broadleaf tree species maybe the only other choice in areas with high levels of root disease and limited alternative coniferous species.

Intensive Disease Treatment Level:

² Disease treatment level: Minimal, Alternative and Intensive

Forest Health Agent: DRT (Tomentosus root rot)

Location: Interior subzones

Incidence level based on: Line Transect survey method

		Incidence of root disease to host based on survey		
Host susceptibility ¹	Tree species	Low < 2%	Medium 2–5%	High > 5%
Н	S	M ²	А	I
М	PI	M	M/A	I/A
T	B, Cw, Fd, Hw, Lw, Py	M	M	M
1	Deciduous		_	

¹ Host susceptibility: High, Moderate, Tolerant and Immune

Minimal Disease Treatment Level:

There are no restrictions on stand management operations.

Alternate Disease Treatment Level:

When spacing using conventional means, favour immune, tolerant or moderately susceptible tree species where ecologically appropriate. Broadleaf tree species maybe the only choice in areas with high levels of root disease and limited alternative coniferous species. The highly susceptible host species should be restricted to less than 40% of the stand composition.

Intensive Disease Treatment Level:

² Disease treatment level: Minimal, Alternative and Intensive

Forest Health Agent: DRB (Blackstain root disease)

Location: Interior subzones Incidence level based on: n/a

There is currently no formal survey or management thresholds for blackstain root disease. Survey results for this disease may be recorded in stand opening files, but no treatment options are currently recommended. If this disease is present on your sites, consult with your regional forest pathologist.

There are no restriction on stand management operations where this is the sole root disease located in the stand. Where it occurs with one of the other three important interior root diseases, consider the total stand incidence level for all the root diseases.

MATRIX NO. 5

Forest Health Agent: All Dwarf Mistletoes DMP, DML, DMF

Location: Interior subzones

Incidence level based on: any ground survey

The dwarf mistletoes significantly affect forests and forest resource management objectives in the interior lodgepole pine, southern interior Douglas-fir and western larch forest types. The evaluation and suitable prescriptions for this disease are required in these situations. The negative effects of dwarf mistletoes include reducing tree growth, lowering wood quality and causing mortality.

Management actions directed at dwarf mistletoe are best taken at the harvesting stage. Cutblock shape can help to minimize the spread of dwarf mistletoe into the young regenerated stand. If any overtopping trees are found with mistletoe infection they should be removed or girdled to create valuable wildlife tree habitat.

When spacing an infected stand on any site without overtopping infected trees of the same host tree species, the recommendation is that all infected stems be cut, even at the risk of creating a temporary void in the stand. If the void size would be unacceptably large, infected trees left should have the least amount of crown mistletoe infection. This includes any lodgepole pine, western larch or Douglas-fir less than 3 m in height and with a mistletoe infection limited to the lower half of the stem. All young trees with stem infections should be removed.

The highest priority for crop tree selection when spacing goes to dominant and co-dominant non-infected host species or acceptable non-susceptible tree species. Non-infected intermediate trees should have medium priority. Lowest priority is assigned to dominant and co-dominant trees with less than one half of the branches in the lower two thirds of the live crown infected with mistletoe.

MATRIX NO. 6

Forest Health Agent: IWS (Spruce weevil)

Location: Interior subzones

(throughout the range of Engelmann and white spruce)

Incidence level based on: any ground survey

The spruce weevil attacks and kills the leading shoot of spruce trees. Although this damage causes no direct mortality, it can produce unacceptable growth loss and stem deformation in young spruce. High hazard ecosystems can be identified from observations, surveys and weather data.

There are two methods for identifying ecosystems that may be susceptible to spruce weevil infestations. The first methods uses observations and survey data to delineate known areas of infestation. The second method is based on the developmental requirements of the weevil. The theoretical distribution of the weevil is based on climatic and topographic information. Hazard maps have been produced for some of the regions.

Low hazard areas can have spruce species in accordance with the normal species selection guidelines. Medium hazard areas are requiring of caution and spruce used conservatively, up to 20% of the stand composition is recommended. High hazard areas should have an alternative tree species to spruce grown as the crop tree species and a limit of spruce to 10% maximum of the total stocking.

Spacing in high hazard ecosystems may lead to increased weevil damage. It is recommended in high hazard areas to delay the spacing treatment until the average stand height reaches 12 m or about 25–30 years of age. In previously attacked stands, spacing can be used to remove the most severely deformed weevil attacked trees and allow for the increased radial growth of the residual trees.

Forest Health Agent: All stem rusts DSB, DSC, DSG, DSS

Location: Interior subzones

Incidence level based on: Silviculture surveys

	Lodgepole pine stem rust incidence			
Tree species	Low 0–15%	Medium 15–25%	High > 25%	
PI/DSC	M1	А	1	
PI/DSS	M	А	1	
PI/DSG	M	Α	1	

¹ Disease treatment level: Minimal Alternative and Intensive

The stem rusts are divided into two groups based on the actions to be considered when prescribing spacing. The two groups are: lodgepole pine stem rusts and western white pine blister rust.

Lodgepole pine stem rusts

The recommended actions for the differing disease treatment levels follow.

Minimal Disease Treatment Level:

There are no restrictions on stand management operations. It is recommended to direct the cutting at infected stems as much as possible.

Alternate Disease Treatment Level:

Select non-host crop trees that are ecologically suited to the site. Cut all stems having lethal infections. Lethal infections are stem infections or branch infections within 60 cm of the stem for DSC and DSS and 10 cm for DSG. Schedule treatment for mid-May to mid-June to maximize the visibility of the infections.

For pure lodgepole pine stands, spacing to leave additional stems (target stocking plus additional stems/ha) may be appropriate.

Intensive Disease Treatment Level:

If this site has not previously been surveyed it is recommended that spacing be delayed for 3–5 years, followed by a re-survey. One should delay the spacing until the incidence level is equal to or less than 25% or consider not treating the stand for this host species. Consult with your regional forest health specialist.

Western white pine blister rust

Where wild local white pine stock is to be counted towards the numbers of healthy free growing stems in the stand, a commitment to the necessary pruning treatments for the control of the white pine blister rust must be made. Pruning Idaho rust resistant stock for free growing assessment purposes is at the discretion of the district manager. Management of white pine is not possible if the majority of pine stems have lethal blister rust infection. A lethal infection is defined as either an infection of the stem (canker) or on a branch and within 15 cm of the stem. The sampling for this disease can be either through the usual silviculture survey plot technique, or with the use of sample strips of fixed width. The ability to meet the guidelines in Appendix 2 of the *Pine Stem Rust Management* and *Pruning* guidebooks will help to determine if white pine can be managed in a particular stand type.