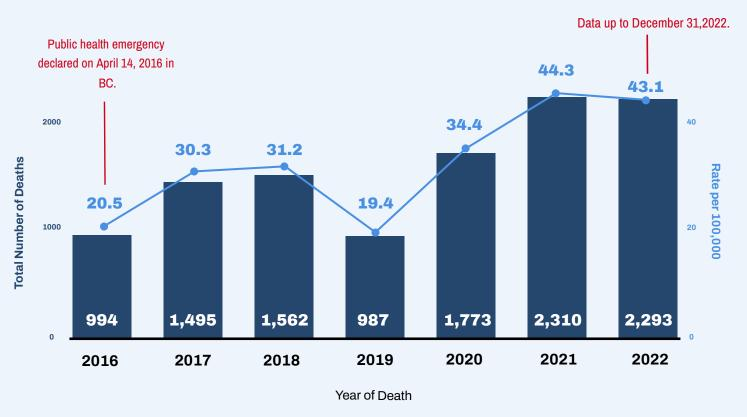
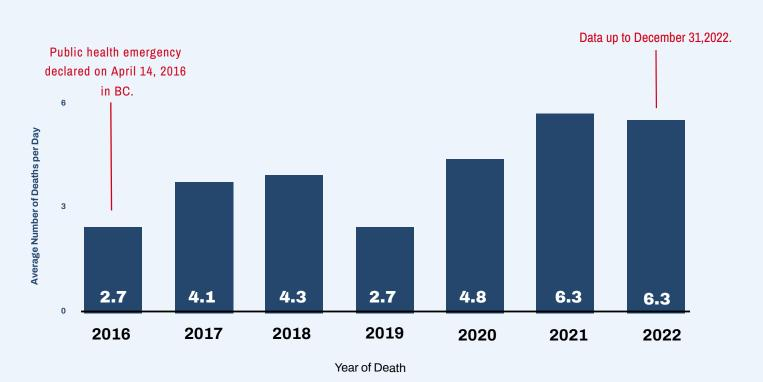
Illicit Drug Toxicity Deaths in BC, January 1, 2016 - December 31, 2022

Posted March 7, 2023

Illicit Drug Toxicity Deaths and Death Rate per 100,000 Population



Average Number of Illicit Drug Toxicity Deaths per Day



Illicit Drug Toxicity Deaths in BC, January 1 - December 31, 2022



Posted March 7, 2023

Overall, in **2022:**

Equating to an average of

6.3

deaths per day.

4

There were

a total of

2,293

suspected illicit drug toxicity deaths.

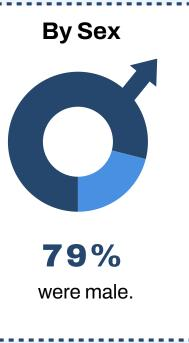


Equating to

a rate of

43.1

deaths per 100,000 population.





By Place of Injury



55%

at private residences.



29%

at other inside residences.

(e.g. social and supportive housing, SROs, shelters, and hotels and other indoor locations)



15% at **outdoor locations**. (e.g. parks, vehicles, sidewalks)

By Health Authority of Injury

