General Information



Introduction

The Agency is responsible for the registration, and certification of vital events through the administration of the *Vital Statistics Act*, *Marriage Act*, and *Name Act*. Statistical information contained in this report is summary data provided by the Agency for use by government agencies, health planners, researchers, and the general public. In order to maintain confidentiality the information does not disclose personally identifiable data.

Registrations

Section 44 of the *Vital Statistics Act* states: "As soon as convenient after January 1 in each year, the chief executive officer must make, for the use of the Legislative Assembly and for public information, a statistical report of the births, stillbirths, marriages, deaths, adoptions and changes of name registered during the preceding calendar year."

The table below is presented to fulfill these requirements.

VITAL EVENTS REGISTERED IN BRITISH COLUMBIA IN 2010

Event Type	Residents	Non-Residents	Total
Live Births	43,667	211	43,878
Deaths	31,143	285	31,428
Stillbirths	457	11	468
Marriages ¹	19,969	2,342	22,311
Adoptions	536	80	616
Changes of Name ²	4,684	-	4,684

Note: ¹Residents include marriages where only one party was a British Columbia resident, as well as those where both parties were residents.

Most of the information in this report pertains to residents of BC. Specifically, live birth, stillbirth, and death statistics summarize events that occurred in the province to BC residents only, and exclude events to non-residents except where noted. Marriage statistics summarize all events that occurred in the province to either residents or non-residents. Vital events that occurred to BC residents outside the province are not shown in this report. Statistics Canada makes adjustments in its publications for events that occur to Canadians outside their province of usual residence.

²These registrations resulted in 5,147 name changes.

VITAL EVENT DATA

Data presented in this report are based on registrations of birth, stillbirth, death, and marriage as reported to the Agency. Registration requirements for each type of event are outlined briefly as follows:

Live Births: The *Vital Statistics Act* prescribes the legal requirements for the registration of live births. The parent(s) of the child have the responsibility to complete the Registration of Live Birth within 30 days of the event. The physician or registered midwife who was in attendance at the birth must complete a Notice of Live Birth or Stillbirth (NOB) form which must be made available to the Agency within 48 hours of the event. Other requirements must be met if the birth was not attended by a physician or registered midwife.

Stillbirths: In the event of a stillbirth, the parent(s) must complete the Registration of Stillbirth. The physician or registered midwife who was in attendance at the birth must complete a Notice of Live Birth or Stillbirth (NOB) form. In addition, a physician or coroner is required to complete the Medical Certification of Stillbirth portion of the Registration of Stillbirth and deliver it to the funeral director who in turn submits it to the Agency.

Deaths: The physician in attendance at the last illness of the deceased person, or the coroner conducting an inquiry into the death of the person is required to complete a Medical Certification of Death. The Registration of Death is completed by the informant with assistance from the funeral home. The funeral home director submits both documents to the Agency to complete the registration and proceeds to issue the burial permit.

Marriages: The *Marriage Act* prescribes the legal qualifications of individuals to marry, the authorization of religious representatives and marriage commissioners to perform the marriage ceremony, and the solemnization of marriage. Under the *Marriage Act*, the Agency licences religious representatives of established religious denominations who desire the authority to solemnize marriage. The Agency recommends for appointment marriage licence issuers and marriage commissioners to perform civil ceremonies.

MEDICAL CODING

The Notice of Live Birth or Stillbirth (NOB) includes information on birth weight, gestation, and mode of delivery, as well as abnormalities of the infant and complications of pregnancy, labour, and delivery. The Medical Certification of Death and the Medical Certification of Stillbirth include information on the immediate cause of death or stillbirth, antecedent causes giving rise to the immediate cause, and other significant conditions contributing to the death or stillbirth. This information is processed by medically trained staff using the World Health Organization's International Statistical Classification of Diseases (ICD) coding scheme.

Since the early 1900s, the ICD has been revised regularly in order to reflect advances in medical science and changes in diagnostic terminology. The ninth revision of ICD (ICD-9) was used for medical coding of birth complications and causes of death from 1979 until 1999. Coding according to the tenth revision (ICD-10) was implemented at the beginning of the year 2000. Many changes in the codes and in the rules for selection of the underlying cause of death precluded direct comparison of data in ICD-10 with data from earlier years. Translation tables were used, and extensive manual reviews and recoding of data from ICD-9 to ICD-10 were completed in order to be able to provide trend data in this annual report.

TIME PERIODS

This report pertains to events that occurred in the calendar year 2010. Selected tables present aggregate information for the previous five-year period. These broader time periods permit more meaningful tests of statistical significance when analyzing data at sub-provincial levels, and can smooth out random fluctuations that occur when annual numbers are small. For regional health status profiles, readers are encouraged to refer to measures of statistical significance and use data presented for the five-year aggregates.

The data for earlier years have been updated and may differ from other publications. Readers should treat this report as a replacement of previous publications and avoid comparisons with tables in earlier publications.

5

POPULATION DATA

Mid-year population estimates for incorporated communities, local health areas, and health regions were provided by BC STATS, Ministry of Citizens' Services. In the mortality section of this report, a 'standard population' is used in the calculation of Age Standardized Mortality Rates (ASMR) and Potential Years of Life Lost Standardized Rates (PYLLSR). The Agency has used the 1991 Canadian Census population as the 'standard population' in the calculation of these age-standardized measures since 1998. Please refer to Standard Population in the Glossary for a more detailed description and the Methodology section for examples of computations of measures and statistical tests.

SPATIAL ANALYSIS AND MAPPING

This report presents regional analyses using data dissemination areas used by the Ministry of Health (Health Authority (HA), Health Service Delivery Area (HSDA), and Local Health Area (LHA)) and for incorporated communities (see Figures 1 and 2). This continues the practice established in 2001 and provides HAs with a consistent time series of health status indicators for their regions. Health care services are managed and delivered by five HAs that govern, plan, and coordinate services regionally within 16 HSDAs. The Interior Health Authority encompasses four HSDAs. Fraser, Vancouver Coastal, Vancouver Island, and Northern Health Authorities each consist of three HSDAs. HSDAs can be further divided into LHAs. Vital events are allocated to these data dissemination areas by the postal codes recorded on registration documents.

Marriages are assigned geographically by the postal code of the location where the marriage ceremony was performed; other vital events are assigned by the usual residence of the parents (for live births and stillbirths) or the decedent (for deaths).

Converting statistical data to maps can often reveal relationships that are not readily discernable in tabular form. The maps in this report present local health area data ranked by quintiles and allow easy visual examination of spatial patterns. Although statistics for all LHAs are presented in the maps, emphasis should be placed on those that are statistically significant. Maps have been included in the Vital Statistics Annual Reports since 1989 in order to disseminate relevant community level health information to the public and to local health service providers, planners, and educators. These allow communities to address their own specific health challenges and identify local health priorities. This can foster locally based solutions and more appropriate decision making.

TERMS, METHODS, AND COMPUTATIONAL EXAMPLES

Readers are encouraged to refer to the Glossary for explanations of terms. The Methodology section provides examples of computations of measures and statistical tests.

FIGURE 1

LOCAL HEALTH AREA MAP

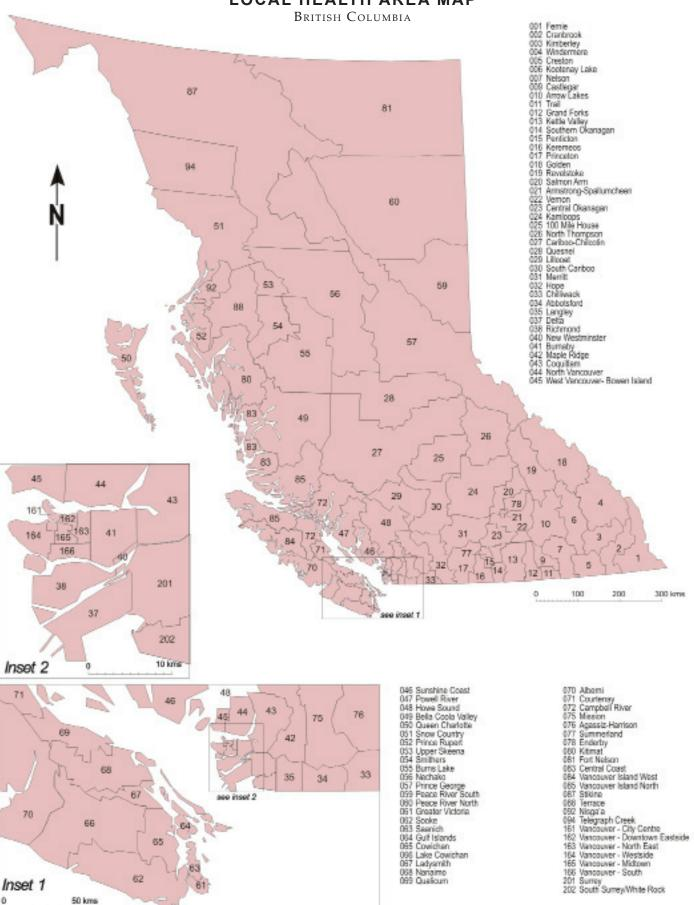
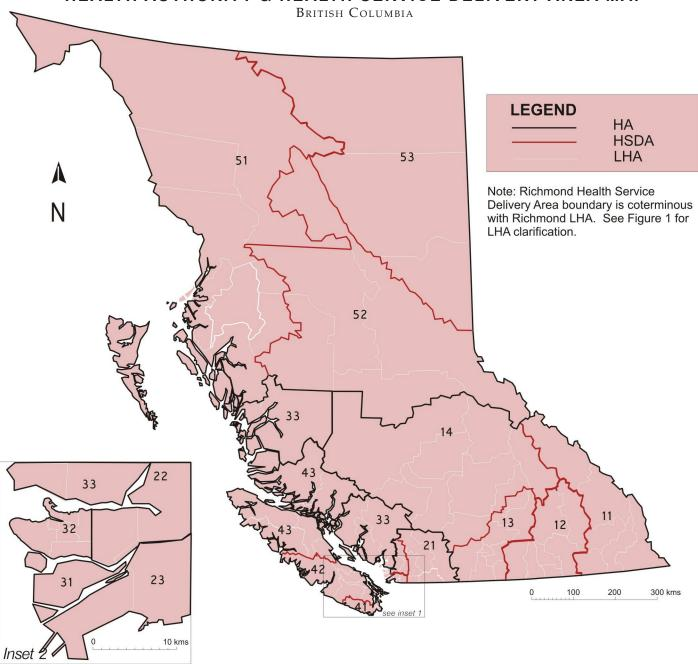
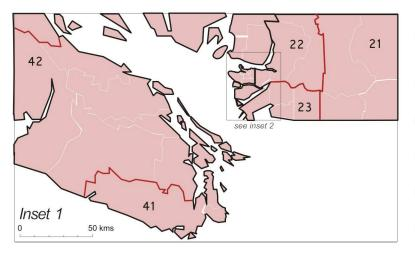


FIGURE 2
HEALTH AUTHORITY & HEALTH SERVICE DELIVERY AREA MAP





Health Authorities		Health	Service Delivery Areas
01	Interior	11	East Kootenay
		12	Kootenay Boundary
		13	Okanagan
		14	Thompson Cariboo Shuswa
02	Fraser	21	Fraser East
		22	Fraser North
		23	Fraser South
03	Vancouver Coastal	31	Richmond
		32	Vancouver
		33	North Shore/Coast Garibald
04	Vancouver Island	41	South Vancouver Island
		42	Central Vancouver Island
		43	North Vancouver Island
05	Northern	51	Northwest
		52	Northern Interior
		53	Northeast
06	Provincial Health S	ervices	Authority
			= 1.5.1