# **Kootenay Lake Recovery Update**



#### Public Meeting – Balfour Community Hall February 21<sup>st</sup>, 2023

Eva Schindler (Resource Manager) Matt Neufeld (Fisheries Section Head) Will Warnock (Aquatic Specialist) Molly Teather (Fish Biologist) Marley Bassett (Fish Restoration Biologist)

B.C. Ministry of Forests

## Kootenay Lake First Nations Acknowledgement

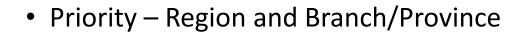


• Territory of the Ktunaxa Nation and people as well as the Salishan speaking peoples

 Salishan refers to the language grouping that includes Okanagan (Syilx), Sinixt and Secwepemc

## **Kootenay Lake**

- Large sized rainbows and bull trout
- Rely on kokanee to attain size
- >40,000 angler days
- Regional and Provincially significant fishery
- \$6 Million in direct annual expenditures when performing







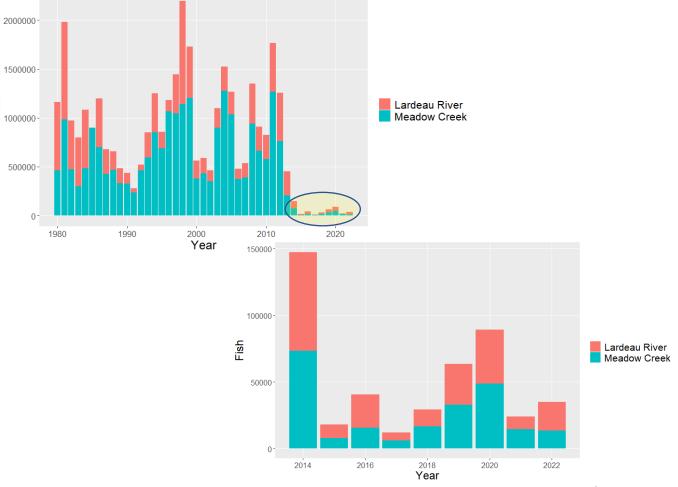




#### The Issue



- Low kokanee survival has reduced spawner numbers since 2014 from 1 million or more, to average ~38,000
- 2022 north arm escapement: ~35,000 spawners
- Fishery Effects angling effort ½ of prior peak, and \$3 million annually lost to direct regional expenditure
- New, likely stable state without intervention



MoF, Nelson, FWCP



ARTICLE

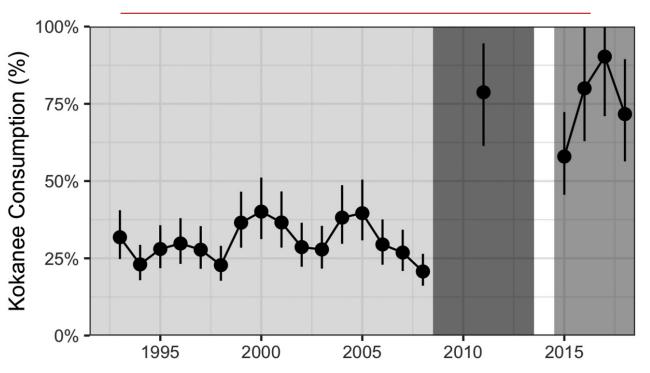
## **Cause of Kootenay Lake Kokanee Collapse**

- Predators (Gerrards and Bull Trout) drove the initial collapse of kokanee in 2012-2014.
- Predators are holding kokanee in a "predator pit" they cannot escape from. – Kootenay lake is now in an "alternative stable state"
- There is scientific consensus on this, and the evidence has been peer reviewed.
  - Paper is free access here: https://cdnsciencepub.com/doi/full/10.1139/cjfas-2020-0410
- How do we know?
  - Predator diets, growth and population abundance can be used to calculate consumption and compared to prey supply.
- What was the underlying cause of too many predators/too few prey?
  - Not fully understood
  - Perfect storm of climate events, high kokanee and Gerrard abundance
  - Some interacting factors cannot be ruled out (e.g., IHN)



#### Kootenay Lake kokanee (*Oncorhynchus nerka*) collapse into a predator pit

Will G. Warnock, Joseph L. Thorley, Steven K. Arndt, Tyler J. Weir, Matthew D. Neufeld, Jeff A. Burrows, and Greg F. Andrusak

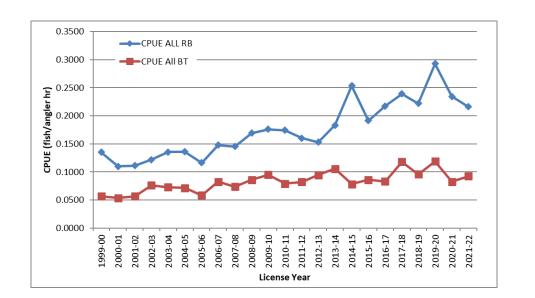


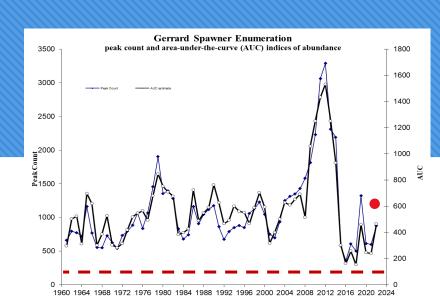
#### **Predator Populations**

• Predator spawner abundance declined, but remain well above conservation triggers (50 Kaslo River BT and 50-100 Gerrards)

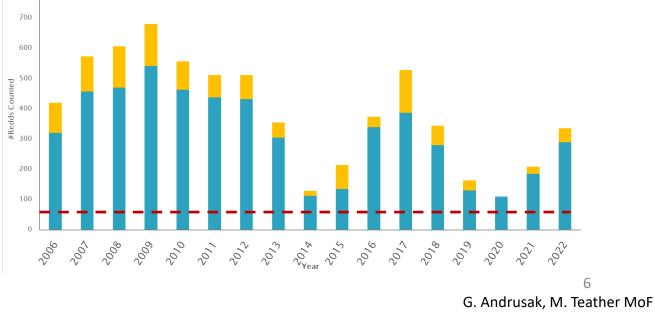
800

• In-lake abundance (catch rates) has increased







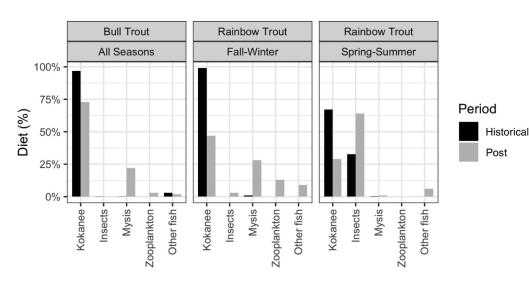


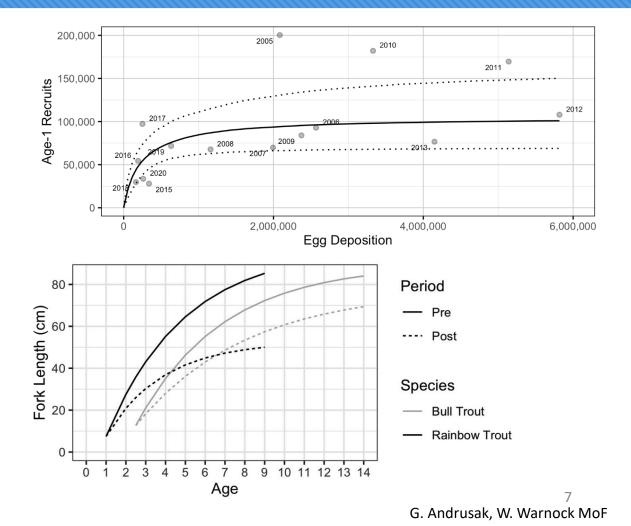
Keen Kaslo

### **Predator Populations**



- How do predators remain abundant if their prey collapses and their spawner abundance declines?
  - Switch diets
  - Grow slower
  - Spawning is sufficient to produce many juveniles (high stock productivity)
  - Juvenile survival in the lake increases

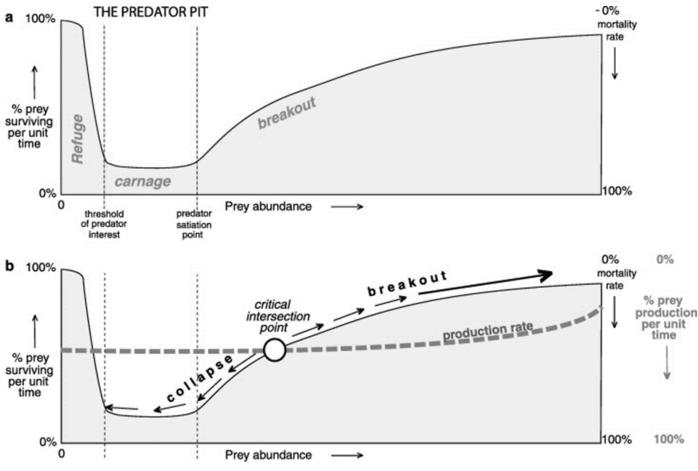




#### How do we recover kokanee?



- The predator pit is overcome at a threshold of predator abundance relative to their prey
- To re-balance predator prey ratios, you can increase kokanee supply, growth and survival, and reduce predator abundance or survival



The "predator pit" - From Bakun and Weeks 2006



## **Timeline of Kootenay Lake Recovery Actions**

	<ul> <li>Eggs and fry stocked annually; &gt;25M in total</li> </ul>	Datapate desis we are
Regulation changes	<ul> <li>2015 - Kokanee harvest closed</li> <li>2015, 2018, 2020, - increased RT/BT quotas, more openings (e.g., Duncan)</li> </ul>	moving in the right direction recovery
Predator monitoring	<ul> <li>Extra sampling of rainbow and bull trout for scientific monitoring. &gt;1800 predators removed since 2015</li> </ul>	Must maintain and     Must maintain and     more actions to re-
	Bull Trout reductions• 2018, 2019 fences. >500 fishAngler incentive program• >20,000 fish entered since 2020Gerrard 	balance predator-prev ratio or risk falling deeper into predator pit 2023 actions will include what we know works, and additional actions




## **Kootenay Lake Angler Incentive Program**

- A partnership between: MoF, West Arm Outdoors Club, BCWF, FFSBC and HCTF
- Launched in 2020, running annually since, >20,000 removed
- Year 1 of the program was very successful
  - Doubled fishing mortality from 2017-2019 baseline
- Year 2 of the program less successful?
  - Less than half the entries relative to Year 1, why?
- Year 3 of the program (ongoing until end of May 2023)
  - Somewhere in between the two programs (~75% more entries compared to Year 2, but 30% less than Year 1), why?
- Variable effect annually, but generally performing well
- Thank you for all of your help!

## Gerrard Reduction Spring 2022

- Predator Management– Recruitment Actions:
  - Tanglenetting at north end of Kootenay Lake
    - Work conducted by KNC/ONA community members and Nation staff
    - Nightly sampling March 18<sup>th</sup>- April 22<sup>nd</sup> 2022
    - 136 fish captured (62F/72M)
  - Angling in the Lardeau River
    - 4 angling days, 38 rod hours
    - 9 fish captured (4F/5M)
  - Tanglenetting at Gerrard
    - 2 sampling days, 6 sets
    - 22 fish captured (3F/19M), only 1 green female
- What we know now: actions are working, but will not result in kokanee recovery until a threshold is reached.



### Next Steps: Continued and Additional Actions Required



- Expert Advice- Monitoring suggests now is the time to take additional and coordinated actions to maximize potential for kokanee recovery
- Alignment on support for these actions at the Regional and Provincial level as well as stakeholders (BCWF, local clubs)
- Ongoing work to collaborate on action delivery with First Nations and expect support and collaboration on delivery of these enhanced measures again in the coming year

### Next Steps: Proposed 2023-2024 Program

Proposed 2023-2024 program – nearly \$1 million over 14 months

Gerrard spawner recruitment reductions (March/April 2023 and 2024):


- Netting at the north end of Kootenay Lake prior to river entrance (~40 days)
- Netting in the Duncan River; focus near the Duncan River tailrace (~33 days)
- Wingfences in Lardeau River (~17 days)
- Angling in Lardeau and Duncan Rivers (shore/raft/jetboat ~45 days, 20+ crew during peak times)

In-lake reductions:

- Continued Kootenay Lake Angler Incentive Program
- Lake netting open water and stream mouth focus
- Proposed regulation changes: RB daily quota 5->10, RB >50cm annual quota 10->20

#### Other:

- Kaslo BT pre-spawn fence
- Targeted BT angling in tributaries to reduce spawners
- Kokanee egg stocking (when triggered)
- Continued enhanced monitoring program



# How can you help?

- Success of incentive program attributed to angler participation—thank you!
- Continue to harvest all rainbow trout and bull trout that you catch
- Data suggests 30% of anglers are releasing fish why?
- Lots of room for improvements... What are the barriers to participation in the KLAIP?





# Thank you





If you're looking for more information, and would like to see updates: google "Kootenay Fisheries" to see our Regional Fisheries website