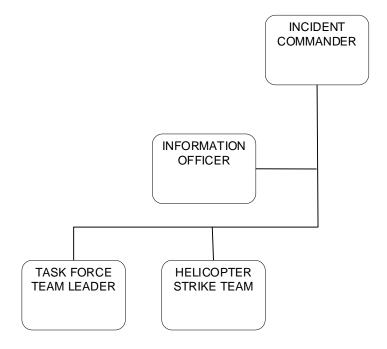
MOTI HIGHWAY AVALANCHE INCIDENT RESPONSE PLAN

INCIDENT COMMANDER

PRELIMINARY HIGHWAY AVALANCHE INCIDENT PARTICULARS

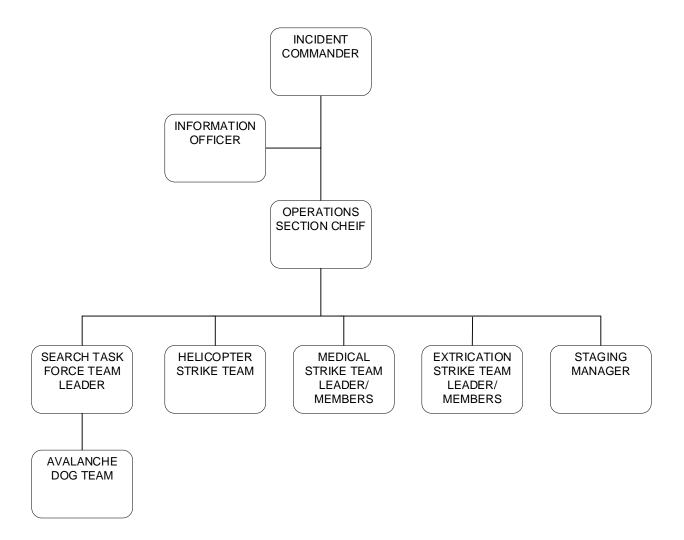
Date and Time of Incident:
Date and Time of Report:
Location of Avalanche area: (Avalanche Path Number and/or Name)
First Reported by (Hold Witness/ Contact Info):
Number of Vehicles in Incident:
Number of Persons in Incident:
Estimated Avalanche Size (width and depth of deposit):
Weather Conditions and Trends:

HIGHWAY AVALANCHE INCIDENT RESPONSE TYPE 5



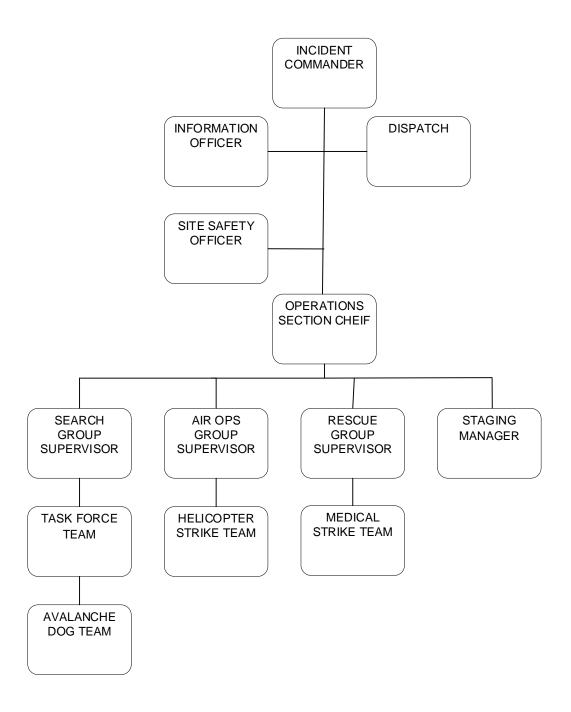
Close highway and ensure a highw	ay sweep is undertaken	
Name		Time
		I
Notify RTMC with updated risk asses	sment (Hazard Form) and I	DriveBC notifications
Appoint a Task Force Team Leader		
Name		Time
Contact a Helicopter company		
Name		Time
Appoint and update Information Of Name	icer	Time
Osufium Issation of Ctanium Anna		
Confirm location of Staging Area Staging Location:		
Geographical Location:		
	urces required co	ontinue on to
<u>T</u>	<u>PE 4</u> response	
If incident resolved initiate Demobiliz	ation Plan and Return to	
Name		Time

HIGHWAY AVALANCHE INCIDENT RESPONSE TYPE 4



Appoint an Operation Section Chief				
Name	Time			
Appoint a Staging Manager				
Name	Time			
Appoint a Medical Strike Team Leader	T =-			
Name	Time			
Contact Avalanche Dog Team				
Name	Time			
Appoint an Extrication Strike Team Leader				
Name	Time			
If additional resources required, continue on to				
<u>TYPE 3</u> response				
If incident resolved initiate Demobilization Plan and return to service				
Name	Time			

HIGHWAY AVALANCHE INCIDENT RESPONSE TYPE 3



Activate Communication Plan

M.O.T.I.	Channel	Display	Tx. Freq.	Rx. Freq.	Tone
Air	Channel	Display	Tx. Freq.	Rx. Freq.	Tone
Rescue	Channel	Display	Tx. Freq.	Rx. Freq.	Tone

Name / Company	Time Contacted
Appoint a Rescue Group Supervisor	
Name / Company	Time Contacted
Appoint an Air Ops Group Supervisor	
Name / Company	Time Contacted

RADIO MAP

NOTES

MOTI HIGHWAY AVALANCHE INCIDENT RESPONSE PLAN

TASK FORCE TEAM LEADER

TASK FORCE TEAM LEADER AVALANCHE INCIDENT ACTION PLAN

You are the Task Force Team Leader (TFTL)

Ensure clear communication with Incident Commander (IC)

- Designate Safe Staging area with IC
- Provide onsite weather conditions to IC
- Provide avalanche observations to IC
- Fill out and provide Incident Particulars information to IC

If Incident Response is upgraded to a <u>TYPE 4</u> you will report to the Operations Section Chief (OPS CHIEF) once they arrive onsite

☐ Obtain approval from IC to proceed with response	Time:
☐ Interview and hold witness/ contact information	
☐ Direct rescue personnel and equipment to Staging Area	
☐ Record names of rescue personnel arriving and departing site	
☐ Post a guard when needed	Time:
☐ Direct initial search for visual clues and transceiver search	Time:
☐ When transceiver search is complete, ensure all rescuers return transc	ceivers to SEND
☐ Wand site according to plan (see Wanding Plan)	
☐ Probe likely burial areas	
☐ Utilize heavy equipment	
$\hfill\square$ Sketch a diagram of avalanche area and all pertinent details (and/or pl	hoto)
$\hfill\square$ Ensure all personnel are accounted for once the search operation is considered to the search operation of the search operation is considered to the search operation of the search operation of the search operation is considered to the search operation of the search operation operation of the search operation oper	omplete
□ Follow Domobilization Plan under the direction of the IC	

TASK FORCE TEAM LEADER INCIDENT PARTICULARS

Date of Incident		Time of Incident
Date of report		Time of report
Avalanche path nan	ne/ number	
First reported by		
Number of Vehicles	sinvolved	Number of people involved
Vehicle #	Occupants	

RESOURCE TEAM PERSONNEL LOG

Rescuer Name	Affiliation	Time In	Time out
L		l	

MAP SKETCH

WANDING PLAN

INDICATES	Colour	Position
Safe Access/ Egress		Orange. Indicates a route for subsequent teams to follow to access an avalanche site or as evacuation/escape route.
Perimeter		Yellow. Indicates the perimeter of the avalanche path and debris. Needed where continued snowfall may obscure path and debris.
Areas Probed		Red. Indicates areas spot-probed and the boundaries of an area covered by a probe line.
Finds By Rescuers (objects, tracks & Dog Indication)		Blue. Indicates articles or tracks inside or at the edge of the perimeter and indications made by avalanche rescue dog teams.
PLS		Two crossed wands, any colour. Indicates last seen point.
Body or Live Find		Three crossed wands, any colour. Indicates where the subject was actually found.

MOTI HIGHWAY AVALANCHE INCIDENT RESPONSE PLAN

OPERATIONS SECTION CHIEF

OPERATIONS SECTION CHIEF AVALANCHE INCIDENT ACTION PLAN

TYPE 4

You are the Operations Section Chief (OPS Chief)

•	Contact the Incident Commander (IC) once on-site	Time:
•	Assume onsite Command from Task Force Team Leader	(TFTL)

Your role is to oversee the following areas of responsibility under the direction of the IC

Site Safety

- Monitor changes in weather and report immediately to the IC
- Document all rescue personnel entering or exiting the incident site
- Hazard management (all site hazards)

Site Organization

- Ensure there is a safe landing zone at the staging area for a helicopter
- Ensure the site remains clean and free of contamination for the Avalanche Dog Team
- Direct Strike Team Leaders as they arrive onsite
- Continue wanding site according to Wanding Plan

Avalanche Search

•	Direct Task Force and Strike Teams as required (refer to Checklist)						
•	Update particulars as required						
	☐ Visual Sweep search	☐ Transceiver search	☐ Dog search				
	□ Recco	☐ Probe	☐ Metal detector				
_	D						

Avalanche Rescue

- Deploy Excavation and Medical Strike Team as required.
- When the search operation has been completed, ensure all personnel are accounted for and initiate Demobilization Plan

OPERATIONS SECTION CHIEF AVALANCHE INCIDENT ACTION PLAN

TYPE 3

- Assign Site Safety Officer
- Direct the following supervisors as they are appointed by the IC:
 - o SEARCH GROUP SUPERVISOR
 - o RESCUE GROUP SUPERVISOR
 - o AIR OPS GROUP SUPERVISOR

When the search operation has been completed initiate Demobilization Plan under the direction of the IC.

RESOURCE TEAM PERSONNEL LOG

Rescuer Name	Affiliation	Time In	Time out
-			

MAP SKETCH

INCIDENT COMMANDER DEMOBILIZATION PLAN

	☐ Stand down all agencies				
	☐ Account for all personnel				
	☐ Provide personnel list to IC				
	☐ Sweep incident scene				
Inventory and replenish all rescue equipment					
	☐ Task Force packs	☐ Strike Team packs	\square Shovels and solid probes		
	Notes:				
	☐ Provide information for report and investigation				
	□ Operational Debrief				
	□ Critical Incident Stress Debrief				