Communications 12 Report from Markers January 2018



The information in this report provides an overview of results from the **January 2018 Communications 12** Provincial Exam. The information is based on the **2626** students who wrote the January Provincial Exam.

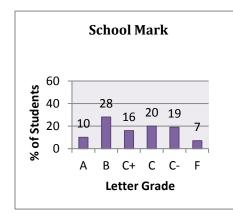
Provincial Averages

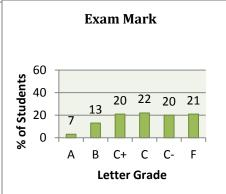
School Mark - 67%

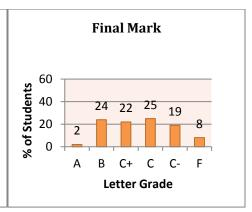
Exam Mark - 61%

Final Mark* - 65%

^{*}Final marks are produced in each instance in which a student has both a valid school percentage and an exam percentage for any session in the selected period. 60% of the final mark is based on the school mark and 40% is based on the exam mark. School marks and final marks for those students who were re-writing are excluded.







Differences often exist between school and exam marks. School assessment measures curricular performance over time, whereas exams evaluate those curricular areas best measured in a final testing situation. Some students perform better on exams, others in the classroom. Thus, some differences between school and exam marks may be expected.

Written Response Section

Curriculum Organizer	Maximum Possible Score	Mean Score	Mean Percentage
Informational Text	12.0	6.57	55%
Visual Design	12.0	5.88	49%
Business Letter	9.0	3.77	42%
Composition	24.0	12.58	52%

Comments from the Markers

Below are topic areas and skills in which students seemed to be well prepared (strengths) and those in which students needed improvement (weaknesses) according to the examination markers.

Curriculum Organizer	Areas of Strength	Areas of Weakness
Informational Text	 Topic sentences were strong and focused on the task. Strong integration of quotations and paraphrased examples to support ideas. Proper structured paragraphs. Question and text was accessible to the majority of students. 	 Continued issues with the use of Standard English. Weaker papers offered a summation of the text or a personal response.
Visual Design	 Generally the designs were appropriate and met the purpose of the task. Stronger papers displayed effective layout, visuals, appropriate titles and sub-headings. Stronger papers referenced the sub-topics in the scenario. 	 Weaker responses did not include visuals, missed key information (5 W's) or were very "text heavy".
Business Letter	 The letter was straightforward; very few misreads of the task. Stronger papers offered responses in a clear format, more than one paragraph, included key details, a specific course of action and appropriate tone. 	 Weaker letters were poorly formatted, short and failed to provide a closing with contact information and a request for action. Many students relied on colloquial phrasing and conventions of language were weak.
Composition	 Upper level papers attempted to use descriptive vocabulary and attempt narrative compositions. Upper level papers were thoughtful and had well developed paragraphs with smooth transitions. 	 Weaker papers were deficient in conventions and offered simplistic and formulaic responses. Weaker papers failed to adhere to the conventions of writing an essay – multiparagraph, appropriate length, correct use of Standard English.

The markers felt that the overall difficulty level of the exam was appropriate. The examination adequately represented the Examination Specifications in terms of topic weightings and cognitive levels.